



# Lecture 06 Assignment: CSS Layout

**SWE3048 Web Programming Lab Practice**  
**20191023**





Please refer the Images attached with this PDF file.

1. Lec6 HTML Code Only Web Page
2. Lec6 HTML + CSS Code Web Page

# Assignment

## HTML (1)

Showcase      Heading  
Paragraph  
Link

Box a & Box b      Heading  
Paragraph  
Link

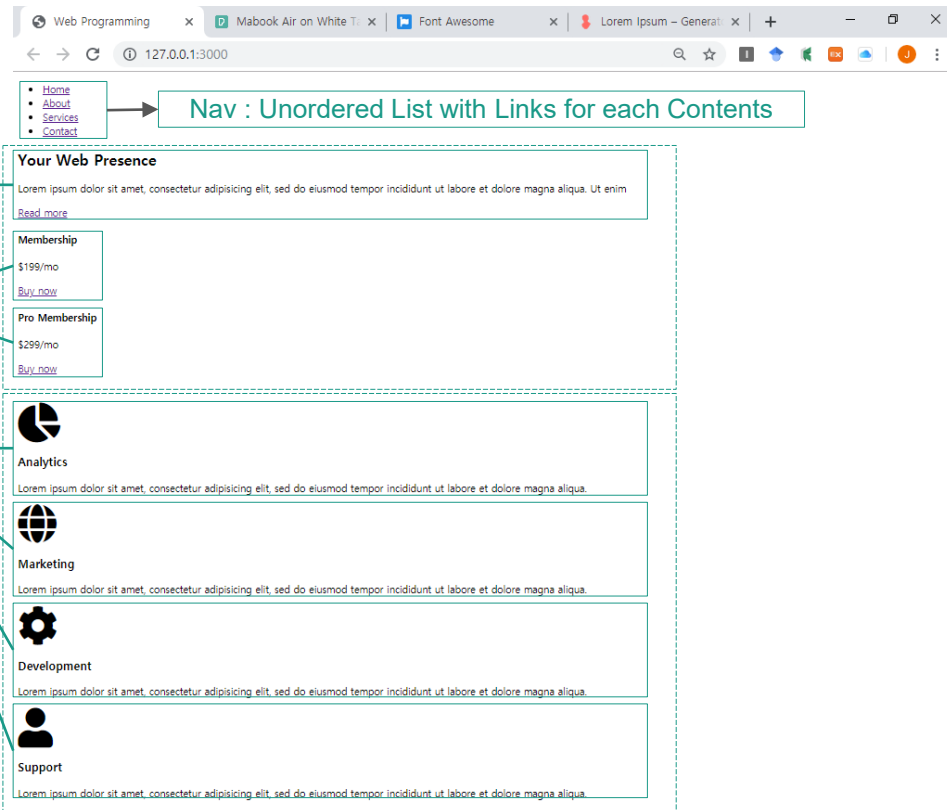
Box      Icon  
Heading  
Paragraph

### chart-pie

Solid Style (fas) • 200 • `<class="fas fa-chart-pie"></i>` •   
Finance • Updated: Version 5.3.0

#### For Use of Icons in the Boxes

1. Insert the code below in the `<head> ... </head>`  
`<script src="https://kit.fontawesome.com/c85d62c8b6.js"></script>`
2. Go to the website <https://fontawesome.com/icons?d=gallery>
3. Search "Chart" and click the icon. And copy the HTML code
4. Insert "fa-4x" for making the icon bigger.  
ex) `<i class="fas fa-chart-pie fa-4x"></i>`



# Assignment

## HTML (2)

DIV

Heading  
Paragraph  
Link

Image is from

<https://www.pexels.com/search/business/>  
Download it in Medium size

DIV

Heading  
Paragraph  
Link



Your business on the Web

Lorem ipsum dolor sit amet, consectetur adipiscing elit, sed do eiusmod tempor incididunt ut labore et dolore magna aliqua.

[Learn more](#)

### Portfolio Section

For Use of Random Image from the <https://unsplash.com/>  
Use this code for image inserting.

```
  
  
  

```



Footer

&copy; is for symbol ©

Web Programming © Fall 2019



# Assignment

## CSS

1. All the Buttons and Boxes Should Have **Shadows**.
2. Use **Grid** and **Flex**.
3. All the colors used can be chosen in free.
4. You can freely adjust the gaps between grids and paddings to look it good.

# Assignment

## CSS (1)

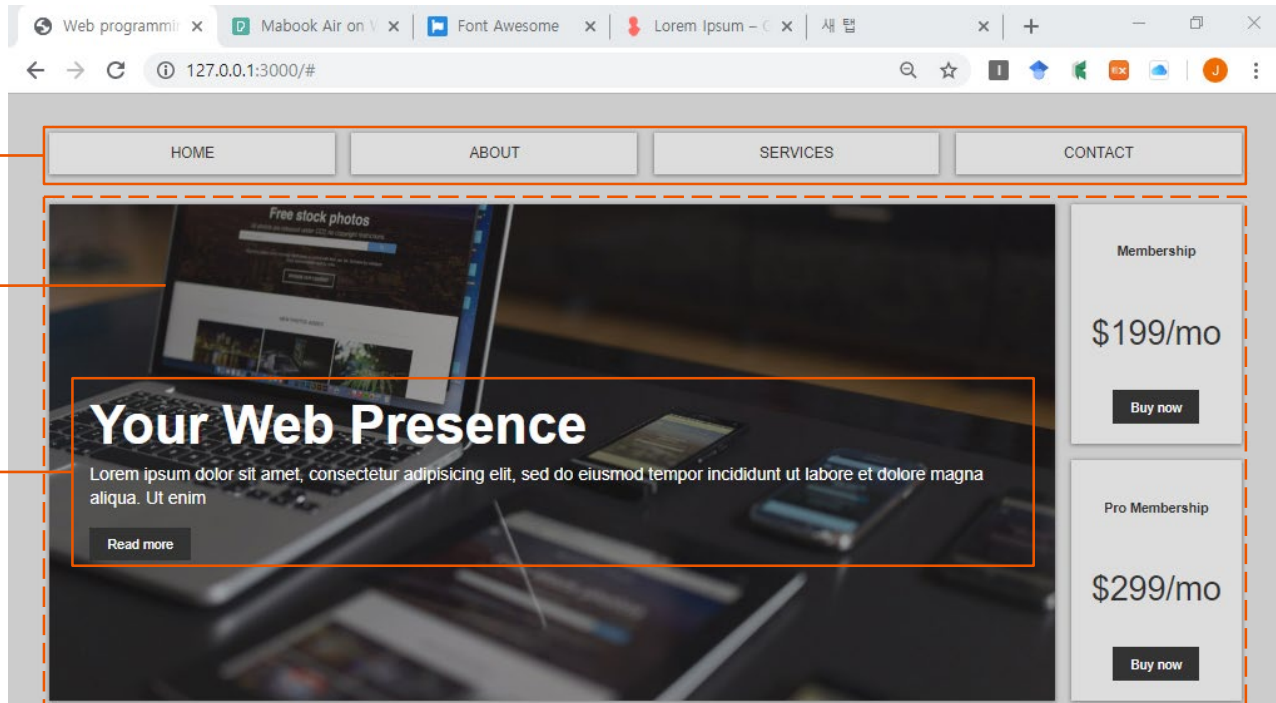
Use **grid** for layout.

Background Image  
inserted on the CSS code.  
Use this URL for Image  
inserting.

<https://image.ibb.co/kYJK8x/showcase.jpg>

Use **flex** for layout to look  
it Vertical.


Use **grid** for layout.



# Assignment


## CSS (2)

Use **grid** for layout.




### Analytics

Lorem ipsum dolor sit amet, consectetur adipiscing elit, sed do eiusmod tempor incididunt ut labore et dolore magna aliqua.




### Marketing

Lorem ipsum dolor sit amet, consectetur adipiscing elit, sed do eiusmod tempor incididunt ut labore et dolore magna aliqua.



### Development


Lorem ipsum dolor sit amet, consectetur adipiscing elit, sed do eiusmod tempor incididunt ut labore et dolore magna aliqua.



### Support

Lorem ipsum dolor sit amet, consectetur adipiscing elit, sed do eiusmod tempor incididunt ut labore et dolore magna aliqua.

Use **grid** for layout.



### Your business on the Web

Lorem ipsum dolor sit amet, consectetur adipiscing elit, sed do eiusmod tempor incididunt ut labore et dolore magna aliqua.


[Learn more](#)

Use **grid** for layout.

# Assignment

## CSS (3)

Use **grid** and **auto fit** for layout.



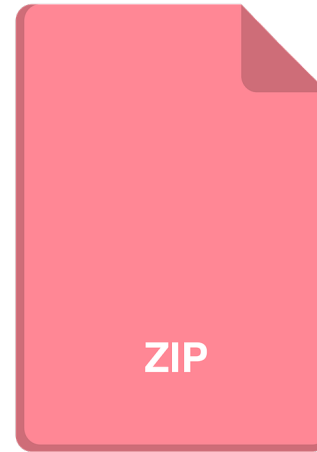


# Submission: iCampus

Answers will be uploaded on iCampus, 2019.11.1 Friday

Submit the file in  
2019.10.31. 11:59:59

1. HTML  
Name Format : 2019000000.html
2. CSS  
Name Format : 2019000000.CSS
3. Image(s) used in this Assignment



2019000000



# Thank You.

See You Next Week

