

# BANK LOAN REPORT | DASHBOARD



- Dashboard
- Overview
- Details

State

All

Grade

All

Purpose

All

Total Loan Application

38.6K

MTD 4.3K MoM 6.9%

Total Funded Amount

\$435.8M

MTD \$54.0M MoM 13.0%

Total Amount Received

\$473.1M

MTD \$58.1M MoM 15.8%

Avg interest Rate

12.0%

MTD 12.0% MoM 3.5%

Avg DTI

13.3%

MTD 13.3% MoM 2.7%

GOOD LOAN ISSUED

86.2%

Good loan Application  
33.2K

Good Loan Funded Amount  
\$370.2M

Good Loan Received Amount  
\$435.8M

BAD LOAN ISSUED

13.8%

Bad loan Application  
5.3K

Bad Loan Funded Amount  
\$65.5M

Bad Loan Received Amount  
\$37.3M

LOAN ISSUED							
Loan Status	Total Loan Application	Total Amount Recevied	Total Funded Amount	MTD Funded Amount	MTD Total Amount Recieved	Avg Interest rate	Avg DTI
Current	1098	\$2,41,99,914	\$1,88,66,500	\$39,46,625	\$49,34,318	15.10%	14.72%
Charged Off	5333	\$3,72,84,763	\$6,55,32,225	\$87,32,775	\$53,24,211	13.88%	14.00%
Fully Paid	32145	\$41,15,86,256	\$35,13,58,350	\$4,13,02,025	\$4,78,15,851	11.64%	13.17%
Grand Total	38576	\$47,30,70,933	\$43,57,57,075	\$5,39,81,425	\$5,80,74,380	12.05%	13.33%

# BANK LOAN REPORT | OVERVIEW



Dashboard

Overview

Details

## Select Measure

Total Amount Rece... ▾

## State

CO ▾

## Grade

All ▾

## Good vs Bad Loan

Good Loan ▾

### Total Loan Application

679

MTD

0.1K

MoM

-22.3%

### Total Funded Amount

\$7.8M

MTD

\$0.9M

MoM

-26.9%

### Total Amount Received

\$9.2M

MTD

\$1.1M

MoM

-21.0%

### Avg interest Rate

11.5%

MTD

11.5%

MoM

8.4%

### Avg DTI

13.6%

MTD

13.6%

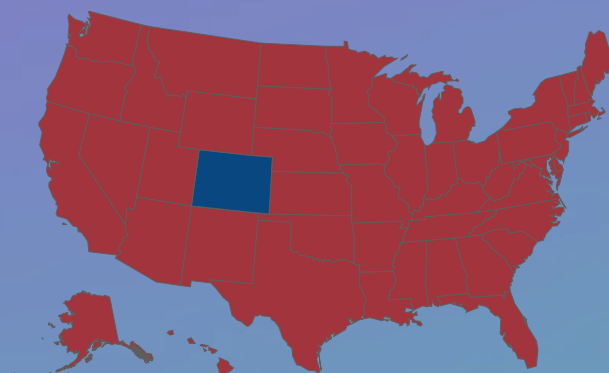
MoM

14.6%

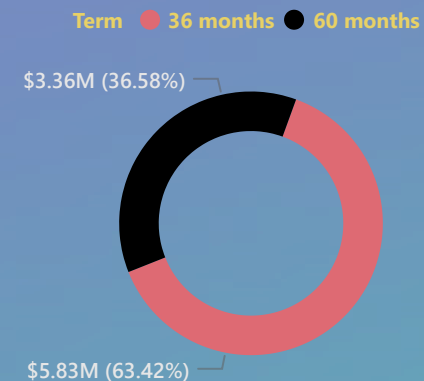
### Total Amount Received by Month




### Total Amount Received by State



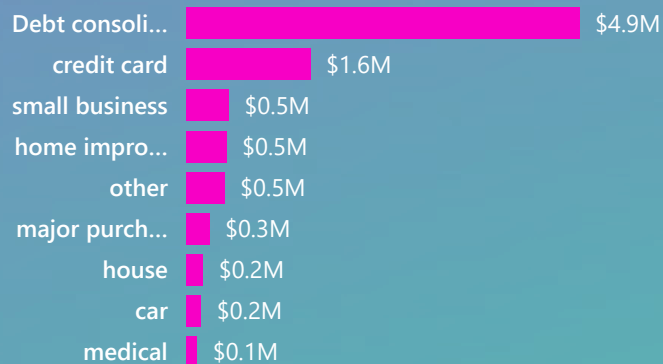
### Total Amount Received by Term



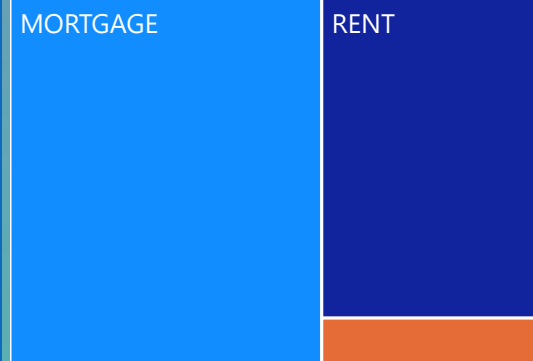
### Total Amount Received by Employee Length



### Total Amount Received by Purpose



### Total Amount Received by Home Ownership



# BANK LOAN REPORT | OVERVIEW



Dashboard

Overview

Details

State

AR

Grade

All

Good vs Bad Loan

All

Total Loan Application

236

MTD

0.0K

MoM

-16.7%

Total Funded Amount

\$2.5M

MTD

\$0.2M

MoM

-37.3%

Total Amount Received

\$2.8M

MTD

\$0.3M

MoM

-25.7%

Avg interest Rate

11.8%

MTD

11.8%

MoM

-1.4%

Avg DTI

15.2%

MTD

15.2%

MoM

-3.4%

id	Purpose	Home Ownership	Grade	Sub Grade	Issue Date	Funded Amount	int Rate	Installment	Amount Received
457893	car	MORTGAGE	A	A3	09 November 2021	\$7,000	0.08	218.54	\$7,867
471360	car	RENT	A	A1	10 January 2021	\$11,500	0.07	355.35	\$12,580
628865	car	MORTGAGE	A	A3	10 December 2021	\$6,000	0.06	183.00	\$6,359
645820	car	MORTGAGE	D	D1	11 January 2021	\$4,900	0.14	167.69	\$6,037
691491	car	MORTGAGE	A	A5	11 March 2021	\$14,400	0.08	448.99	\$15,533
691545	car	MORTGAGE	B	B4	11 March 2021	\$3,000	0.11	64.84	\$3,889
708174	car	MORTGAGE	C	C4	11 March 2021	\$1,675	0.14	38.81	\$1,669
713564	car	RENT	E	E5	11 April 2021	\$18,000	0.18	455.91	\$27,354
788282	car	MORTGAGE	C	C1	11 June 2021	\$14,750	0.13	496.92	\$14,910
854409	car	MORTGAGE	B	B1	11 August 2021	\$14,500	0.10	308.02	\$16,776
886999	car	MORTGAGE	B	B1	11 September 2021	\$4,000	0.10	128.90	\$4,503
888206	car	MORTGAGE	A	A2	11 September 2021	\$5,200	0.07	159.66	\$5,229
890216	car	OWN	B	B5	11 September 2021	\$22,800	0.13	764.83	\$27,534
968798	car	MORTGAGE	B	B2	11 September 2021	\$2,400	0.11	78.18	\$1,278
1007711	car	RENT	D	D5	11 November 2021	\$4,800	0.18	122.55	\$3,308
1008323	car	MORTGAGE	A	A3	11 November 2021	\$6,000	0.08	186.67	\$6,714
360679	credit card	MORTGAGE	B	B1	08 November 2021	\$15,000	0.10	485.42	\$17,475
363852	credit card	MORTGAGE	D	D2	08 December 2021	\$6,000	0.14	204.11	\$7,348
373052	credit card	RENT	A	A5	09 January 2021	\$15,000	0.10	481.42	\$16,993