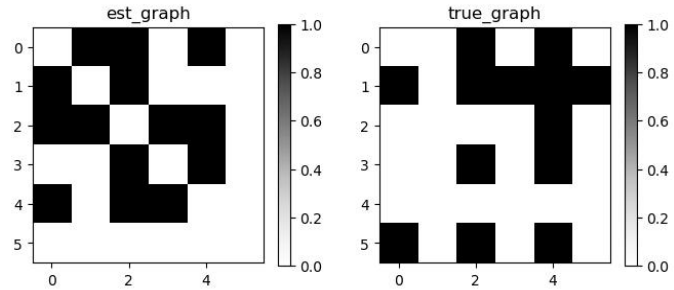
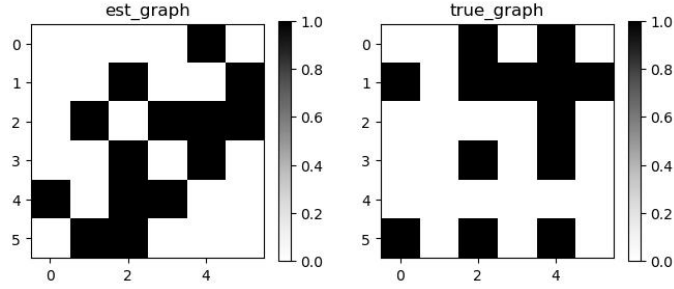
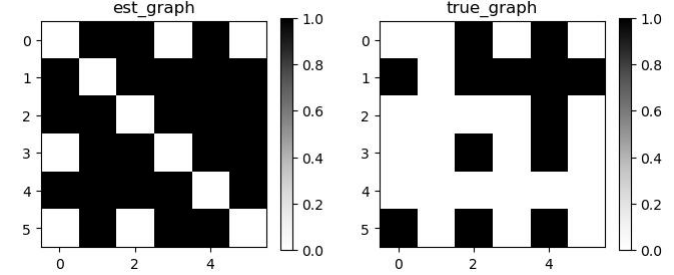
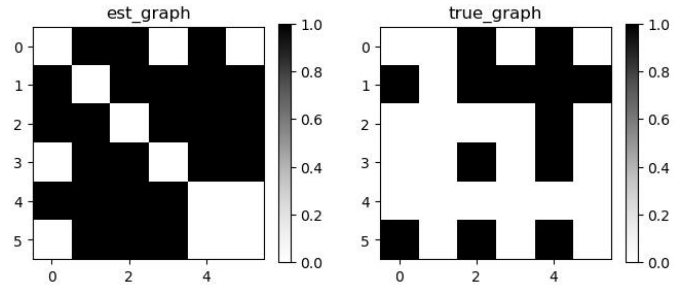


Results of Running NCPOL for Diff Data Sizes

Data Size	Time/ sdp run	Precision	Recall	F1 Score	Graph Comparison
10	0.12	0.5	0.5385	0.5185	 <p>est_graph</p> <p>true_graph</p>
20	1.11	0.5	0.5385	0.5185	 <p>est_graph</p> <p>true_graph</p>
30	6.95	0.44	0.8462	0.5789	 <p>est_graph</p> <p>true_graph</p>
50	95	0.4583	0.8462	0.5946	 <p>est_graph</p> <p>true_graph</p>