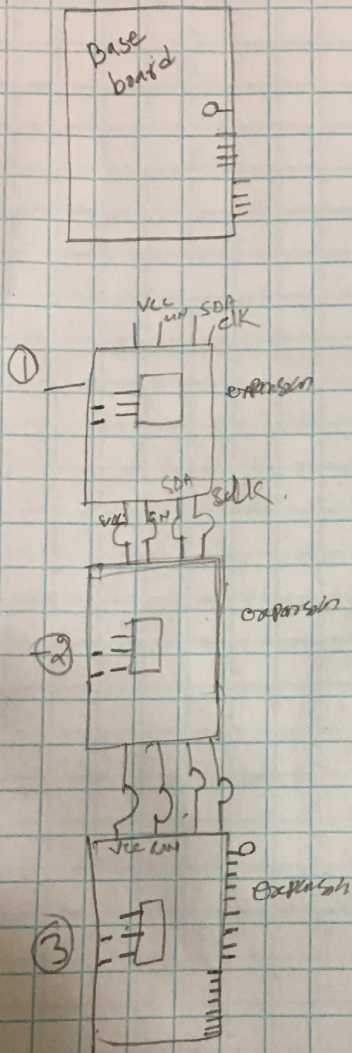


Plate Type-1 → U Line + VCC
 Plate Type-2 → 8 Line

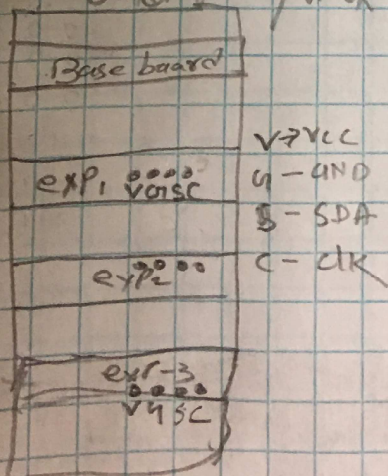


No. of Plate	Number of Switch	Plate Type
1	1 to 4	1x Type-1
1	1 to 8	1x Type-2
2	1 to 16	2x Type-2
3	1 to 32	3x Type-2

Base board → Controller + logic + w/ty
 extension board → I/O 8 Switch + I2C Conn
 Switch board → Relay

Connector Plate → Relay Connector
 + power source connector
 → Type-1 4 Relay connector
 → Type-2 8 Relay connector

Back plane/Rack



Mechanical Spec

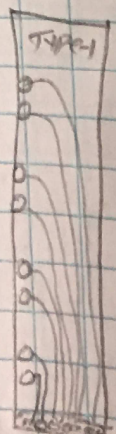
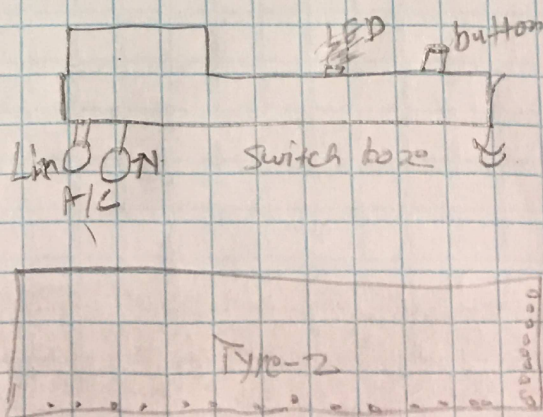


Plate Type-1