

Credit Card Transaction Report

55M

Revenue

45M

Amount

7.84M

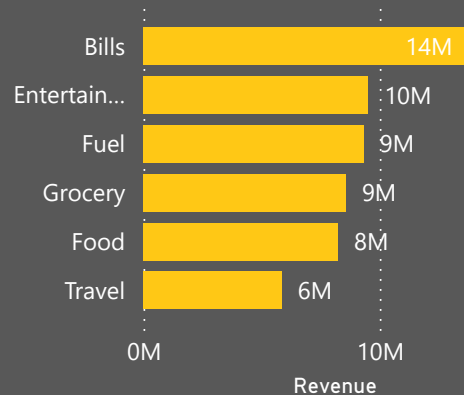
Interest

656K

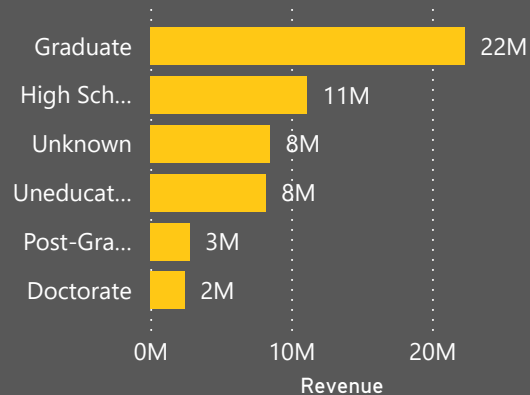
Volume

Category	Revenue	Amount	Interest
Blue	46139398	36957875	64,95,887.74
Silver	5586332	4586746	8,12,081.28
Gold	2454072	2024078	3,73,784.16
Platinum	1135608	953314	1,61,629.05
Total	55315410	44522013	78,43,382.23

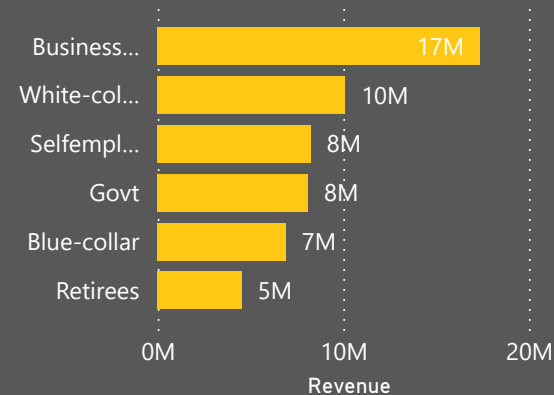
Revenue by Expenditure Type



Revenue by Education Level



Revenue by Customer Job



Select Week Start Date

All

F

M

Q4

Q3

Q2

Q1

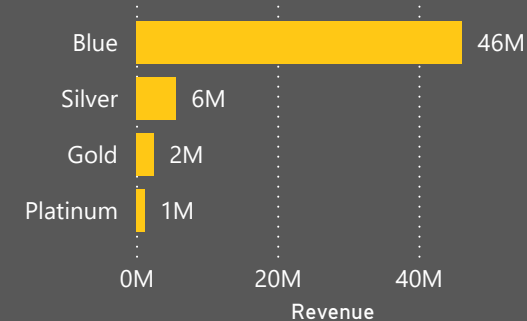
Silver

Blue

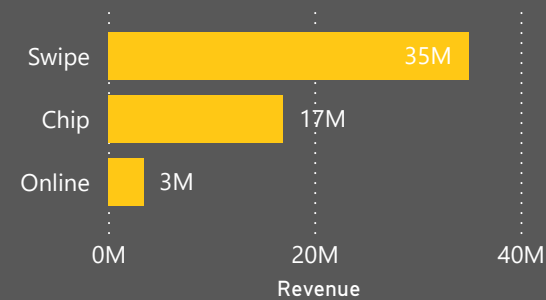
Gold

Platinum

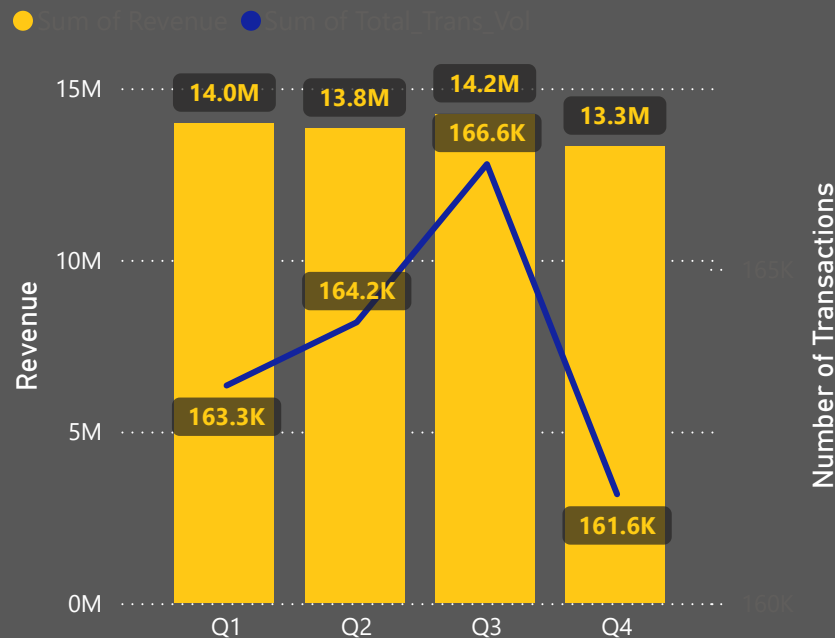
Revenue by Card Category



Revenue by Use Type



Quarterly Revenue by Number of Transactions



Credit Card Customer Report

55M

Revenue

576M

Income

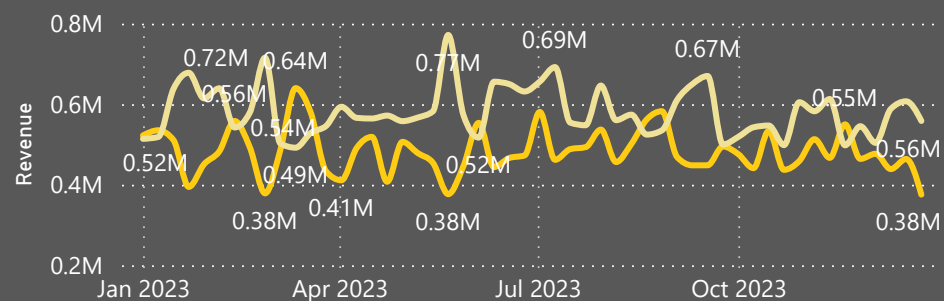
7.84M

Interest

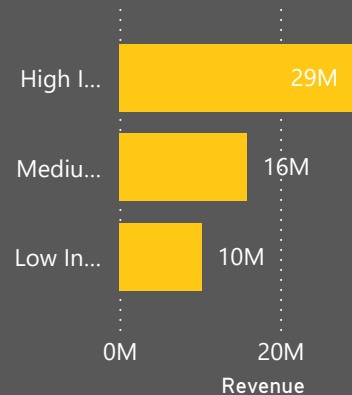
46

Average Age

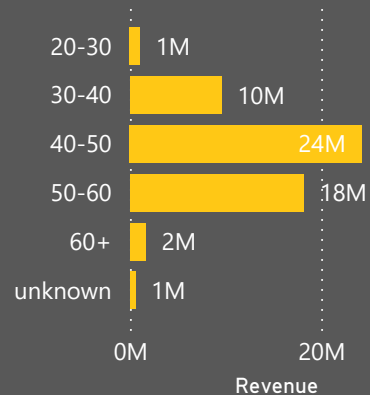
Revenue by Date and Gender



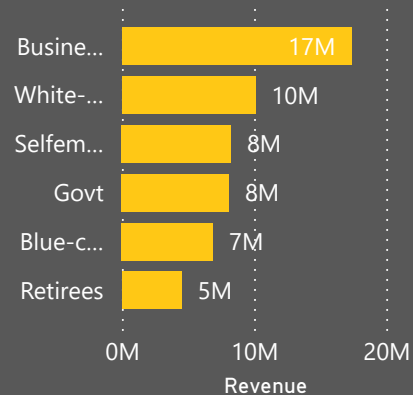
Revenue by Income Group



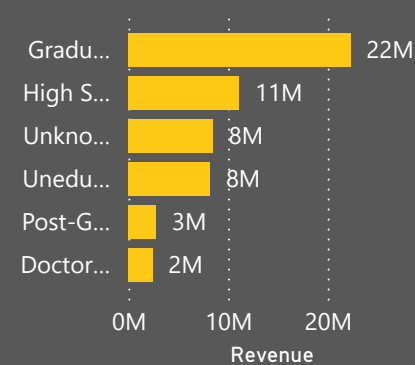
Revenue by Age Group



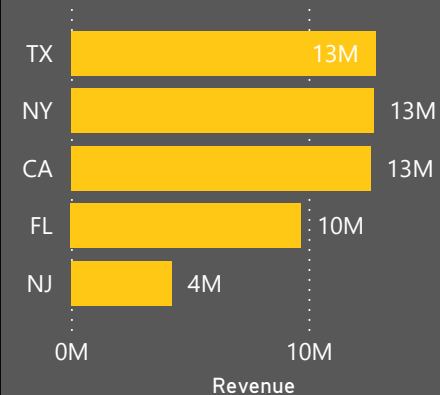
Revenue by Customer Job



Revenue by Customer Education



Revenue by State



Medium Income Gr...

Low Income Group

High Income Group

Customer Job Revenue Income Interest

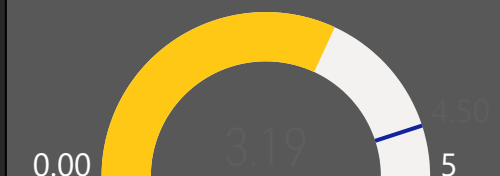
Retirees	4535184	48675030	6,30,359.24
Blue-collar	6904279	72262158	9,52,800.57
Selfemployed	8261758	75313288	11,19,741.81
Govt	8111701	88773989	11,60,016.37
White-collar	10114656	103930055	14,41,073.93
Businessman	17387832	186959919	25,39,390.31

Total 55315410 575914439 78,43,382.23

Customers owning car



Customer Satisfaction



Select Week Start Date

All

F

M

Q4

Q3

Q2

Q1

Revenue by Dependent Count and Gender

