


Human Resources	Research & Development	Sales
-----------------	------------------------	-------

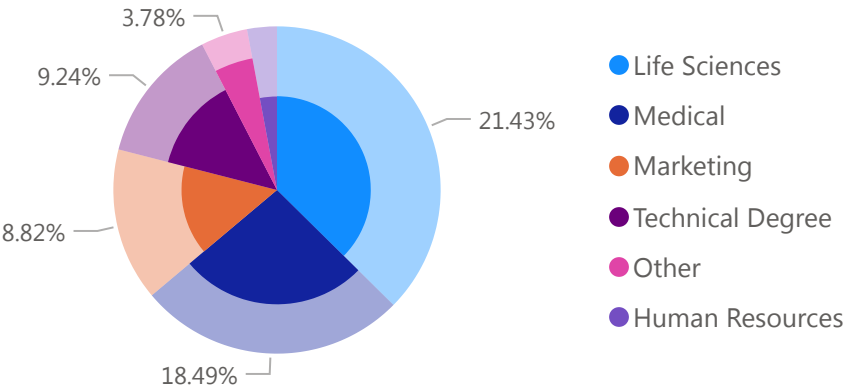
HR Analytics Dashboard

889	151	17%	14.1K	11.0
Employee Count	Attrition	Attrition Rate	Average Monthly Salary	Average Working Years

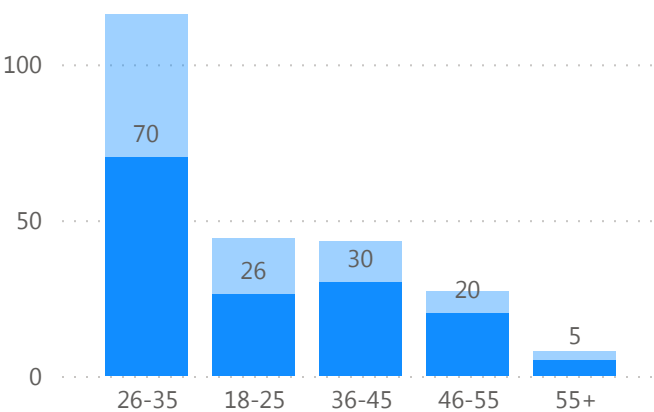


37
Average Age

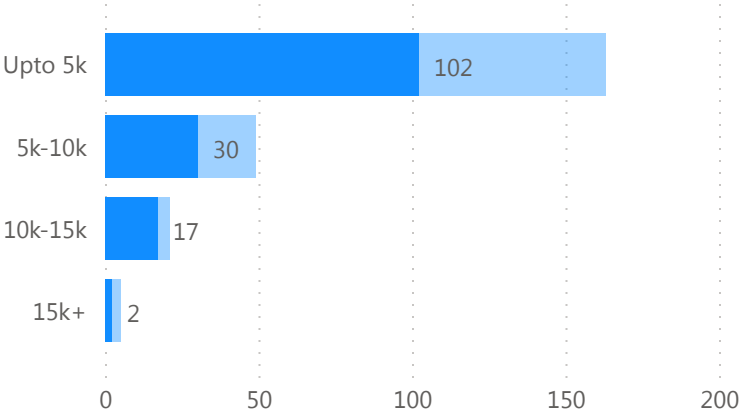
Attrition by Education Field



Attrition by Age Group

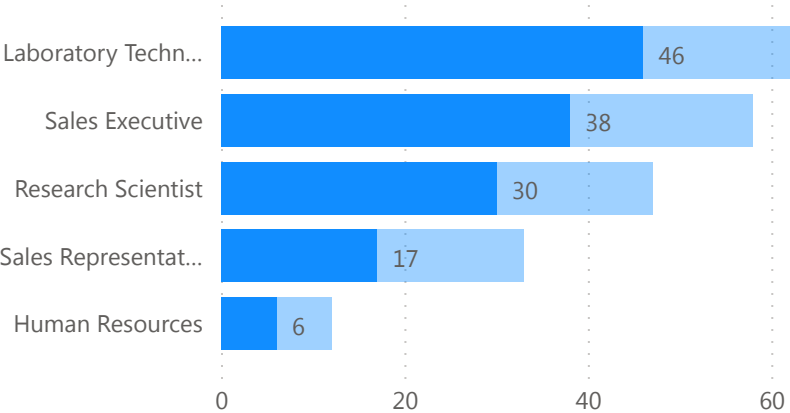


Attrition by Salary Slab



JobRole	1	2	3	4	Total
Healthcare Representative	2	0	1	1	4
Human Resources	4	0	1	1	6
Laboratory Technician	12	6	18	10	46
Manager	1	1	1	0	3
Manufacturing Director	1	1	3	1	6
Research Director	0	1	0	0	1
Research Scientist	9	4	9	8	30
Sales Executive	11	5	11	11	38
Sales Representative	6	4	3	4	17
Total	46	22	47	36	151

Top 5 Attrition by Job Role



Attrition by Years in Company

