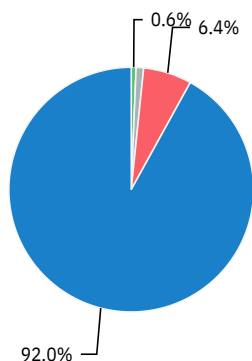


Tab 1

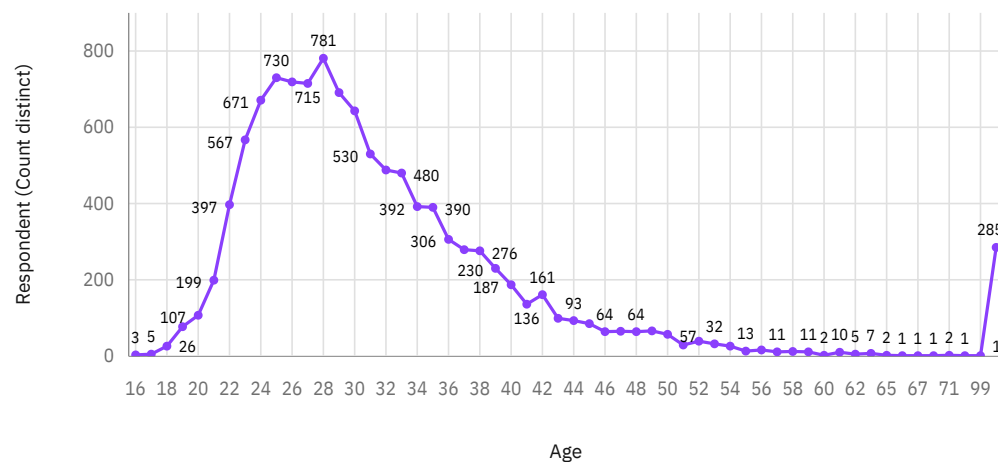
Respondents by Gender

Gender (Group)

● Man
 ● Woman
 ● Group
 ● (no value)



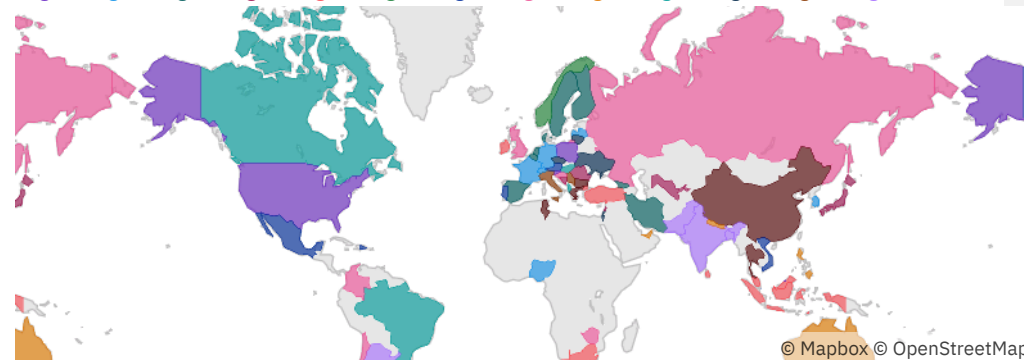
Respondent by Age



Respondent by Country Regions

Respondent

16 17 19 24 49 50 53 57 62 67 68 86 87
 92 109 111 114 117 118 119 140 144 163 174 176 188
 201 211 213 217 219 224 241 246 254 259 268 279 304
 305 310 326 330 332 373 374 383 388 400 401 402 410



Respondents by Gender Stacked with Education Level

EdLevel

● Associate degree
 ● Bachelor's degree (BA, BS, B.Eng....)
 ● I never completed any formal edu...
● Master's degree (MA, MS, M.Eng.,...)
 ● Other doctoral degree (Ph.D, Ed.D...)
 ● Primary/elementary school
● Professional degree (JD, MD, etc.)
 ● Secondary school (e.g. American ...
 ● Some college/university study wit...

