

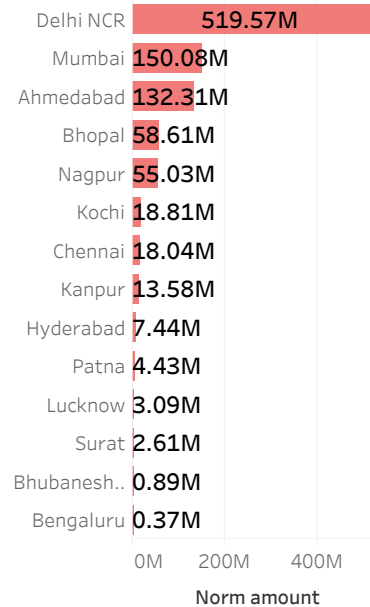
2017 2018 2019 2020

Jan Feb Mar Apr May Jun Jul Aug Sep Oct Nov Dec

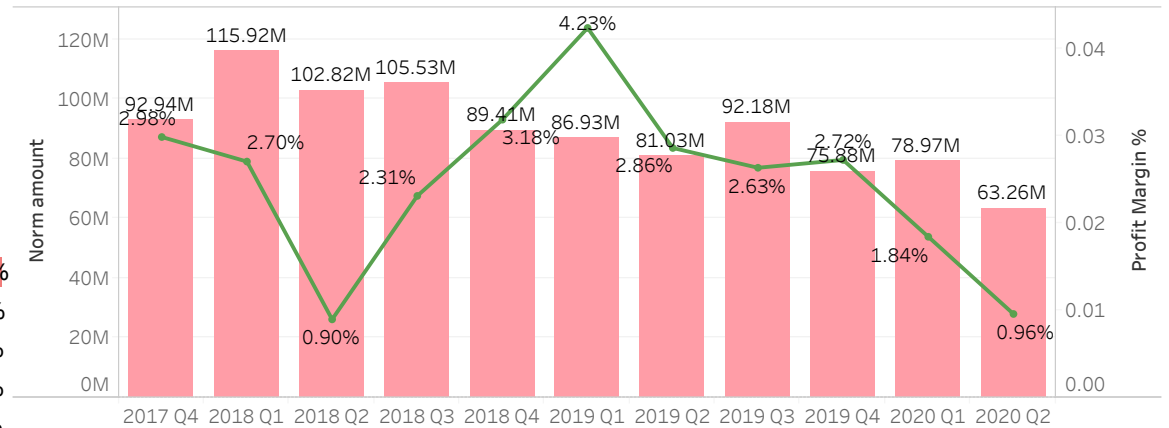
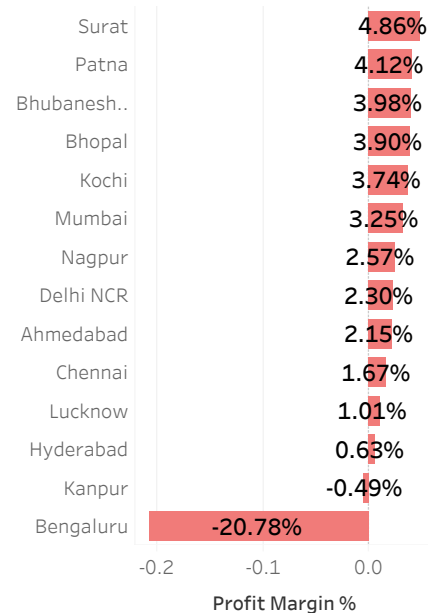
Total Revenue
₹ 984.87M

Profit
24.66M

Revenue by Markets



Profit Margins by Markets



Custmer Name	Norm amount	Profit	Profit Margi
Acclaimed Stores	21,196,727	357,951	1.
All-Out	6,068,432	226,632	2.
Atlas Stores	16,666,713	622,028	1.
Control	31,771,997	931,508	2.
Electricalsara Stores	413,333,588	9,850,564	2.
Electricalsbea Stores	336,367	16,024	0.
Electricalslance Stores	1,868,461	160,141	-2.
Electricalslytical	49,644,189	1,999,478	3.
Electricalsociety	17,489,935	810,658	4.
Electricalsopedia Stores	10,281,203	877,454	3.
Electricalsquipo Stores	1,330,361	137,175	6.
Elite	4,837,239	272,856	4.
Epic Stores	18,750,440	689,510	1.
Excel Stores	49,115,620	1,300,906	1.
Expression	430,368	33,078	3.
Flawless Stores	9,156,412	506,374	3.
Forward Stores	21,026,079	605,101	2.
Info Stores	35,100,033	771,203	0.

