

Product Category	Sum of Profit
Furniture	59,249.45
Office Supplies	89,525.01
Technology	75,303.16
Total	2,24,077.61

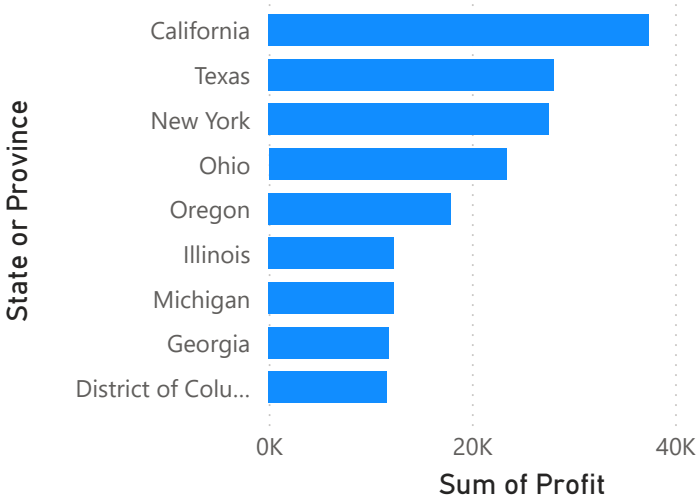
Product Categ... ▼

Furniture

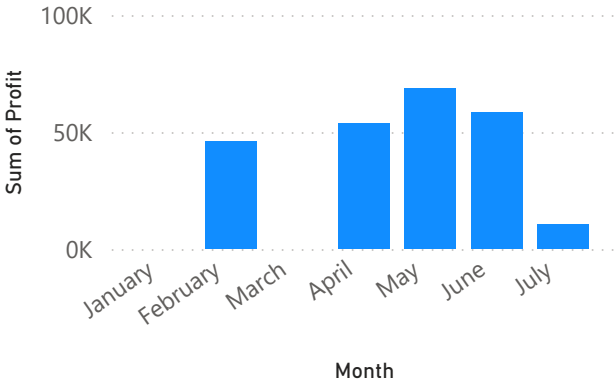
Office Supplies

Technology

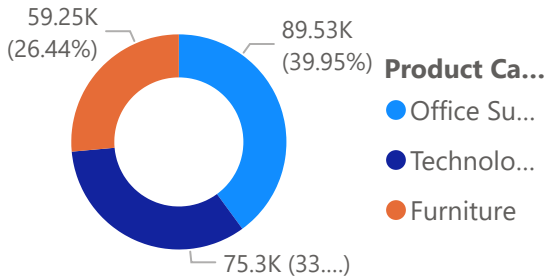
Sum of Profit by State or Province



Sum of Profit by Month



Sum of Profit by Product Category



Product Sub-Category	Sum of Profit
Appliances	12,594.82
Binders and Binder Accessories	59,296.39
Bookcases	-930.44
Chairs & Chairmats	48,695.84
Computer Peripherals	1,698.04
Copiers and Fax	23,990.21
Envelopes	-1,194.41
Labels	7,028.16
Office Furnishings	18,724.12
Office Machines	8,824.39
Paper	7,769.32
Pens & Art Supplies	-257.63
Rubber Bands	-1,544.83
Scissors, Rulers and Trimmers	-1,291.10
Storage & Organization	7,124.29
Tables	-7,240.07
Telephones and Communication	40,790.51
Total	2,24,077.61