

Super Store sales Dashboard

Central

East

South

West

Sum of Sales by Segment



Sales

2M

Orders

22K

Profit

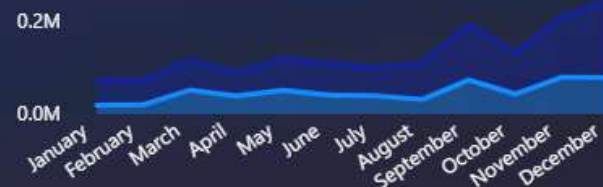
175K

Ship Days

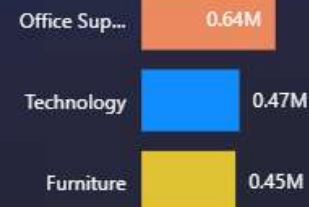
4

Sum of Sales by Month and Year

Year ● 2019 ● 2020



Sum of Sales by Category



Sum of Sales by State



Sum of Sales by Payment Mode




Sum of Profit by Month and Year

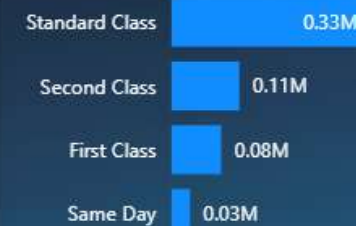
Year ● 2019 ● 2020



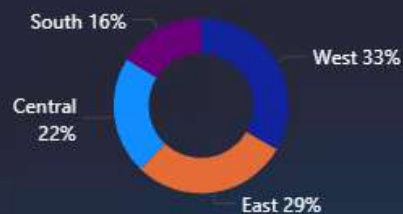
Sum of Sales by Sub-Category



Sum of Sales by Ship Mode



Sum of Sales by Region



Super Store sales Dashboard

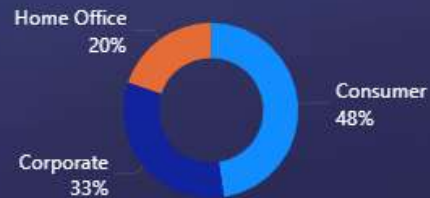
Central

East

South

West

Sum of Sales by Segment



Sales

341K

Orders

5239

Profit

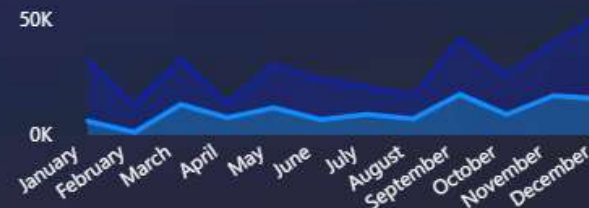
27K

Ship Days

4

Sum of Sales by Month and Year

Year ● 2019 ● 2020



Sum of Sales by Category



Sum of Sales by State

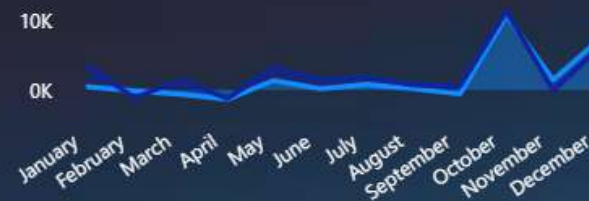


Sum of Sales by Payment Mode




Sum of Profit by Month and Year

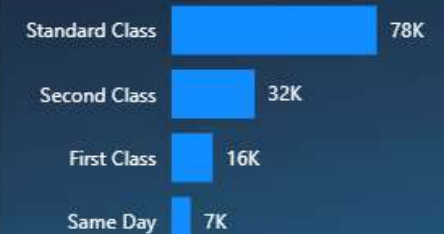
Year ● 2019 ● 2020



Sum of Sales by Sub-Category



Sum of Sales by Ship Mode



Sum of Sales by Region



Super Store sales Dashboard

Central

East

South

West



Sum of Sales by Segment



Sales
450K

Orders
6251

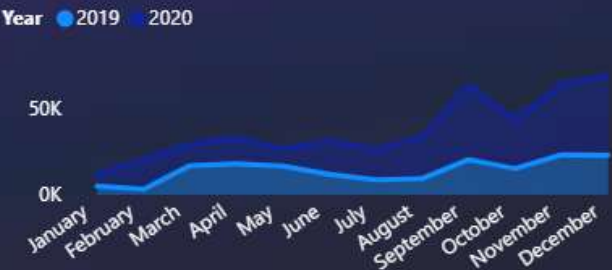
Profit
53K

Ship Days
4

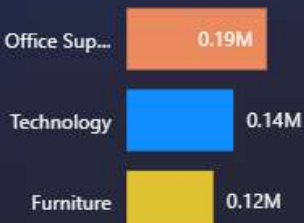
Sum of Sales by Payment Mode



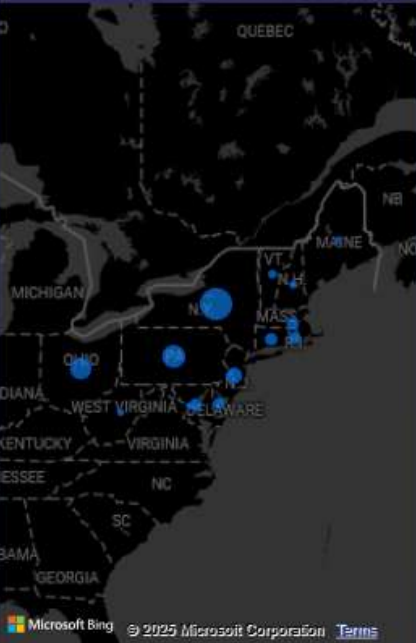
Sum of Sales by Month and Year



Sum of Sales by Category



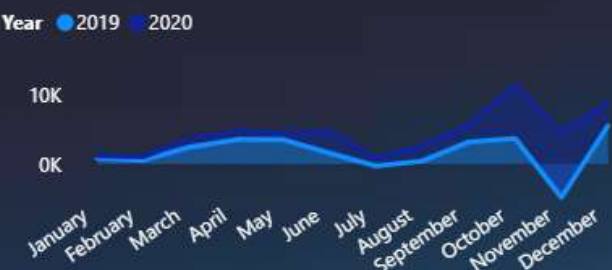
Sum of Sales by State




Sum of Sales by Region




Sum of Profit by Month and Year



Sum of Sales by Sub-Category



Sum of Sales by Ship Mode



Super Store sales Dashboard

Central

East

South

West

Sum of Sales by Segment



Sales

252K

Orders

3529

Profit

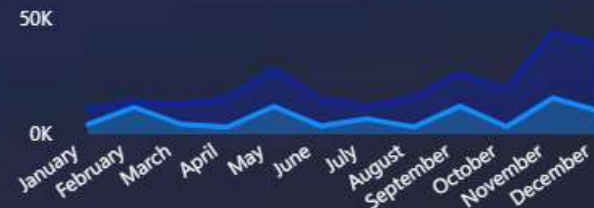
27K

Ship Days

4

Sum of Sales by Month and Year

Year ● 2019 ● 2020



Sum of Sales by Category



Sum of Sales by State



Sum of Sales by Payment Mode

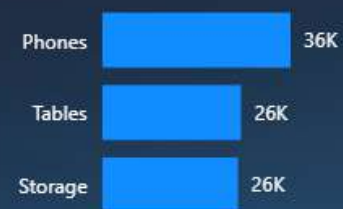


Sum of Profit by Month and Year


Year ● 2019 ● 2020



Sum of Sales by Sub-Category



Sum of Sales by Ship Mode



Sum of Sales by Region



Super Store sales Dashboard

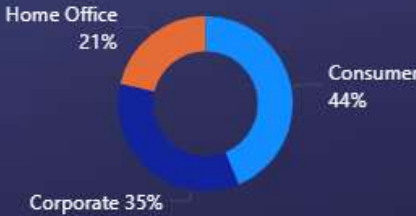
Central

East

South

West

Sum of Sales by Segment



Sales

522K

Orders

7298

Profit

68K

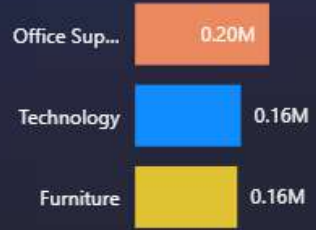
Ship Days

4

Sum of Sales by Month and Year



Sum of Sales by Category



Sum of Sales by State



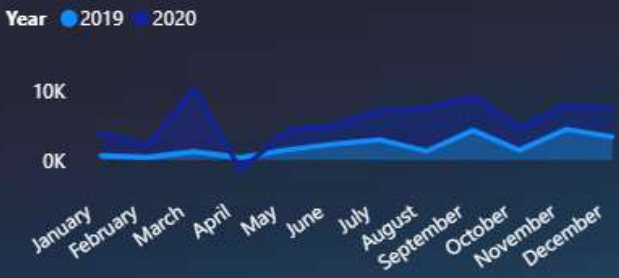
Sum of Sales by Payment Mode




Sum of Sales by Region



Sum of Profit by Month and Year



Sum of Sales by Sub-Category



Sum of Sales by Ship Mode

