

# Atliq Hardware Sales Insight (2017 - 2020)

**984.8M**

Revenue

**2.4M**

Sales Qty

Year

2017

2018

2019

2020

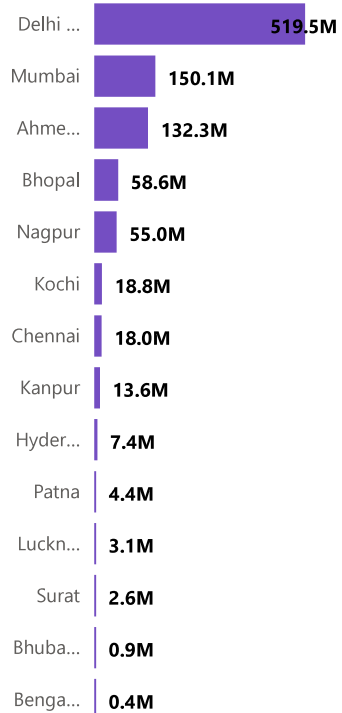
Month

January

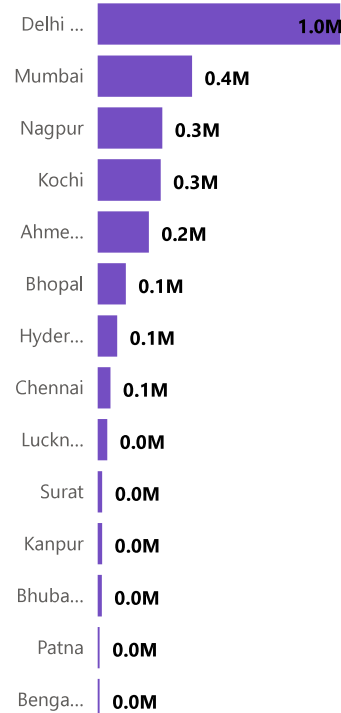
February

March

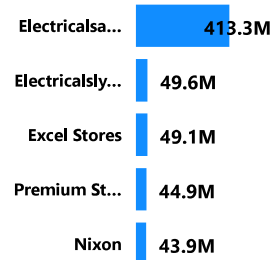
## Revenue by Markets



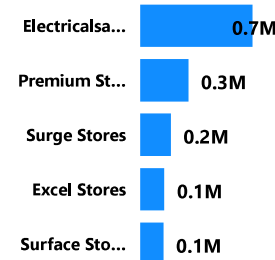
## Sales Qty by Markets



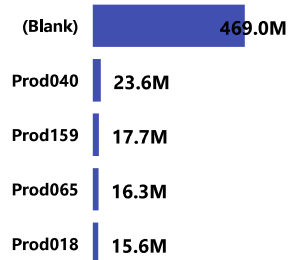
## Top 5 Cust by Revenue



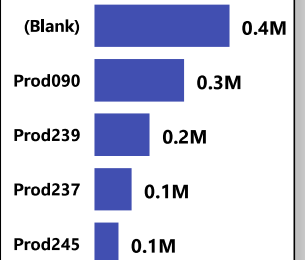
## Top 5 Cust by Sales



## Top 5 Prod Revenue



## Top 5 Prod by Sales



## Revenue Trends

