

SUPER STORE SALES DASHBOARD

Central East South West

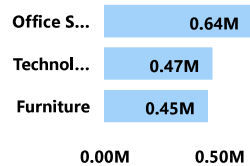
1.6M
Sales

0.2M
Profit

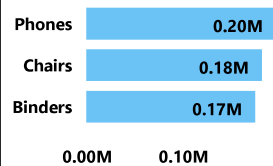
22.3K
Quantity

4
Avg De...

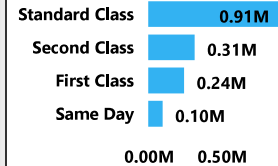
Sales by Category



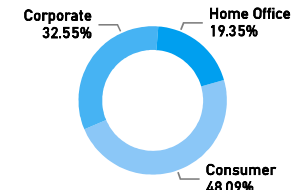
Sales by Sub Category



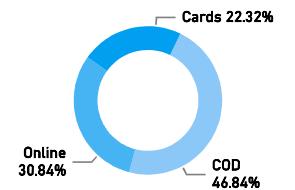
Sales by Shipmode



Sales by Segment



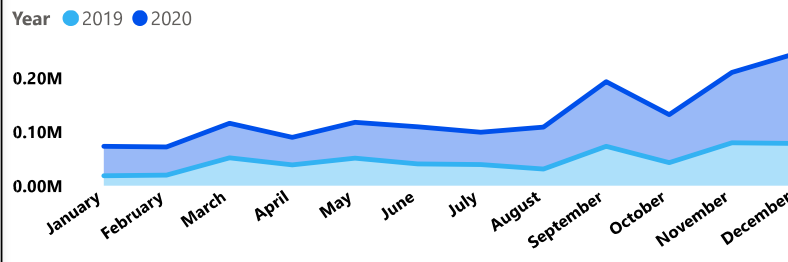
Sales by Payment mode



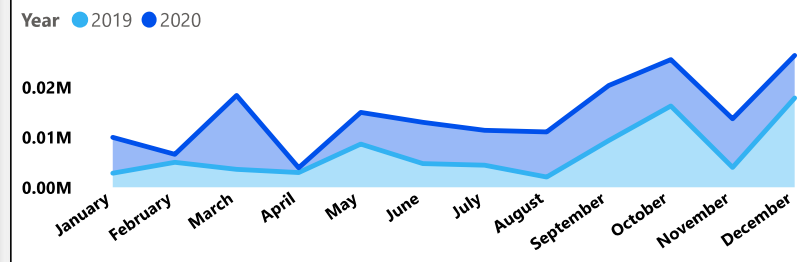
Sales and profit by states



Monthly Sales YOY



Monthly Profit YOY



Sales Forecast

