

HR ANALYTICS DASHBOARD

Department

All

Job Role

All

Education

All

Total Employees

1470

Attrition

237

Attrition Rate

16.12%

Active Employees

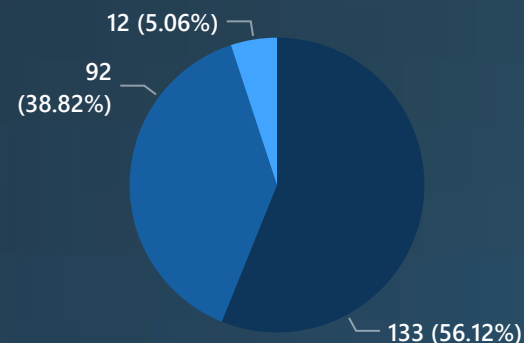
1233

Average Age

37

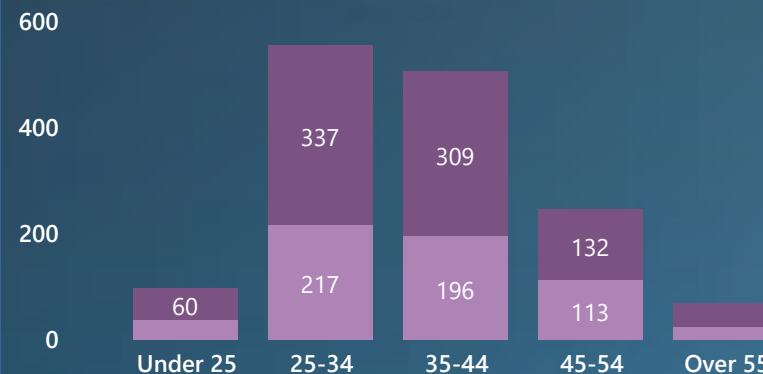
Department wise Attrition

Research & Development Sales Human Resources



Number of Employees by Age Group

Female Male



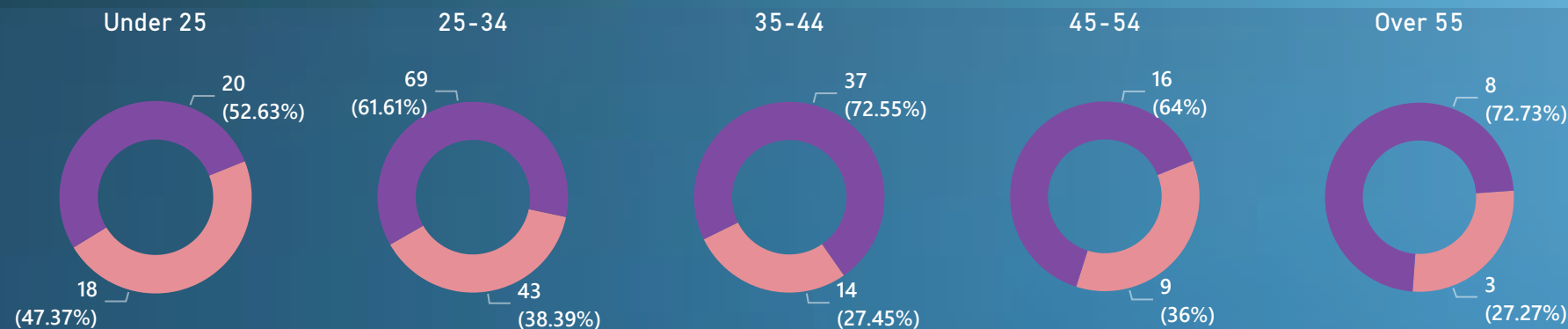
Job Satisfaction Rating

JobRole	1	2	3	4	Total
Healthcare Representative	26	19	43	43	131
Human Resources	10	16	13	13	52
Laboratory Technician	56	48	75	80	259
Manager	21	21	27	33	102
Manufacturing Director	26	32	49	38	145
Research Director	15	16	27	22	80
Research Scientist	54	53	90	95	292
Sales Executive	69	54	91	112	326
Sales Representative	12	21	27	23	83

Education Field wise Attrition



Attrition Rate by Gender and Age Group



HR ANALYTICS DASHBOARD

Department

All

Job Role

All

Education

All

Total Employees

1470

Attrition

237

Attrition Rate

16.12%

Active Employees

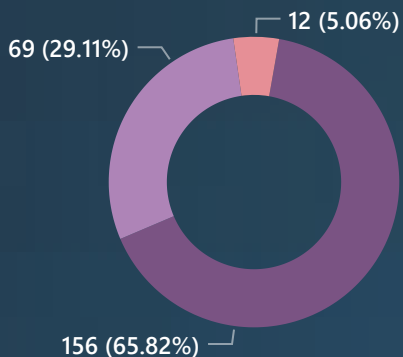
1233

Average Age

37

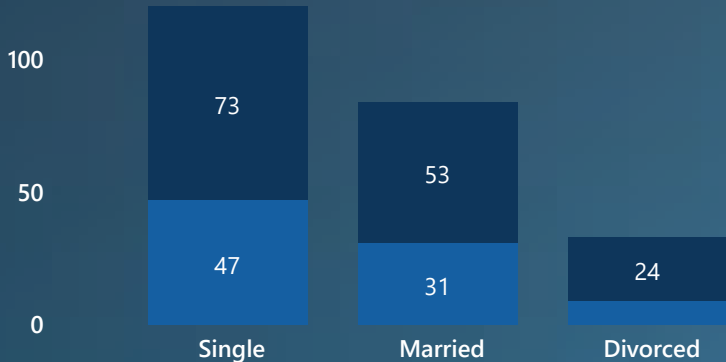
Attrition by Business Travel

Travel_Rarely Travel_Frequently Non-Travel

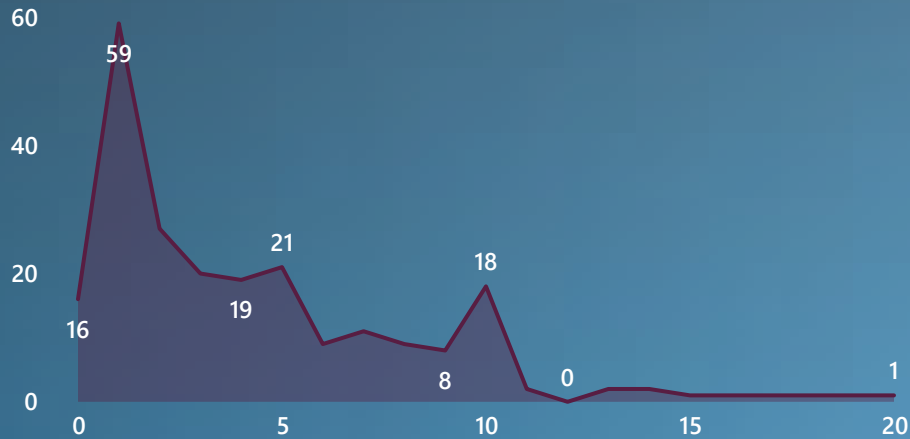


Attrition by Marital Status

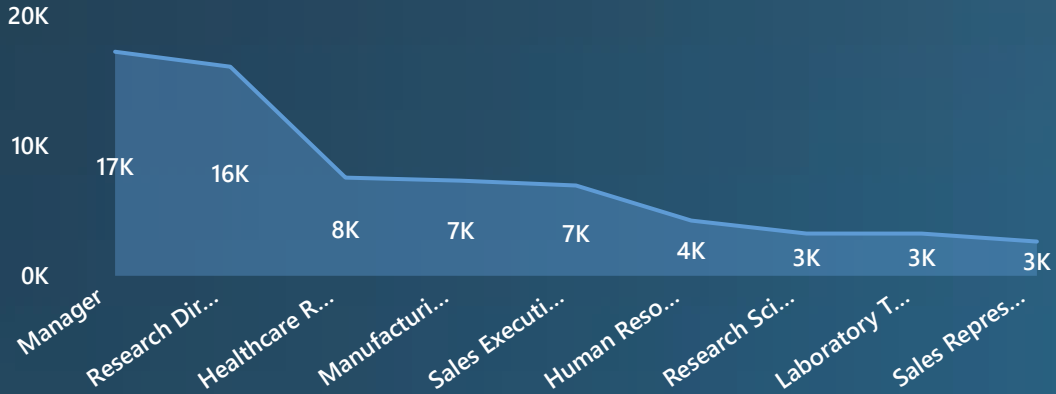
Female Male



Attrition by Years At Company



Average Monthly Income by Job Role



Attrition by Job Role

