

DATE Friday, May 18, 2018

FORT WORTH, TEXAS

DISPATCHER	SIGNATURE	HOURS OFF DUTY	ON DUTY	OFF DUTY	HOURS WORKED
Voni Derrick Hughes	V-2m Hughes	15.75	2145	0600	8.25
Debal Hernandez	Debal Hernandez	15.75	0545	1400	8.25
Cody Harrison	Cody Harrison	15.75	1345	2200	8.25
Victoria Garcia	Victoria Garcia	15.75	1345	2200	8.25
James Head	James Head	63.75	2145	0600	8.25

WEATHER

LOCATION	0500 (CST)	DISP.	1100 (CST)	DISP.	1700 (CST)	DISP.	2300 (CST)	DISP.
LA GRANDE, OR	50-2	VH	58-2	DT	68-2	CJH	59-2	JH
EMMETT, ID	53-2	VH	68-2	DT	74-2	CJH	66-1	JH
NORFOLK, NE	54-1	VH	63-3	DT	72-1	CJH	68-2	JH
COLUMBUS, NE	64-1	VH	66-3	DT	72-2	CJH	64-1	JH
GRAND ISLAND, NE	64-2	VH	69-3	DT	62-2	CJH	64-2	JH
CHAMBERLAIN, SD	61-4	VH	80-1	DT	75-1	CJH	60-1	JH
WICHITA FALLS, TX	73-4	VH	89-3	DT	92-1	CJH	81-1	JH
NEW ORLEANS, LA	66-2	VH	80-1	DT	73-6	CJH	73-4	JH
MOSS POINT, MS	53-4	VH	49-3	DT	86-6	CJH	78-4	JH
BISMARCK, ND	60-2	VH	73-2	DT	49-2	CJH	49-2	JH
HANKINSON, ND	47-2	VH	49-2	DT	61-2	CJH	49-3	JH
FLAXTON, ND	60-2	VH	50-1	DT	59-2	CJH	50-3	JH
NATCHEZ, MS	74-4	VH	87-2	DT	87-2	CJH	74-2	JH
SAN ANGELO, TX	72-2	VH	79-1	DT	91-1	CJH	83-3	JH
FT. STOCKTON, TX	62-1	VH	80-1	DT	91-2	CJH	82-1	JH
SATANTA, KS	70-4	VH	79-1	DT	89-1	CJH	66-3	JH
PULLMAN, WA	55-4	VH	55-4	DT	60-2	CJH	54-2	JH

WEATHER CONDITONS

- | | |
|-------------------|------------------------------|
| 1 - CLEAR | 5 - SLEET/SNOW |
| 2 - CLOUDY | 6 - T-STORM WATCH/WARNING |
| 3 - PARTLY CLOUDY | 7 - TORNADO WATCH/WARNING |
| 4 - RAIN | 8 - FLASHFLOOD WATCH/WARNING |

RIO GRAND PACIFIC COMPANY RAILROADS

NEBRASKA CENTRAL RAILROAD	NEW ORLEANS AND GULF COAST RAILWAY
TIMETABLE IN EFFECT 209	TIMETABLE IN EFFECT 302
WICHITA, TILLMAN, AND JACKSON RAILWAY	IDAHO NORTHERN AND PACIFIC RAILROAD
TIMETABLE IN EFFECT 307	TIMETABLE IN EFFECT 310
TEXAS PACIFICO RAILROAD	MISSISSIPPI EXPORT RAILROAD
TIMETABLE IN EFFECT 5	TIMETABLE IN EFFECT 14
CIMARRON VALLEY RAILROAD	DAKOTA SOUTHERN RAILWAY CO.
TIMETABLE IN EFFECT 2	TIMETABLE IN EFFECT 4

WICHITA, TILLMAN, & JACKSON

JOB NAME	CREW	ON DUTY OFF DUTY	DOB	NOTES
SWITCH	Caporake Trent	0600	0015	
ALTUS				



NEW ORLEANS & GULF COAST

JOB NAME	CREW	ON DUTY OFF DUTY	DOB	NOTES
GBBC	GALLET BARGANIER	0800	0757	
GBWW	FURY BELL	0700	0700	
UTILITY A	PARTMAN	0700	0700	
WW LOCAL	WHITE PONDS	1000	1001	
	POUPART			
BCSW	GUSTAFSON REED	1500	1507	
	LOVE			
WWSW	ORGERON CARTER	1530	1531	
UTILITY B	PREJEAN	1530	1531	
	JOHN RUTHEM GRAVELINE	0045		
	ZACH ADAMS MCKENZIE			



IDAHO, NORTHERN, & PACIFIC

JOB NAME	CREW	ON DUTY OFF DUTY	DOB	NOTES
ELLC	Dunklap Mastrol	0700	0713	0442
PALC	timmers Clark	0700	0702	208-305-8570
	ED ARTEAGA ISAIAH BUCK	0713		
	TIBBETS JEFF SEANEY			



NEBRASKA CENTRAL (CEDAR RAPIDS SUB)

JOB NAME	CREW	ON DUTY OFF DUTY	DOB	NOTES



WHITEWATER DIVISION (SWRR)	DAKOTA, MISSOURI VALLEY, & WESTERN
TIMETABLE IN EFFECT 4	TIMETABLE IN EFFECT 109
NATCHEZ RAILWAY	WASHINGTON & IDAHO RAILWAY
TIMETABLE IN EFFECT 4	TIMETABLE IN EFFECT 4

PLEASE FILL OUT THIS SECTION		CAR COUNT	HAND BRAKES	SECURED	TESTED	WEATHER	GRADE	NUCOR STEEL	53.75
DIRECTION									
ENGINE									
LOADS & EM	A↑	D↓							
STATION	MP								
END OF TRACK	53.75								
NORFOLK YARD	49.0								
COLUMBUS JCT.	48.65								
SOUTH YARD	48.22								
BEGIN TWC	45.0								
ENOLA	40.9								
MADISON	35.4								
HUMPHREY	25.7								
TARNOV	20.3								
PLATTE CENTER	14.7								
BEGIN TWC	11.0								
OCONEE	9.4								
WEST COLUMBUS	4.4								
BEGIN NCRC	2.5								
LOADS & EMP	D↓	A↑							

NORFOLK SUBDIVISION

JOB NAME _____

UNUS RECO

C4

JOB NAME	CREW	ON DUTY	DOB	NOTES
CCLC	KIENTZ JENSEN	0700	0701	HOFERER
NFSW	MOSS KLUG	1200	1222	
NFSWX	MOSEMAN LIPPSTREU	1900	1901	#4943
C4	ROBERTS ALEXANDER			
NFLC	MOSEMAN LIPPSTREU	1900	1909	4943
HARBOR				
RAIL				

RECORD OF FORM B							
SUB	DOB #	LINE	FOREMAN	BETWEEN MP	AND MP	TIME VERIFIED	TIME CLEARED

[illegible]

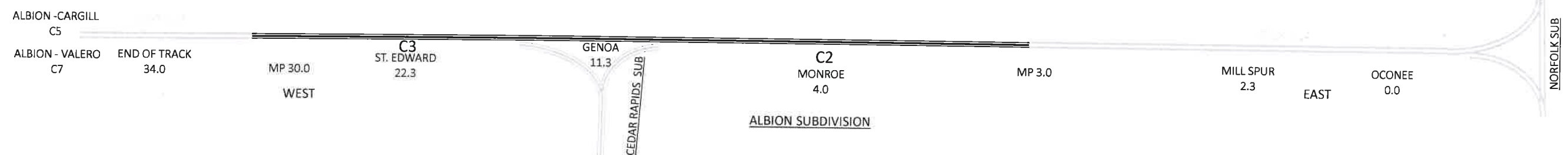
**ALBION
SUBDIVISION**

SUBDIVISION		JOB NAME ON DUTY										
DIRECTION												
ENGINE												
LOADS &	A ↑											
	D ↓											
MP												
0.0	OCONEE											
2.3	MILL SPUR											
3.0	BEGIN TWC											
4.0	MONROE											
11.3	GENOA											
22.3	ST EDWARD											
30.0	BEGIN TWC											
33.7	ALBION											
34.0	END OF TRACK											
	D ↑											
	A ↓											
CAR COUNT												
HAND BRAKES												
SECURED												
TESTED												
WEATHER												
GRADE												

[illegible]

RECORD OF FORM B							
SUB	DOB #	LINE	FOREMAN	BETWEEN MP	AND MP	TIME VERIFIED	TIME CLEARED

UNUSUAL CONDITIONS	



ALB = NORF

ORD - STRO

MSER

WWRR - CVR
DKSO

DAKO
ABER

WSTN
MVAL

TXPF

JOB NAME	CREW	ON DUTY OFF DUTY	DOB	NOTES
ADMTN	Wagner Eckelman	1620 1620	1620	# 8342 # 1020
ADMTN				
STLC				
PVTN				
Y8				
Y3				
Y6				
ADMTN				

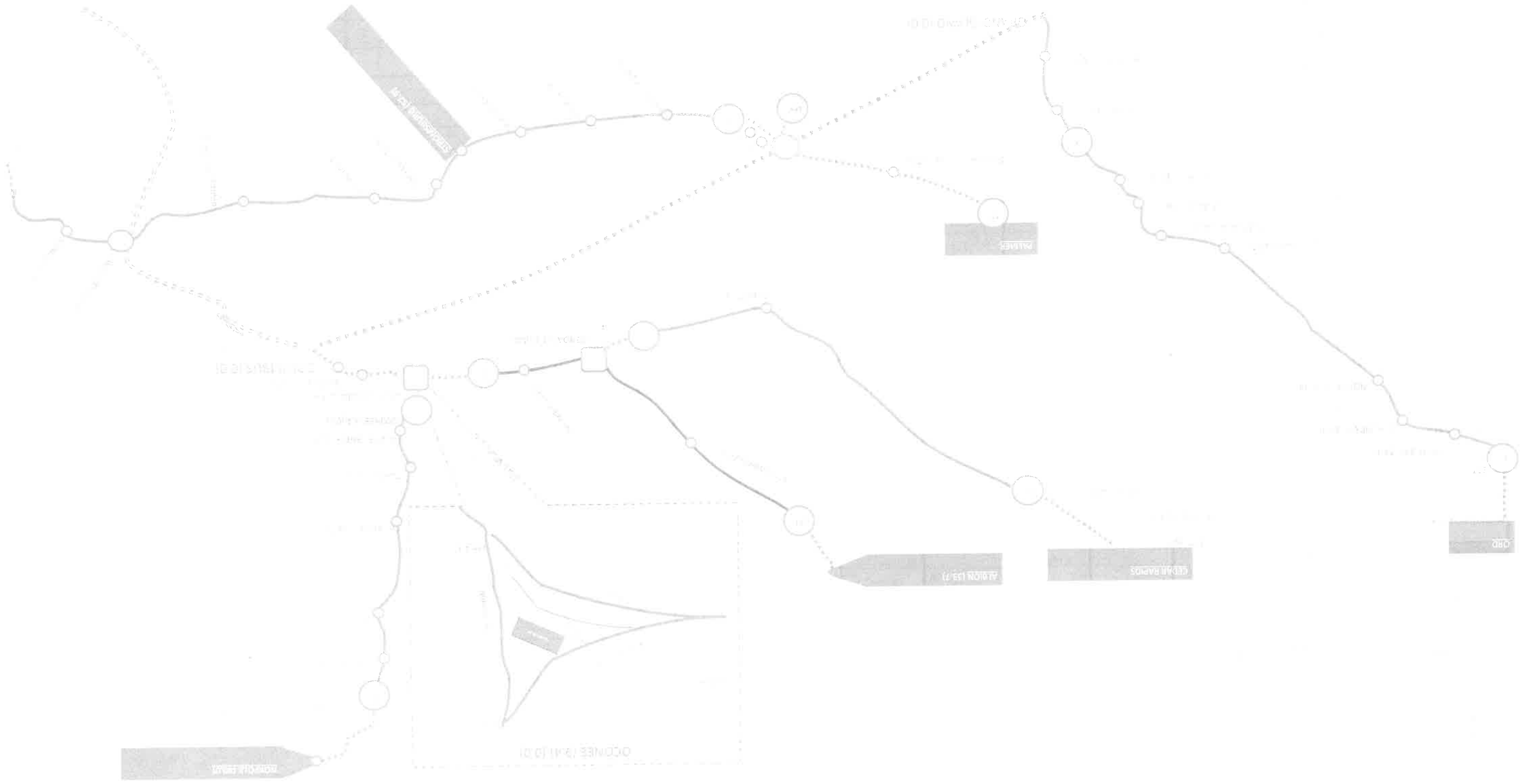
JOB NAME
ON DUTY

[illegible]

UNUSUAL CONDITIONS	



NEBRASKA CENTRAL
RAILROAD



MSR SUBDIVISION		JOB NAME ON DUTY											
DIRECTION													
ENGINE													
LOADS & EMPTIES		A↑											
		D↓											
STATION		MP											
EVANSTON YARD		42.0											
		39.0											
		35.0											
		30.0											
		25.0											
MOSS PONT YARD		20.0											
		13.5											
		0.0											
LOADS & EMPTIES		D↑											
		A↓											
PLEASE FILL OUT THIS SECTION WHEN A TRAIN IS TIED DOWN ON THE MAIN TRACK WITHIN TWC		CAR COUNT											
		HAND BRAKES											
		SECURED											
		TESTED											
		WEATHER											
		GRADE											

SUB	DOB #	LINE	FOREMAN	BETWEEN MP	AND MP	TIME VERIFIED	TIME CLEARED

UNUSUAL CONDITIONS	



MSE
MISSISSAUGA ECONOMIC DEVELOPMENT

CIMARRON VALLEY
CENTRAL TIME ZONE

[illegible]

ST. MARIES RIVER RAILROAD

JOB NAME
ON DUTY

DIRECTION

ENGINE

LOADS & EMPTIES

STATION

MP

FIRST SUBDIVISION

WEST

PLUMMER

1836.0

6.8

PEEDEE

1829.2

5.2

RAMSDELL

1824.0

4.0

1820.0

ST MARIES

0.0

10.3

ALDER CREEK

10.3

8.7

MASHBURN

19.0

1.5

WAYLAND

20.5

2.4

RENFREW

22.9

5.6

TYSON CREEK

24.3

1.7

FERNWOOD

26.0

4.7

EMERALD CREEK

30.7

5.7

CLARIKA

36.4

7.6

SHERWIN

44.0

7.7

BOVILL

51.7

LOADS & EMPTIES

D↑

A↑

EAST

CAR COUNT

HAND BRAKES

SECURED

TESTED

WEATHER

GRADE

PLEASE FILL OUT THIS SECTION WHEN A TRAIN IS TIED DOWN ON THE MAIN

JOB NAME	CREW		O/D	DOB	NOTES

RECORD OF FORM B							
SUB	DOB #	LINE	FOREMAN	BETWEEN MP	AND MP	TIME VERIFIED	TIME CLEARED

UNUSUAL CONDITIONS

ST MARIES
PACIFIC TIME ZONE

JOB NAME	CREW		O/D	DOB	NOTES

RECORD OF FORM B							
SUB	DOB #	LINE	FOREMAN	BETWEEN MP	AND MP	TIME VERIFIED	TIME CLEARED

UNUSUAL CONDITIONS

WASHINGTON & IDAHO
PACIFIC TIME ZONE

WASHINGTON & IDAHO RAILWAY

JOB NAME
ON DUTY

DIRECTION

ENGINE

LOADS & EMPTIES

STATION

MP

BNSF RR

0

END OF W&I

1.0

11.3

SPANGLE

11.3

8.4

PLAZA

19.7

7.0

ROSALIA

26.7

5.3

MCCOY

32.0

2.9

FLAIG

34.9

2.7

OAKESDALE

37.6

5.3

BELMONT

42.9

4.3

EDEN

47.2

2.2

GARFIELD

49.4

9.7

PALOUSE

59.1

5.9

FALLON

65.5

5.0

WHELAN

70.5

5.1

PULLMAN

75.6

0.3

P&L JCT

75.9

8.3

WILSON

84.2

1.7

MOSCOW

85.9

0.5

END OF W & I

86.4

LOADS & EMPTIES

↑ D

↓ A

SOUTH

CAR COUNT

HAND BRAKES

SECURED

TESTED

WEATHER

GRADE

PLEASE FILL OUT THIS SECTION WHEN A TRAIN IS TIED DOWN ON THE MAIN TRACK WITHIN

ALBI - NORF

ORD - STRO

MSER

W&I - C&P
D&S

DAKO
ABER

WSTN
MVAL

TXPF

[illegible]

DAKOTA
SUBDIVISION

ABERDEEN
SUBDIVISION

JOB NAME ON DUTY		DAKOTA SUBDIVISION				ABERDEEN SUBDIVISION				JOB NAME		CREW		ON DUTY OFF DUTY	DOB	NOTES
DIRECTION										OAKESAM		SEELYE MCCLEAN		0600	0610	
ENGINE										OAKESPM		MALLET RONEY		1800		RODIN
LOADS & EMPTIES										WISHEK						
STATION										OAKES XTRA		Berglund Bergmann		1800	1808	
MCKENZIE																
LINCOLN																
MOFFIT JCT																
BRADDOCK																
KINTYRE																
NAPOLEON																
WISHEK																
LEHR																
FREDONIA																
KULM																
MONANGO CROSSING																
FULLERTON																
NORWAY SPUR																
OAKES																
COGSWELL																
FORMAN																
GENESEO																
GENESEO JCT																
LINDGERWOOD																
HANKINSON																
LOADS & EMPTIES																

PLEASE FILL OUT THIS SECTION WHEN A TRAIN IS TIED DOWN ON THE MAIN TRACK WITHIN TWC

CAR COUNT
HAND BRAKES
SECURED
TESTED
WEATHER
GRADE

DAKOTA SUBDIVISION
CENTRAL TIME ZONE

ABERDEEN SUBDIVISION
CENTRAL TIME ZONE

RECORD OF FORM B

SUB	DOB #	LINE	FOREMAN	BETWEEN MP	AND MP	TIME VERIFIED	TIME CLEARED

UNUSUAL CONDITIONS



[illegible]

JOB NAME
ON DUTY

DIRECTION								
ENGINE								
LOADS & EMPTIES	A↑							
	D↓							
STATION	MP							
END OF TRACK	558.0							
KINCAID	558.5							
NOONAN	569.3							
CROSBY	581.5							
AMBROSE	590.8							
COLGAN	597.2							
FORTUNA	604.9							
ALKABO (ND)	611.4							
WESTBY	617.8							
GRAVEL PIT	620.2							
WESTBY	620.2							
COMERTOWN	630.1							
DOOLEY	638.1							
RAYMOND	646.8							
OUTLOOK	656.2							
DALEVIEW	664.3							
WHITETAIL	676.4							
EOT	677.0							
LOADS & EMPTIES	D↓							
	A↓							

PLEASE FILL OUT
THIS SECTION
WHEN A TRAIN IS
TIED **DOWN** ON
THE MAIN TRACK
WITHIN TWC


CAR COUNT
HAND BRAKES
SECURED
TESTED
WEATHER
GRADE

[illegible]

RECORD OF FORM B

SUB	DOB #	LINE	FOREMAN	BETWEEN MP	AND MP	TIME VERIFIED	TIME CLEARED

UNUSUAL CONDITIONS



WESTERN SUBDIVISION



CAR COUNT	HAND BRAKES	SECURED	TESTED	WEATHER	GRADE
1	1	1	1	1	1
2	2	2	2	2	2
3	3	3	3	3	3
4	4	4	4	4	4
5	5	5	5	5	5
6	6	6	6	6	6
7	7	7	7	7	7
8	8	8	8	8	8
9	9	9	9	9	9
10	10	10	10	10	10
11	11	11	11	11	11
12	12	12	12	12	12
13	13	13	13	13	13
14	14	14	14	14	14
15	15	15	15	15	15
16	16	16	16	16	16
17	17	17	17	17	17
18	18	18	18	18	18
19	19	19	19	19	19
20	20	20	20	20	20
21	21	21	21	21	21
22	22	22	22	22	22
23	23	23	23	23	23
24	24	24	24	24	24
25	25	25	25	25	25
26	26	26	26	26	26
27	27	27	27	27	27
28	28	28	28	28	28
29	29	29	29	29	29
30	30	30	30	30	30
31	31	31	31	31	31
32	32	32	32	32	32
33	33	33	33	33	33
34	34	34	34	34	34
35	35	35	35	35	35
36	36	36	36	36	36
37	37	37	37	37	37
38	38	38	38	38	38
39	39	39	39	39	39
40	40	40	40	40	40
41	41	41	41	41	41
42	42	42	42	42	42
43	43	43	43	43	43
44	44	44	44	44	44
45	45	45	45	45	45
46	46	46	46	46	46
47	47	47	47	47	47
48	48	48	48	48	48
49	49	49	49	49	49
50	50	50	50	50	50
51	51	51	51	51	51
52	52	52	52	52	52
53	53	53	53	53	53
54	54	54	54	54	54
55	55	55	55	55	55
56	56	56	56	56	56
57	57	57	57	57	57
58	58	58	58	58	58
59	59	59	59	59	59
60	60	60	60	60	60
61	61	61	61	61	61
62	62	62	62	62	62
63	63	63	63	63	63
64	64	64	64	64	64
65	65	65	65	65	65
66	66	66	66	66	66
67	67	67	67	67	67
68	68	68	68	68	68
69	69	69	69	69	69
70	70	70	70	70	70
71	71	71	71	71	71
72	72	72	72	72	72
73	73	73	73	73	73
74	74	74	74	74	74
75</					

MP	881.7	STATION
FORT STOCKTON	892.9	BELDING
MP 883		
HOVEY	917.2	MP 895
ALPINE	944.3	MP 941
ALPINE JCT	945.3	
UPRR CTC		
PAISANO JCT	956.7	MP 956.7
PIASANO	956.9	
TINAJA	969.3	
BEGIN TWC		MP 971
PLATA	993.7	
CASA PIEDRA	1003	
PRESIDIO	1027	
1029		INTERNATIONAL BRIDGE

SAN ANGELO SUBDIVISION
CENTRAL TIME ZONE

ALPINE
SUBDIVISION

BIG LAKE
SUBDIVISION

JOB NAME ON DUTY		W	W	W	W			
DIRECTION		W	W	W	W			
ENGINE		CEFX 119 113 111	CEFX 6004 137 6014 6016	CEFX 108 134 136	CEFX 119 113 111			
LOADS & EMPTIES		A↑ D↓			EAST			
STATION		MP						
SAN ANGELO								
BEGIN TWC		31.2						
OVER 120N		722.0						
		745.7						
BARNHART		771.6						
EOG SIDING		775.2						
BIG LAKE		790.6						
SANTA RITA		797.0						
RANKIN		819.9						
McCAMEY		838.6						
BALDRIDGE		863.8						
SULPHUR JCT.		869.4						
BEGIN TWC		880.0						
FORT STOCKTON		881.7						
LOADS & EMPTIES		D↑ A↓			WEST			
CAR COUNT								
HAND BRAKES								
SECURED								
TESTED								
WEATHER								
GRADE								

PLEASE FILL OUT
THIS SECTION
WHEN A TRAIN
IS TIED DOWN
ON THE MAIN
TRACK WITHIN

ALBI - NORF

ORD - STRO

MSER

WWRR - CVR
DKSO

DAKO
ABER

WSTN
MVAL

BIG LAKE
SUBDIVISION

JOB NAME ON DUTY		MSAFS 1900	UWOJC 0800	MSAFS 1900	UWOJC 0800	MSAFS 1900	UWOJC 0800	MSAFS 1900	UWOJC 0800
DIRECTION		W	W	W	E	W	W	W	W
ENGINE		CEFX 6003 6008 6010	CEFX 6003 6008 6010	CEFX 6015 CBFX 4001	CEFX 6015 CBFX 4001	CEFX 6003 6008 6010	CEFX 6003 6008 6010	CEFX 6004 137 6014 6016	CEFX 119 113 111
LOADS & EMPTIES		A ⁺ D ⁺	A ⁺ D ⁺	A ⁺ D ⁺	A ⁺ D ⁺	A ⁺ D ⁺	A ⁺ D ⁺	A ⁺ D ⁺	A ⁺ D ⁺
STATION		MP	MP	MP	MP	MP	MP	MP	MP
SAN ANGELO		722.0	722.0	722.0	722.0	722.0	722.0	722.0	722.0
BARNHART		771.6	771.6	771.6	771.6	771.6	771.6	771.6	771.6
EOG SIDING		775.2	775.2	775.2	775.2	775.2	775.2	775.2	775.2
BIG LAKE		790.6	790.6	790.6	790.6	790.6	790.6	790.6	790.6
SANTA RITA		797.0	797.0	797.0	797.0	797.0	797.0	797.0	797.0
RANKIN		819.9	819.9	819.9	819.9	819.9	819.9	819.9	819.9
McCAMEY		838.6	838.6	838.6	838.6	838.6	838.6	838.6	838.6
BALDRIDGE		863.8	863.8	863.8	863.8	863.8	863.8	863.8	863.8
SULPHUR JCT.		869.4	869.4	869.4	869.4	869.4	869.4	869.4	869.4
FORT STOCKTON		881.7	881.7	881.7	881.7	881.7	881.7	881.7	881.7
LOADS & EMPTIES		D ⁺ A ⁺	D ⁺ A ⁺	D ⁺ A ⁺	D ⁺ A ⁺	D ⁺ A ⁺	D ⁺ A ⁺	D ⁺ A ⁺	D ⁺ A ⁺
CAR COUNT		64X4	64X4	0X121	0X122	64X4	50X4	100X0	99X0
HAND BRAKES		3X4	3X4	3X5	3X5	3X4	3X4	3X4	3X4
SECURED		✓	✓	✓	✓	✓	✓	✓	✓
TESTED		✓	✓	✓	✓	✓	✓	✓	✓
WEATHER		72° Clear	72° Clear	72° Clear	72° Clear	72° Clear	72° Clear	72° Clear	72° Clear
GRADE		.4 ↓	.4 ↓	.7 ↓	.7 ↓	.4 ↓	.4 ↓	.4 ↓	.4 ↓

JOB NAME	CREW		ON DUTY OFF DUTY	DOB	NOTES
SAKD	Steen	Duarte	0500 1700	0504	McKensie 806-223-3833
UJCBL	Dulaney	Sliger	0500	0509	325-217-8791
UJLMC	Hunt	Plumbly	0700 1900	0709	325-270-2903
MSRFS	Turner	Hurtado	0700	0717	Romero 452-244-8622
UWOJC	Camacho	Orozco	0800 1900	0812	325-518-4818
MSAJC	Curry	Donaghe	1700	1725	325-315-2711 2719
UJCBL	Valdez	Sanchez	1900	1906	325-763-9585
MBLFS	Merwin	Dagget	1900	1932	325-277-6887
UJCBL-2	Gonzales	Lopez	2000	2003	325-718-9783
UWOJC	GREENHAW	MACK	1700 17	1711	972-765-3511
MSAFS	TORRES	JALAMO	1900 17	1911	WOODS 325-650-0752
UJCMC	RHODES	ESQUIVEL	2000 17	2036	806-577-718-9783

RECORD OF FORM B						
SUB	DOB #	LINE	FOREMAN	BETWEEN MP	AND MP	TIME CLEARED

UNUSUAL CONDITIONS						

BIG LAKE SUBDIVISION
CENTRAL TIME ZONE

PLEASE FILL OUT
THIS SECTION
WHEN A TRAIN IS
TIED DOWN ON
THE MAIN TRACK
WITHIN TWC

CAR COUNT
HAND BRAKES
SECURED
TESTED
WEATHER
GRADE

DIRECTION	ENGINE	LOADS & EMPTIES		A	D
		CANADIAN NATIONAL RAILWAY	BROOKHAVEN	782.00	782.20
		CENTRAL JCT.	BEGIN TWC 82.40		
		NATCHEZ RAILWAY	BEGIN TWC 86.00		
		OPELOUSAS		86.87	
		ZETUS		88.45	
		COBBS		91.50	
		WILLIAMS (HD)		94.41	
		LUCIEN		98.05	
		MCALLS CREEK		100.23	
		EDDICTON		105.78	
		MONROE		108.66	
		BUDE		109.92	
		MEADVILLE		113.45	
		KIRBY		119.15	
		ROXIE		124.25	
		LEESDALE		130.91	
		CALCO		132.34	
		CRANFIELD		134.04	
		FENWICK (HD)		136.03	
		WASHINGTON		141.04	
		WRIGHT		143.70	
		JOHNSVILLE		144.28	
		N&S WYE		148.40	
		BEGIN TWC 149.50 - Yard Limit		151.00	
		NATCHEZ		151.00	
		PORT INDUSTRIAL LEAD		151.10	
		EOT		152.80	
		LOADS & EMPTIES			
				A	D

NATCHEZ
SUBDIVISION
JOB NAME
ON DUTY

DIRECTION		ENGINE		LOADS & EMPTIES		A		D	

DENTON COUNTY TRANSIT AUTHORITY

JOB NAME ON DUTY		JOB A 0345	JOB C 0400	JOB D 0430	JOB B 0445	JOB G 1100	JOB H 1215	JOB F 1400	JOB E 1500	JOB I 1600	
TRAIN		5302 - 5901 5910 - 5909 5918 - 5917 5924 - 5923 NB04	5304 - 5903 5912 - 5911 NB02	5306 - 5905 5914 - 5913 5920 - 5919 5926 - 5925 NB06	5308 - 5907 5916 - 5915 5922 - 5921 5928 - 5927 NB08	5801 - 5930 5931 - 5936 5935 - 5942 5941 - 5950 5949 - 5958 5957 - NB12	5803 - 5934 5933 - 5940 5939	5338 - 5937 5946 - 5945 5954 - 5953 5960 - 5359	5805 - 5944 5943 - 5952 5951 - NB10	5948 - 5947 5956 - 5955 5962 - 5961 5964 - 5963 NB16	
DIRECTION		(W)	(W)	(W)	(W)	(W)	(W)	(W)	(W)	(W)	
ENGINES	DCTA	107	101	110	102	101	107	110	102	107	
	DCTA										
DOWNTOWN DENTON STATION	721.6	DENTON	DENTON	DENTON	DENTON	DENTON	DENTON	DENTON	DENTON	DENTON	NORTH
	0.4										
DENTON	721.8										
	3.1										
MED (MEDPARK STATION)	724.9										
	8.4										
LAKE HIGHLAND VILLAGE/ LEWISVILLE LAKE STATION	733.3										
	3.3										
OLD TOWN STATION	736.6										
	0.6										
PURNELL	737.2										
	0.8										
NORTH HEBRON	738.0										
	1.8										
HEBRON STATION	739.8										
	0.3										
SOUTH HEBRON	740.1										
	2.4										
DAVIS	742.5										
	0.04										
TRINITY MILLS STATION	742.5										
	0.6										
ATCHESON	742.6										
	0.2										
MILL	742.8	MILL	MILL	MILL	MILL	MILL	MILL	MILL	MILL	MILL	SOUTH
DISPATCHER		SIGNATURE					HOURS OFF DUTY	ON DUTY	OFF DUTY	HOURS WORKED	
VoniDemick Hughes		VoniDemick Hughes					15.75	2145 17	0600	8.25	
MARVIN HUGHES		MARVIN HUGHES					15.75	0545	1400	8.25	
Cameron Garrett		Cameron Garrett					15.75	1345	2200	8.25	
James Head		James Head					63.75	2145	0600	8.25	

JOB NAME	CREW		ON DUTY	GTB	NOTES
JOB A	STEPNEY	STINSON	0345	5592	
JOB C	ROBINSON	HAMILTON	0400	5593	
JOB D	JOHNSON	SMITH	0430	5594	
JOB B	QUINTELA	MUNIZ	0445	5595	
JOB G	COOPER	MENDOZA	1100	5597	
JOB H	COLEMAN	MAYO	1215	5598	
JOB F	WORLEDGE	MCCURDY	1400	5599	
JOB E	ANQUOE	OKWUDILI	1500	5400	
JOB I	JAMEROSN	CUMMINGS	1600	5401	

WEATHER		5:00	11:00	17:00	23:00
DENTON		70-92	86-1	94-1	83-1
		VB	WLT	CG	JH
CARROLLTON		73-91	86-1	94-1	85-1
		VB	WLT	CG	JH

RECORD OF FORM B						
BULLETIN NUMBER	LINE	FOREMAN	BETWEEN MP	AND MP	TIME VERIFIED	TIME CLEARED
7183	1	JACKSON	725.7	726.5	0631	Expired

UNUSUAL CONDITIONS	
WEATHER CONDITONS	
1 - CLEAR	5 - SLEET/SNOW
2 - CLOUDY	6 - T-STORM WATCH/WARNING
3 - PARTLY CLOUDY	7 - TORNADO WATCH/WARNING
4 - RAIN	8 - FLASHFLOOD WATCH/WARNING

DENTON COUNTY TRANSIT AUTHORITY	
TIME TABLE IN EFFECT	4 DATE May 18, 2018
49 CFR PART 228.17 (9) (10) WEB BROWSER: https://bi.firstgroup.com/BOE/BI (OTP)	

