

Road Accidents Analysis

Road surface

All

Weather

All

CY Casualties

195.7K

-11.9%

CY Accidents

144.4K

-11.7%

CY Fatal Casualties

2.9K

-33.3%

CY Serious Casualties

27.0K

-16.2%

CY Slight Casualties

165.8K

-10.6%



Agricultural

399



Bike

15610



Buses

6573



Cars

155804



Others

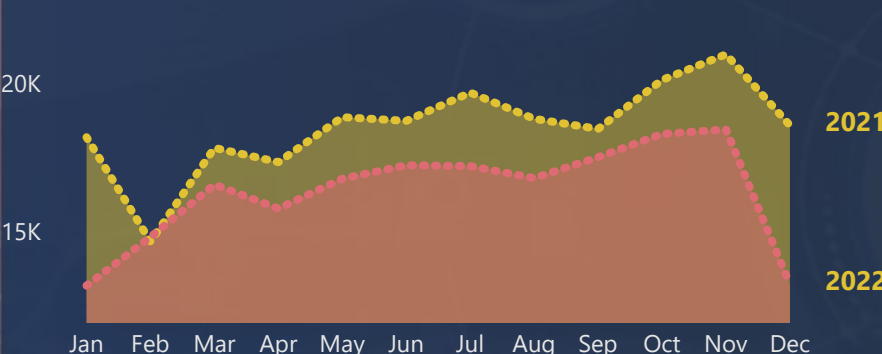
1446



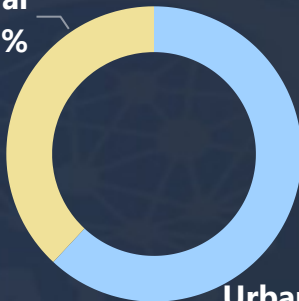
Vans

15905

CY vs PY Casualties



Rural
38.05%

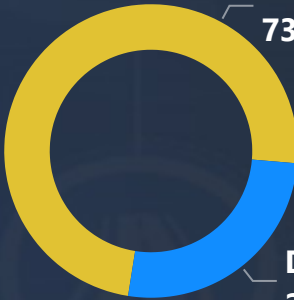


Urban
61.95%

Road Type CY



Daylight
73.84%



Dark
26.16%

