



Auto recovery contains some recovered files that haven't been opened.

[View recovered files](#)



456K

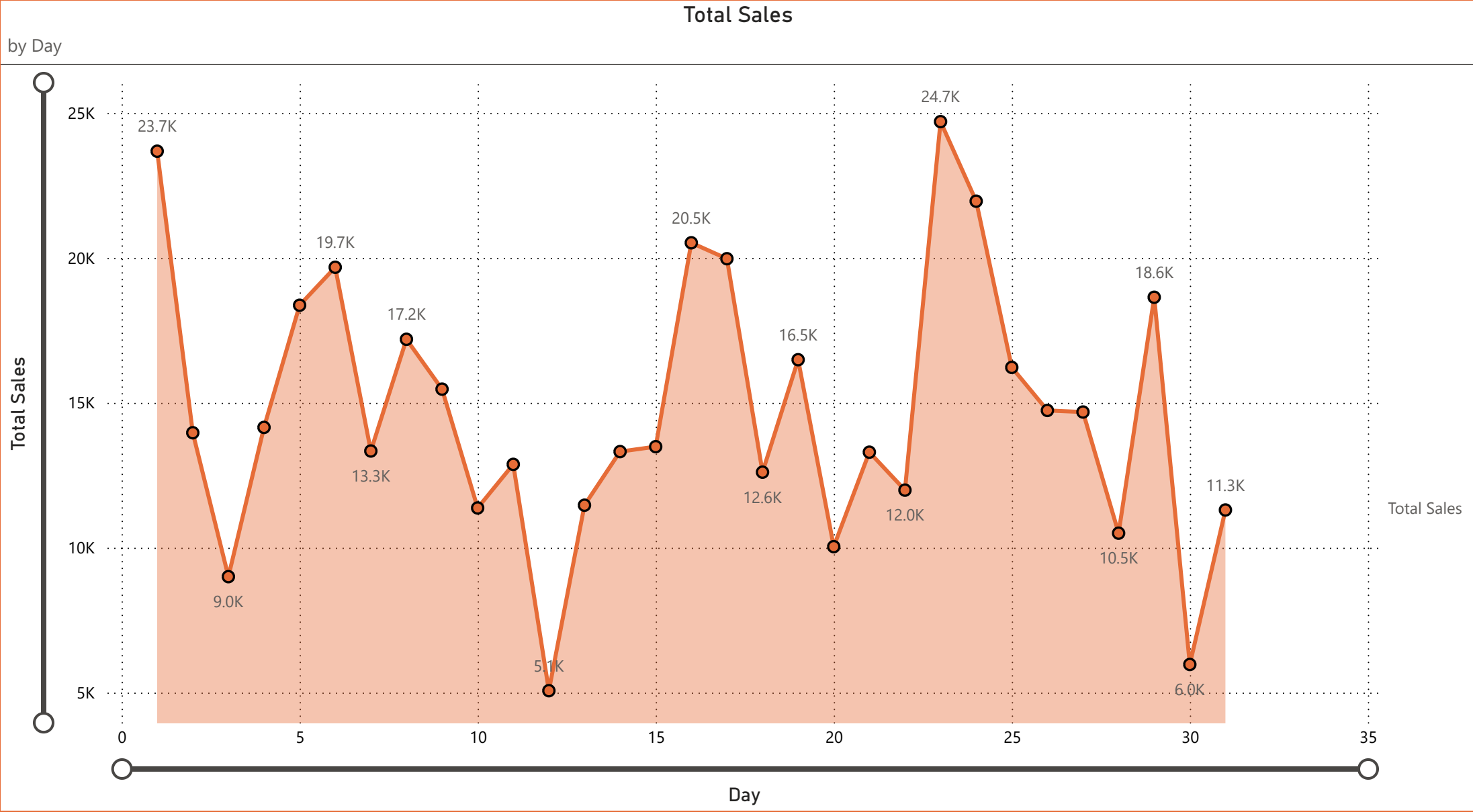
Total Sales

-927K

Total Profit

-2.03

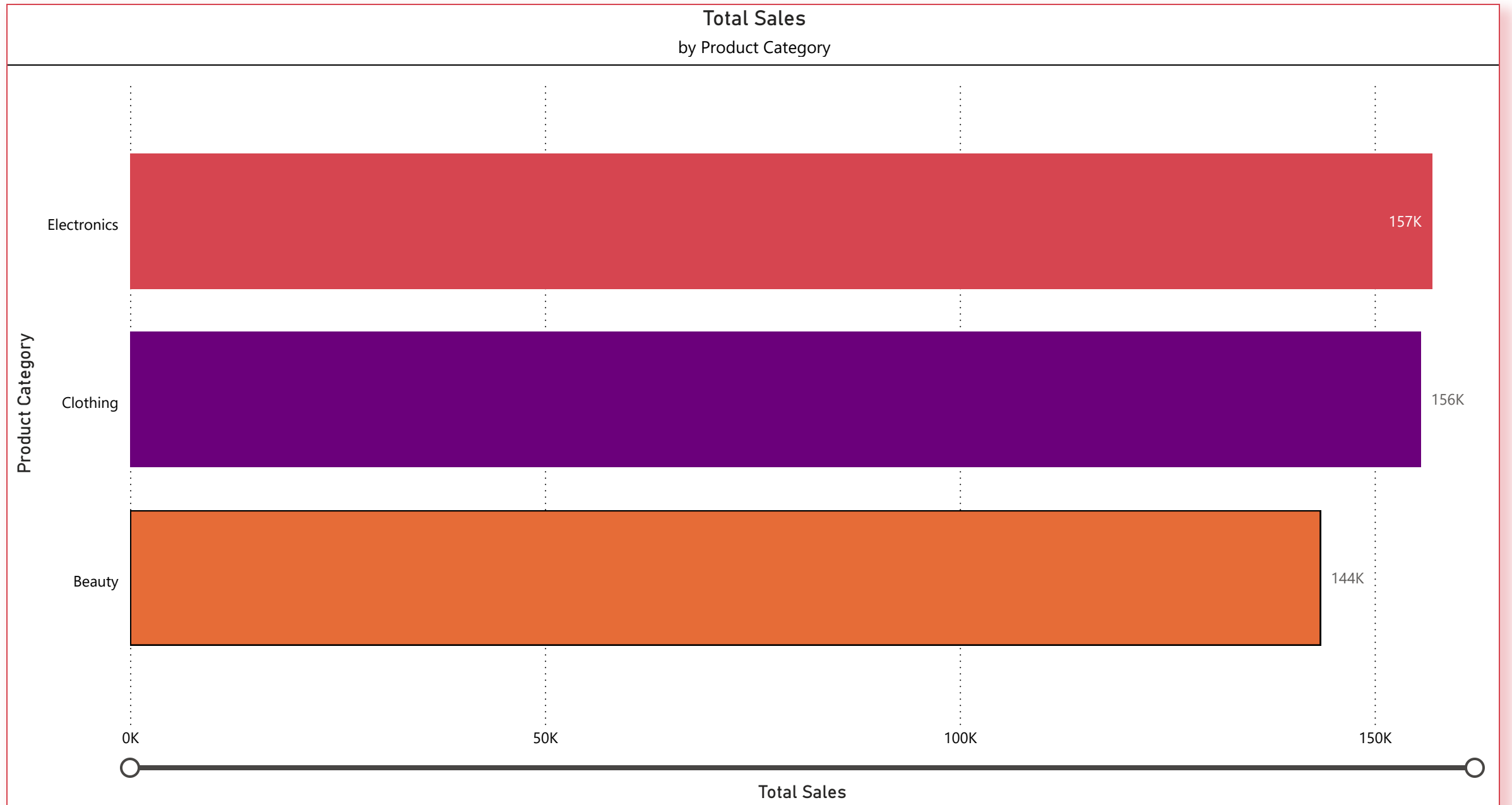
Profit Margin





Auto recovery contains some recovered files that haven't been opened.

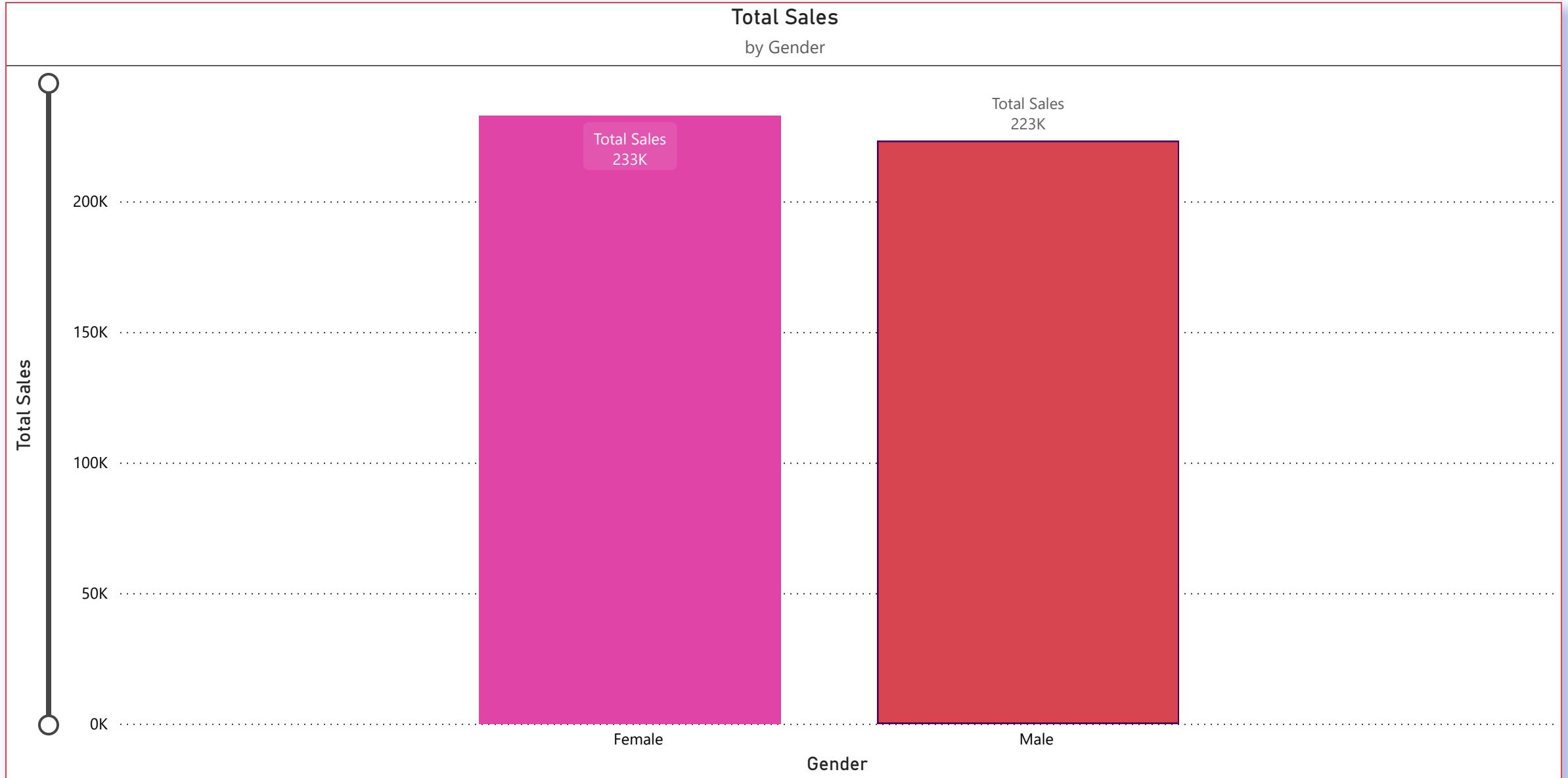
[View recovered files](#)





Auto recovery contains some recovered files that haven't been opened.

[View recovered files](#)



Product Category	Total Sales	Total Profit	Customer ID
Beauty	150	-300	CUST001
Beauty	100	-100	CUST005
Beauty	30	0	CUST006
Beauty	75	-150	CUST012
Beauty	500	0	CUST021
Beauty	50	0	CUST025
Beauty	50	-50	CUST027
Beauty	500	0	CUST028
Beauty	900	-1800	CUST030
Beauty	90	-180	CUST032
Beauty	900	-1800	CUST035
Beauty	900	-1800	CUST036
Beauty	75	-150	CUST037
Beauty	200	-600	CUST038
Beauty	50	0	CUST040
Beauty	1500	-3000	CUST047
Beauty	75	-150	CUST050
Beauty	75	-150	CUST051
Beauty	300	0	CUST052
Beauty	120	-360	CUST055
Beauty	30	0	CUST057
Beauty	150	-300	CUST060
Beauty	200	-600	CUST061
Beauty	100	-100	CUST062
Beauty	1200	-3600	CUST067
Beauty	75	-150	CUST069
Total	456000	-927200	

Key Insights:

- Sales peak during recent months showing upward trend
- Technology category contributes highest revenue
- West region leads in total sales performance

Product Category 

- ☐ Beauty
- ☐ Clothing
- ☐ Electronics

Date 

- ☐ 01 January 2023
- ☐ 02 January 2023
- ☐ 03 January 2023
- ☐ 04 January 2023
- ☐ 05 January 2023
- ☐ 06 January 2023
- ☐ 07 January 2023
- ☐ 08 January 2023
- ☐ 09 January 2023
- ☐ 10 January 2023
- ☐ 11 January 2023
- ☐ 13 January 2023
- ☐ 14 January 2023
- ☐ 15 January 2023
- ☐ 16 January 2023
- ☐ 17 January 2023
- ☐ 19 January 2023

456K

Total Sales

-927K

Total Profit

-2.03

Profit Margin

Product Category	Total Sales	Total Profit
Electronics	30	
Electronics	100	
Electronics	600	
Electronics	1500	-
Electronics	2000	-
Electronics	50	
Electronics	1000	
Total	456000	-927000

Date

- ☐ 01 January 2023
- ☐ 02 January 2023
- ☐ 03 January 2023
- ☐ 04 January 2023
- ☐ 05 January 2023
- ☐ 06 January 2023
- ☐ 07 January 2023

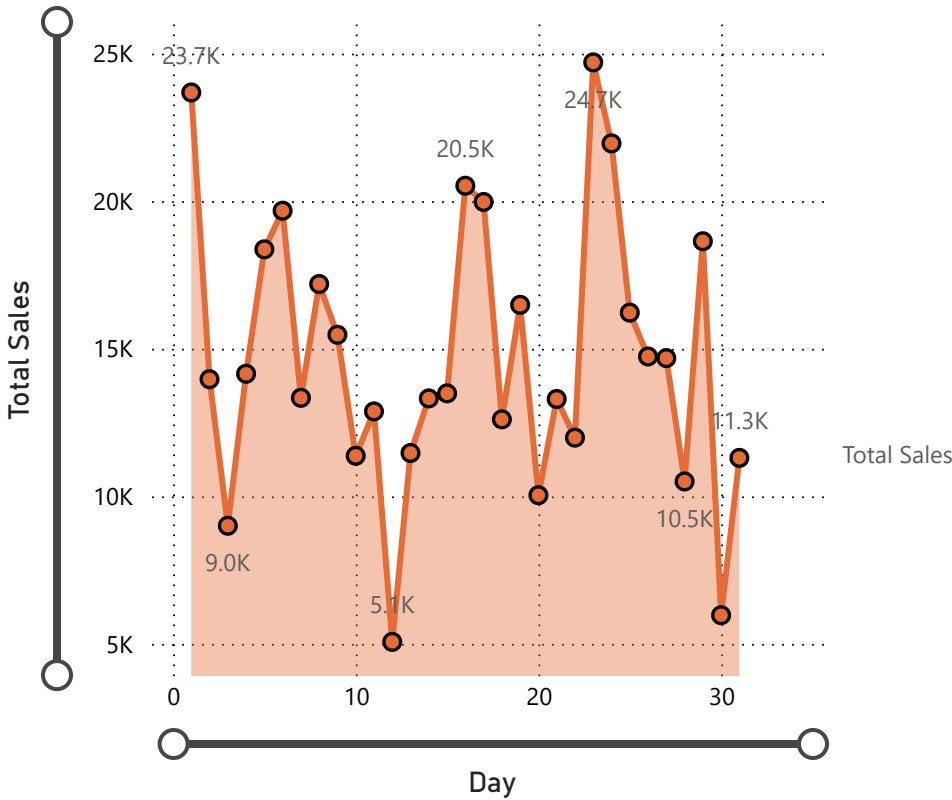
Product Category

- ☐ Beauty
- ☐ Clothing
- ☐ Electronics

Key Insights: • Sales peak during recent months showing upward trend • Technology category contributes highest revenue • West region leads in total sales performance

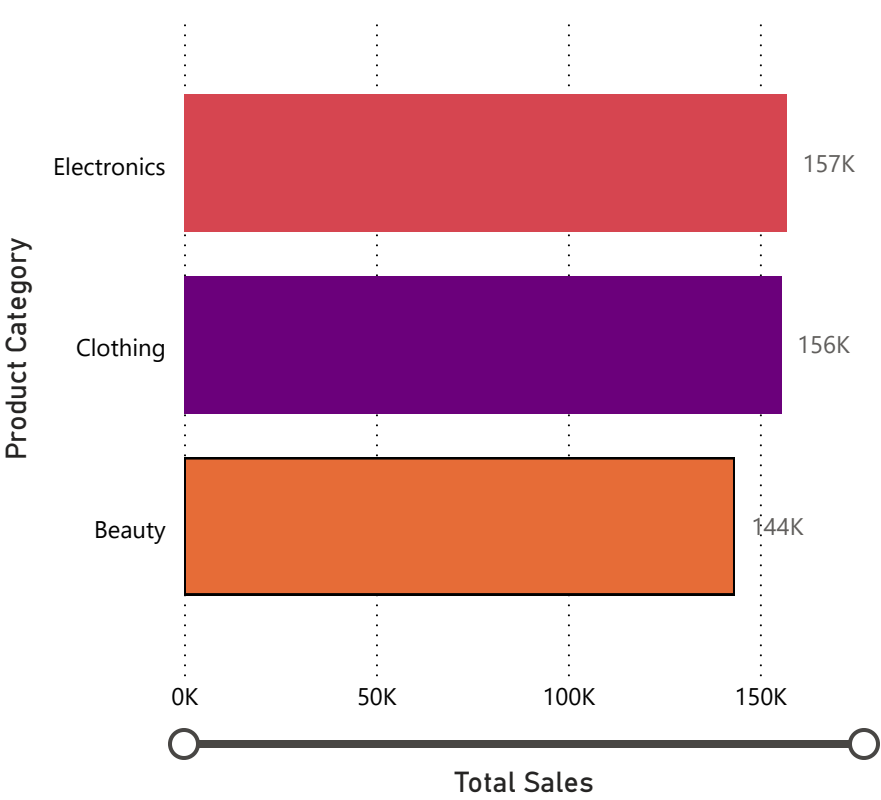
Total Sales

by Day



Total Sales

by Product Category



Total Sales

by Gender

