

SAMPLE SUPERSTORE PROFIT ANALYSIS REPORT

State

- ☐ Abia
- ☐ Abruzzi
- ☐ Abuja Capital ...
- ☐ Aceh
- ☐ Acre
- ☐ Ad Dawhah
- ☐ Adamaoua
- ☐ Adamawa
- ☐ Adana
- ☐ Adiyaman
- ☐ Afyonkarahisar
- ☐ Aichi
- ☐ 'Ajman
- ☐ Aksaray
- ☐ Akwa Ibom
- ☐ Al Bahr Al Ah...
- ☐ Al Basrah
- ☐ Al Buhayrah
- ☐ Al Fayyum
- ☐ Al Gharbiyah

8.40K

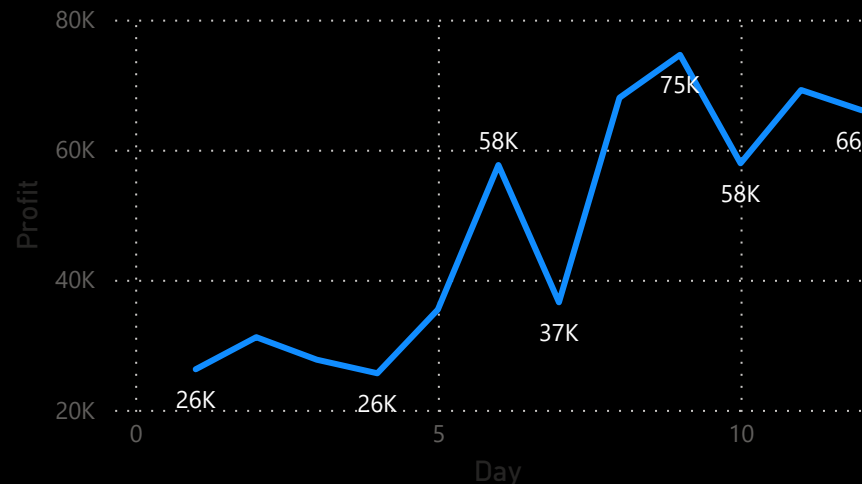
Max of Profit

12.64M

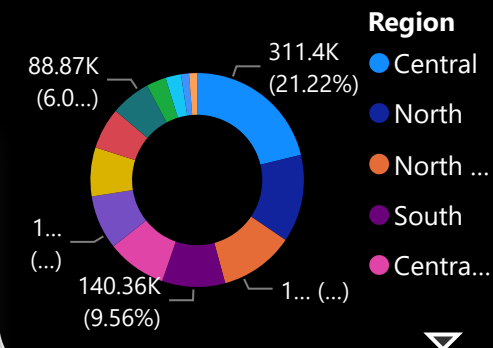
Sum of Sales

Region	Sum of Sales	Sum of Profit
Africa	783,773.21	88,871.6
Canada	66,928.17	17,817.3
Caribbean	324,280.86	34,571.3
Central	2,822,302.52	311,403.9
Central Asia	752,826.57	132,480.7
East	678,781.24	91,522.7
EMEA	806,161.31	43,897.9
North	1,248,165.60	194,597.9
North Asia	848,309.78	165,578.4
Oceania	1,100,184.61	120,089.7
South	1,600,907.04	140,355.7
Southeast Asia	884,423.17	17,852.3
Total	12,642,501.91	1,467,457.3

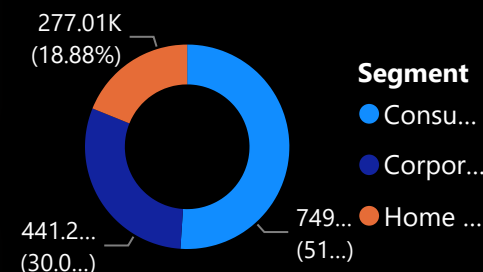
Profit by Day



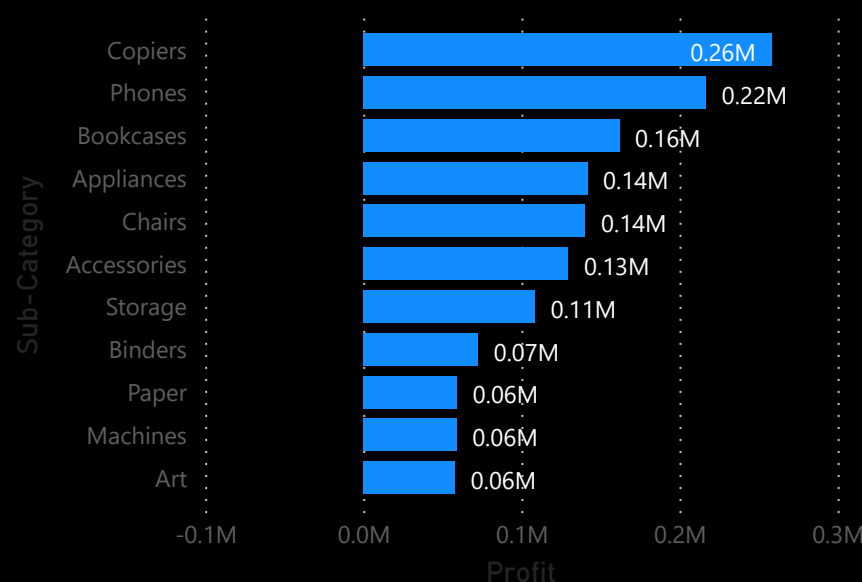
Profit by Region



Profit by Segment



Profit by Sub-Category



Profit by Category

