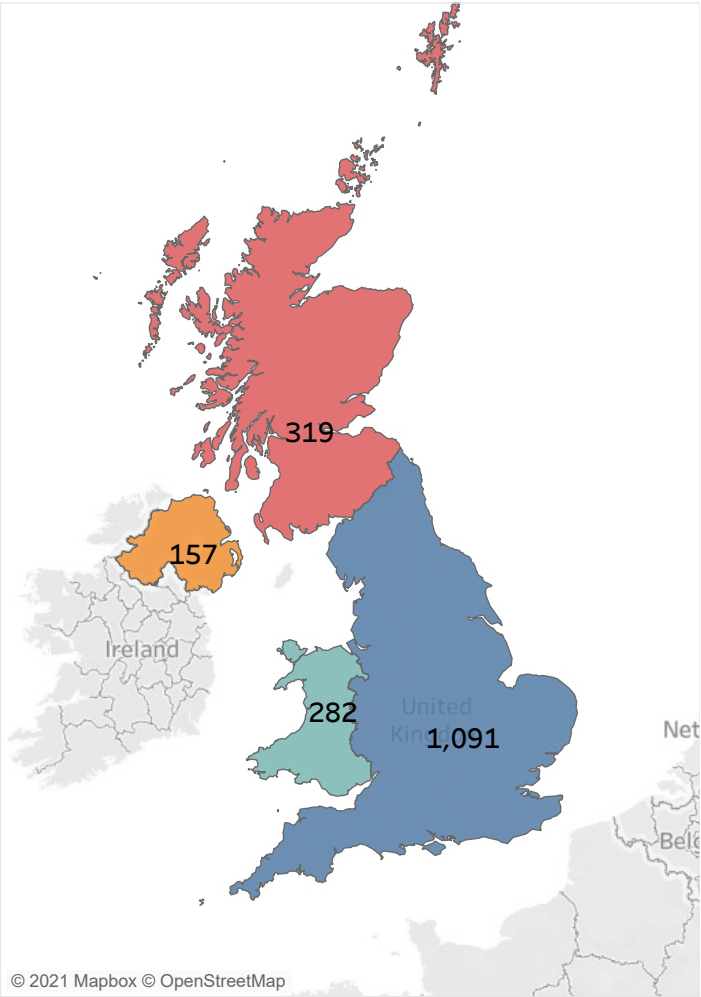
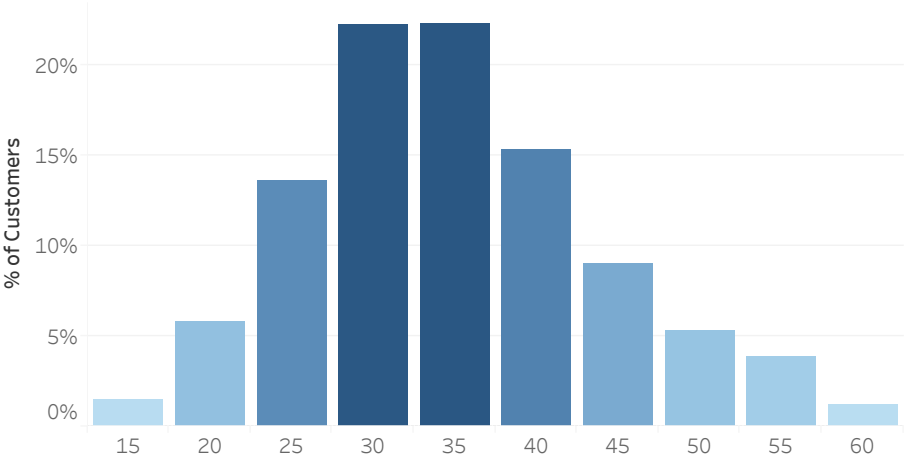


# UK Bank's Customer Dashboard

UK Map



Age Group



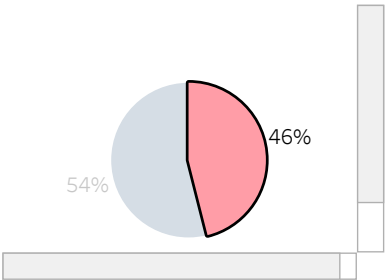
Region

- England
- Northern Ireland
- Scotland
- Wales

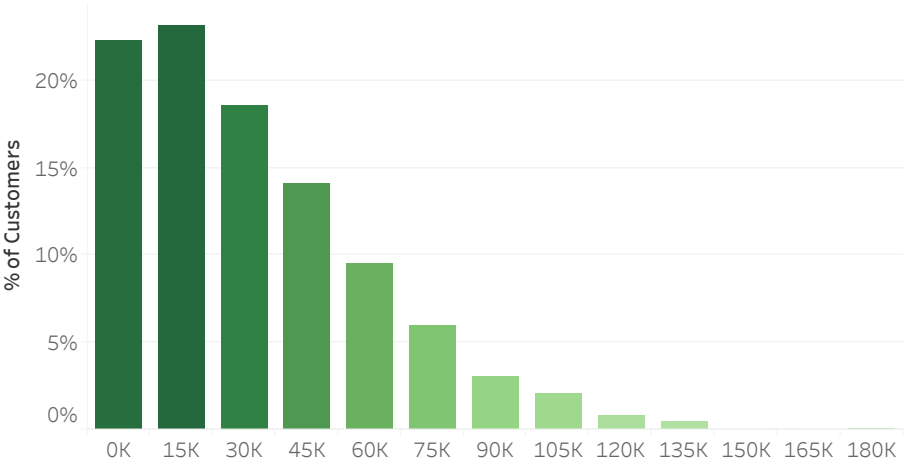
% of Total Count of P1-UK-Bank-Custo..  
1.24% 22.28%

Balance Group  
15,000


Gender



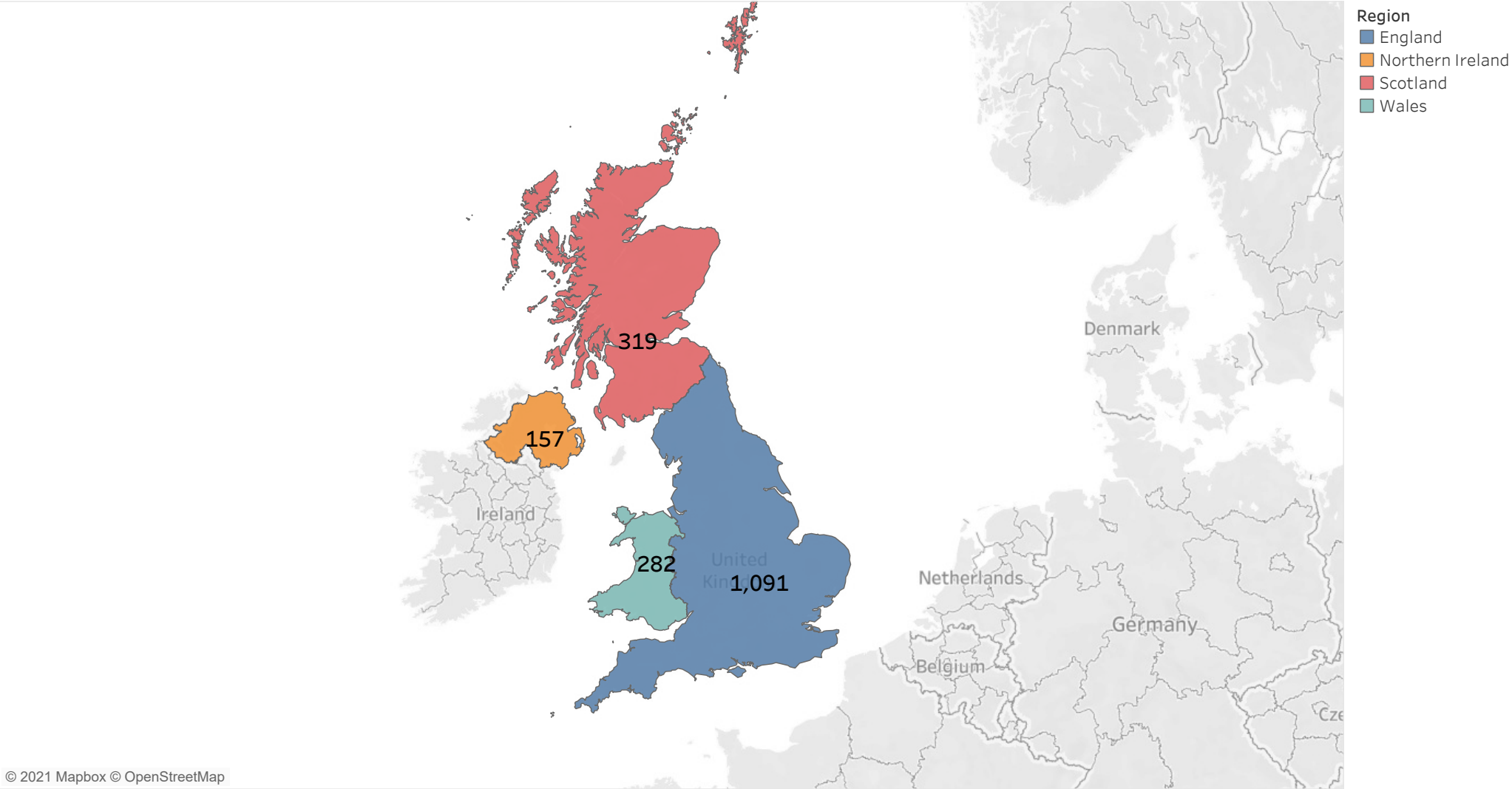
Balance



Tree Map

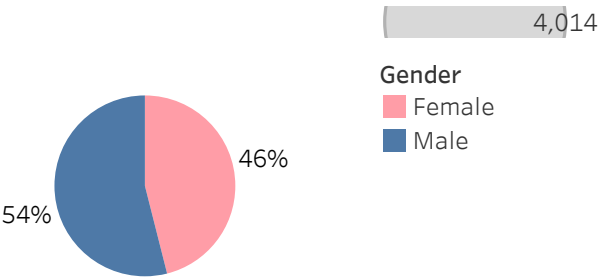


UK Map



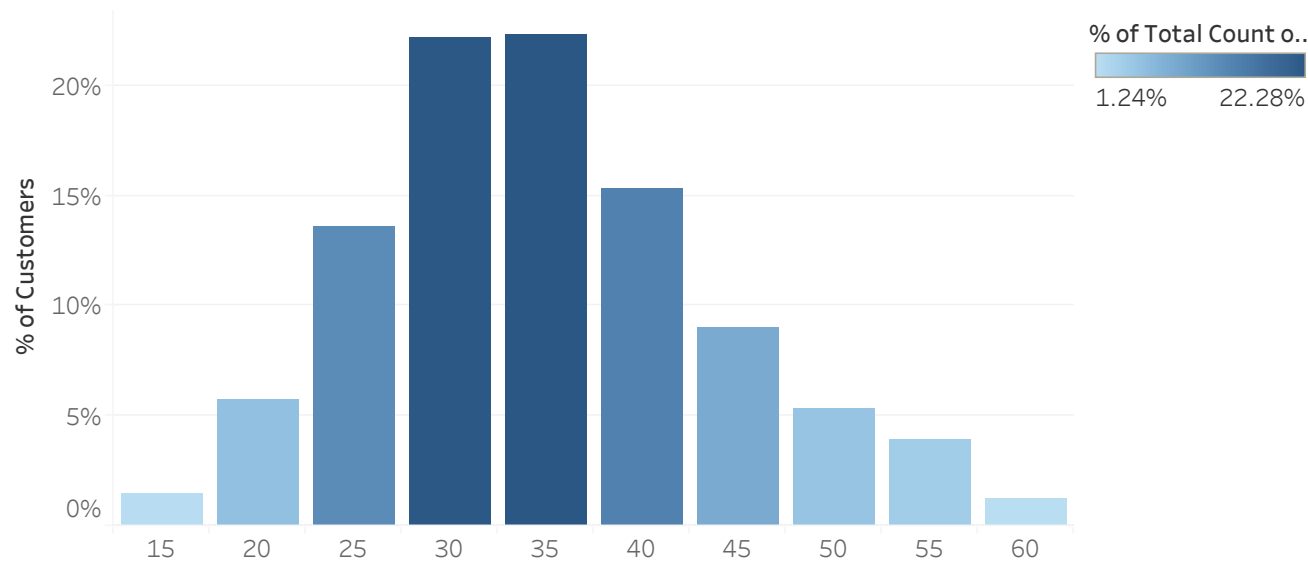
Map based on Longitude (generated) and Latitude (generated). Color shows details about Region. The marks are labeled by count of P1-UK-Bank-Customers.csv. The data is filtered on Action (Age (bin)), Action (Balance (bin)), Action (Job Classification) and Action (Gender). The Action (Age (bin)) filter keeps 10 members. The Action (Balance (bin)) filter keeps 13 members. The Action (Job Classification) filter keeps 3 members. The Action (Gender) filter keeps 1 member.

# Gender



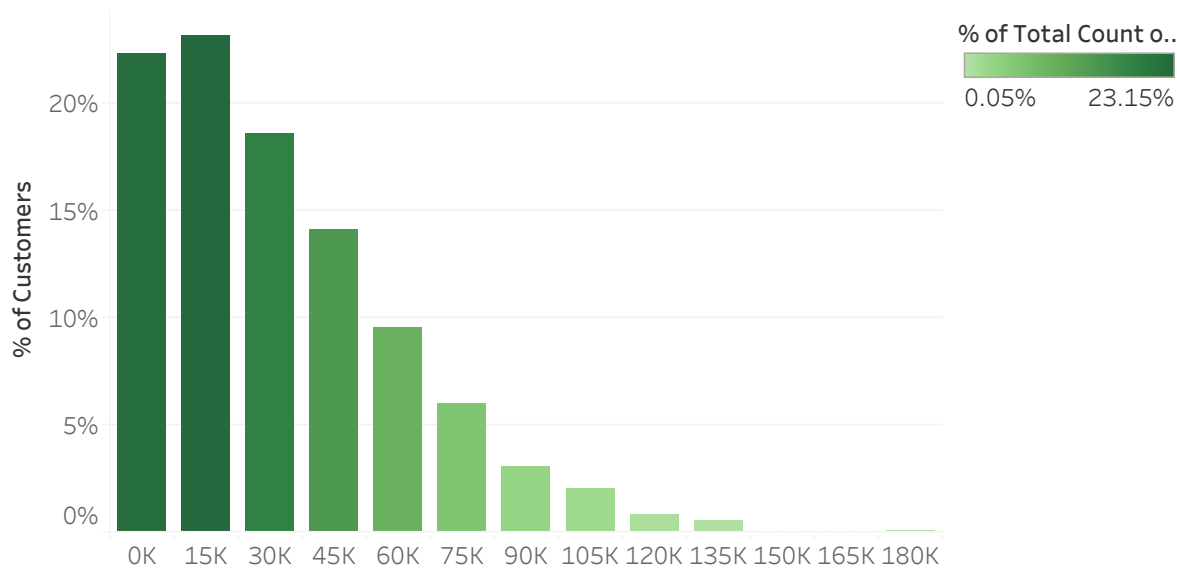
% of Total Count of  
P1-UK-Bank-Customers.csv. Color  
shows details about Gender. Size  
shows count of  
P1-UK-Bank-Customers.csv. The  
marks are labeled by % of Total Count  
of P1-UK-Bank-Customers.csv. The  
data is filtered on Action (Age (bin)),  
Action (Balance (bin)) and Action (Job  
Classification). The Action (Age (bin))  
filter keeps 10 members. The Action  
(Balance (bin)) filter keeps 13  
members. The Action (Job  
Classification) filter keeps 3 members.

Age Group



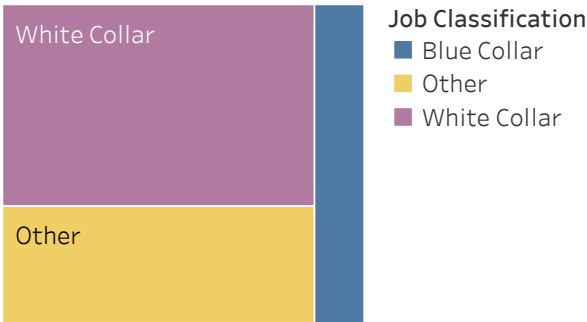
% of Total Count of P1-UK-Bank-Customers.csv for each Age (bin). Color shows % of Total Count of P1-UK-Bank-Customers.csv. The data is filtered on Action (Balance (bin)), Action (Job Classification) and Action (Gender). The Action (Balance (bin)) filter keeps 13 members. The Action (Job Classification) filter keeps 3 members. The Action (Gender) filter keeps 1 member.

# Balance



% of Total Count of P1-UK-Bank-Customers.csv for each Balance (bin). Color shows % of Total Count of P1-UK-Bank-Customers.csv. The data is filtered on Action (Age (bin)), Action (Job Classification) and Action (Gender). The Action (Age (bin)) filter keeps 10 members. The Action (Job Classification) filter keeps 3 members. The Action (Gender) filter keeps 1 member.

# Tree Map



Job Classification. Color shows details about Job Classification. Size shows count of P1-UK-Bank-Customers.csv. The marks are labeled by Job Classification. The data is filtered on Action (Age (bin)), Action (Balance (bin)) and Action (Gender). The Action (Age (bin)) filter keeps 10 members. The Action (Balance (bin)) filter keeps 13 members. The Action (Gender) filter keeps 1 member.