



ATLIQ MART SUPPLY CHAIN DASHBOARD

Select all	January	February	March	April	May	June	July	August	September	October	November	December
------------	---------	----------	-------	-------	-----	------	------	--------	-----------	---------	----------	----------

city

Select all

Ahmedabad

Surat

Vadodara

OT%

59.03%!

Goal: 0.86 (-31.43%)
2022

OTIF%

29.02%!

Goal: 0.66 (-55.97%)
2022

IF%

52.78%!

Goal: 0.77 (-31.02%)
2022

Split By Customers

customer_id	if%	OT%	OTIF%	LIFR%	VOFR%
789103	17.91%	74.97%	10.55%	29.89%	93.05%
789403	61.31%	74.08%	42.48%	76.03%	97.71%
789402	59.17%	74.00%	40.70%	75.80%	97.76%
789703	60.80%	73.70%	41.13%	75.88%	97.69%
789202	60.62%	73.07%	40.33%	74.73%	97.37%
789621	59.15%	73.05%	38.29%	75.52%	97.42%
789401	58.77%	72.84%	39.63%	75.05%	97.65%
789902	58.98%	72.69%	38.83%	75.72%	97.63%
789101	58.34%	72.59%	38.12%	74.42%	97.34%
789201	56.89%	72.58%	37.12%	74.74%	97.52%
789321	60.22%	72.41%	38.55%	75.64%	97.61%
789220	59.57%	72.34%	39.80%	75.69%	97.61%
789903	16.61%	72.20%	9.72%	29.74%	92.92%

Total Order

13.427M

order_qty

Total Delivered

12.969M

delivery qty

LIFR%

65.96%

LIFR%

VOFR%

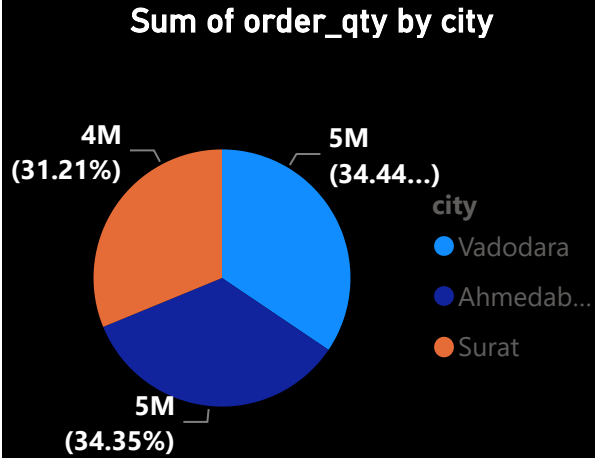
96.59%

VOFR%

Split By Cities

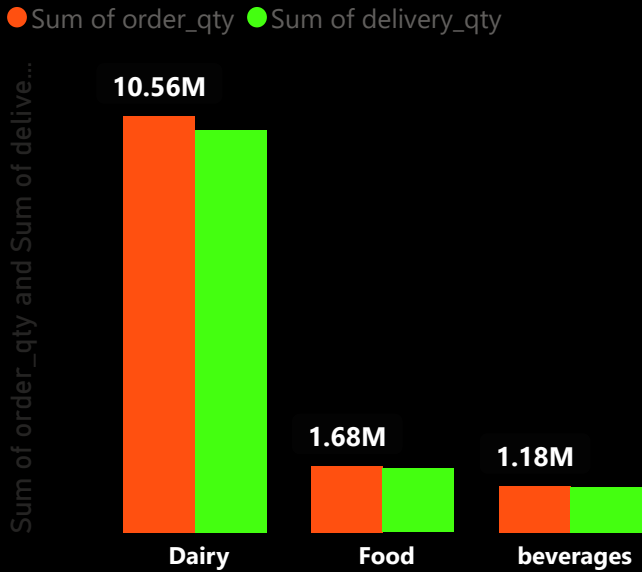
city	OT%	OT_avg	OTIF%	OTIF_avg	if%	IF_avg
Ahmedabad	58.16%	0.86	29.33%	0.67	54.20%	0.77
Surat	61.21%	0.86	30.07%	0.66	52.55%	0.77
Vadodara	57.98%	0.86	27.78%	0.65	51.56%	0.75
Total	59.03%	0.86	29.02%	0.66	52.78%	0.77

Delivery by Cities'



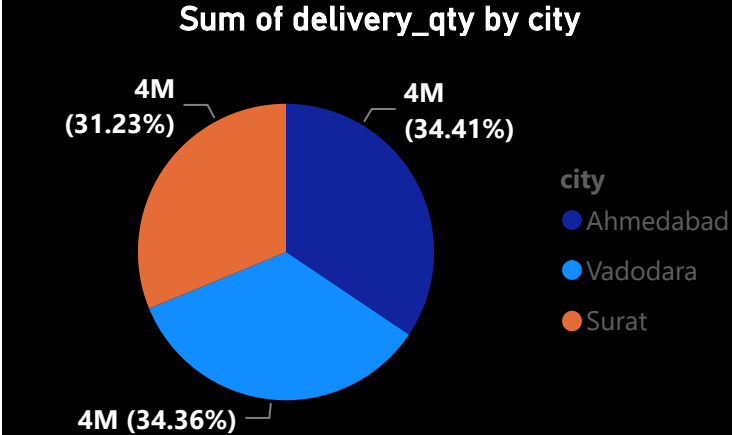
Delivery by Order

Sum of order_qty and Sum of delivery_qty by category

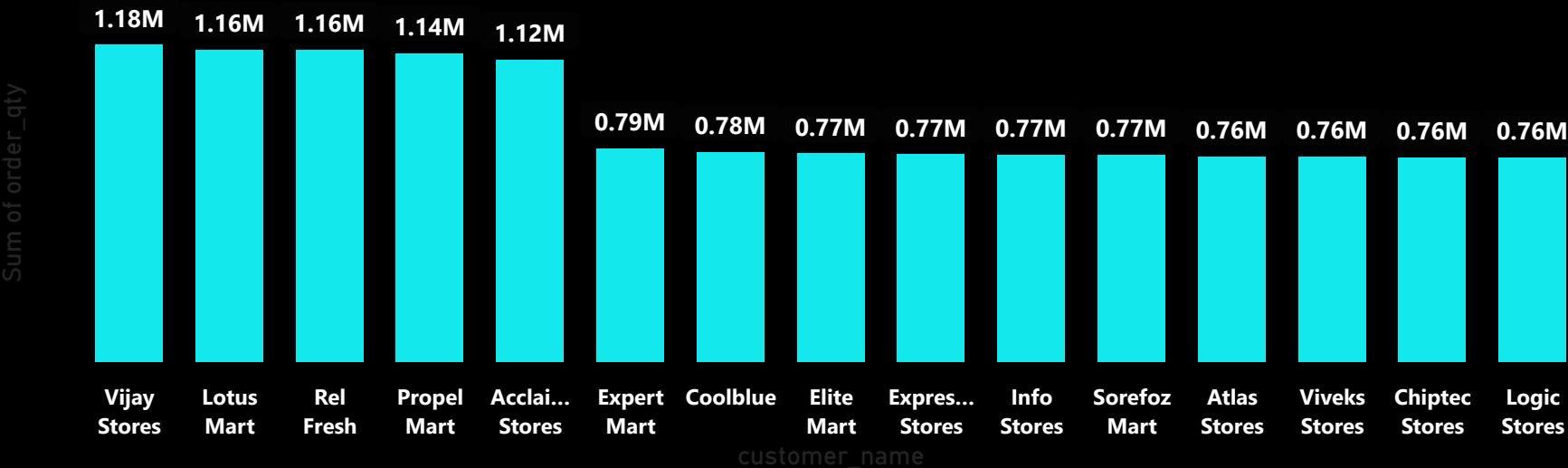


product_name	LIFR%	LIFR% by week_num	VOFR%	VOFR% by week_num
AM Tea 500	66.14%		96.52%	
AM Tea 250	65.16%		96.52%	
AM Tea 100	65.32%		96.59%	
AM Milk 500	67.51%		96.71%	
AM Milk 250	65.91%		96.61%	
AM Milk 100	65.55%		96.54%	
AM Ghee 250	65.25%		96.53%	
AM Ghee 150	66.72%		96.69%	
AM Ghee 100	65.75%		96.50%	
Total	65.96%		96.59%	

Orders by Cities'



Sum of order_qty by customer_name



city

Select all

Ahmedabad

Surat

Vadodara

Total Delivered

12.969M

Sum of delivery_qty

Total Order

13.427M

Sum of order_qty

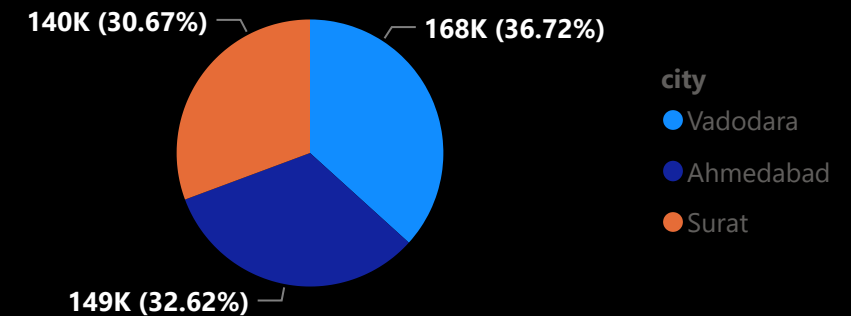
Total Not Order

457.77...


Sum of not_delivered

Not Delivered by Cities'

Sum of not_delivered by city



Sum of order_qty by product_name



Sum of order_qty

Sum of order_qty and Sum of delivery_qty by Month

