

Sales Dashboard



Brand

All

Product Name

All



Category

Baby Care

Bakery, Cakes & Dairy

Beauty & Hygiene

Beverages

Cleaning & Household

Foodgrains, Oil & Masala

Fruits & Vegetables

Gourmet & World Food

Kitchen, Garden & Pets

Snacks & Branded Foods

14.72K

Total_Sales

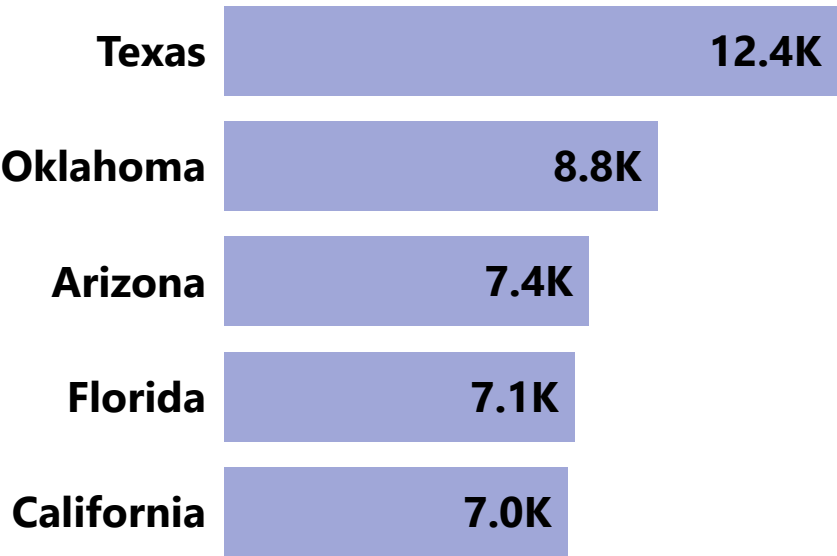
93.36K

Total_Revenue

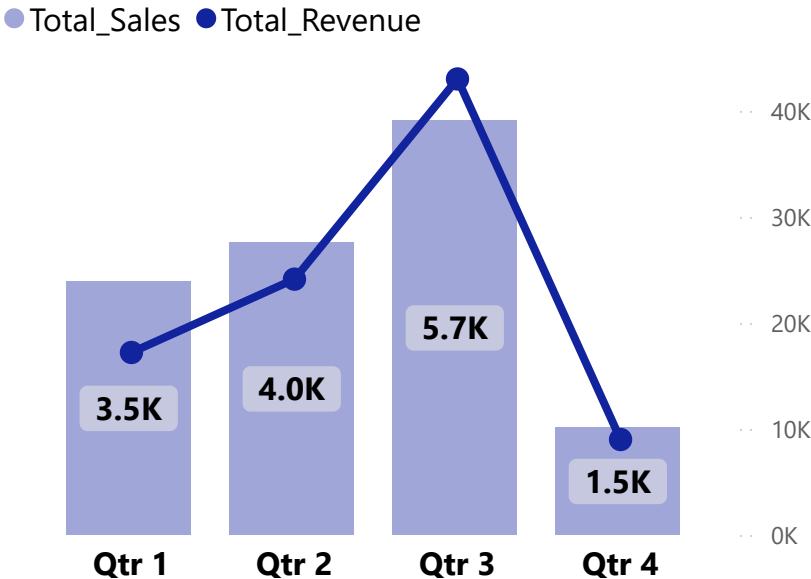
13.34K

Total_Sales_Quantity

#Total Revenue By State



#Total Sales and Total Revenue By Quarter



Sales Dashboard



Brand

All

Product Name

All



Category

Baby Care

Bakery, Cakes & Dairy

Beauty & Hygiene

Beverages

Cleaning & Household

Foodgrains, Oil & Masala

Fruits & Vegetables

Gourmet & World Food

Kitchen, Garden & Pets

Snacks & Branded Foods

10K

Total_Discount

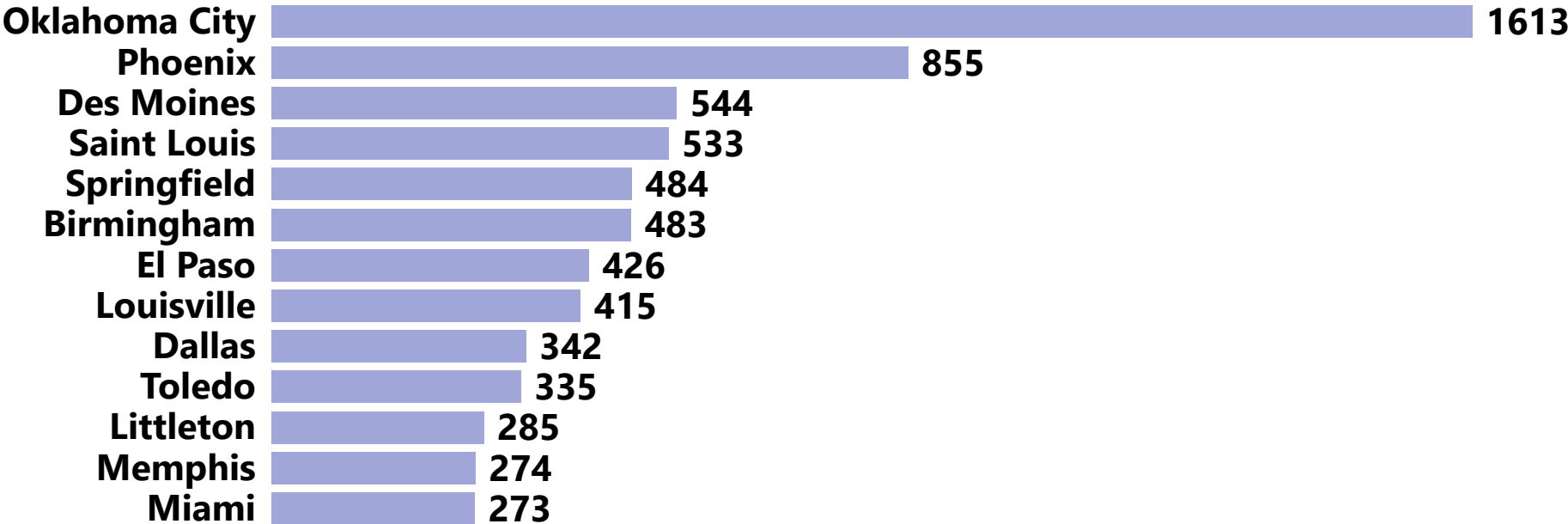
15K

Sales_without_Discount

83.75K

Revenue_(after Discount)

#Total Sales By City



Sales Dashboard



Brand

All

Product Name

All

Category

Baby Care

Bakery, Cakes & Dairy

Beauty & Hygiene

Beverages

Cleaning & Household

Foodgrains, Oil & Masala

Fruits & Vegetables

Gourmet & World Food

Kitchen, Garden & Pets

Snacks & Branded Foods

Total Sales & MAX Sales By City

10.00✓

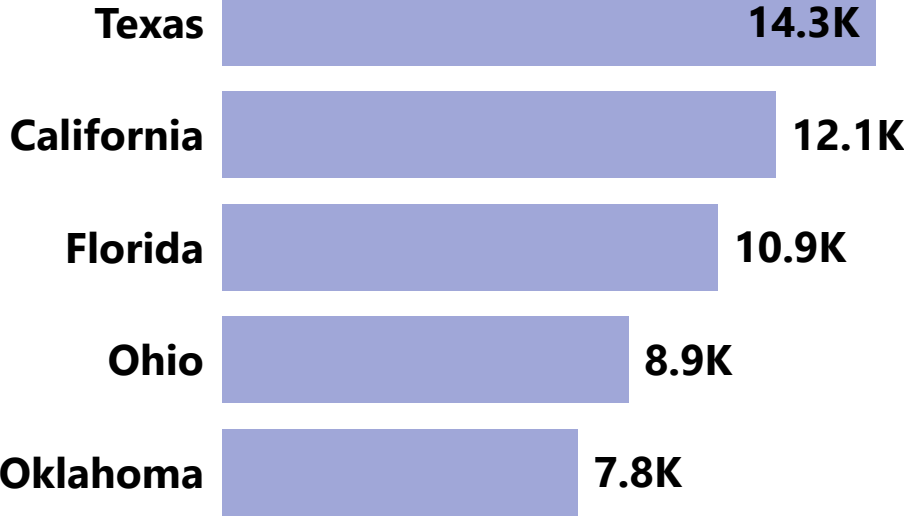
Goal: 3.00 (+233.33%)
Young America

Total Revenue & Min Revenue By City

34.00✓

Goal: 0.00
Young America

#Total Delivery Delay By State



#Total Sales By State

