

# HR DASHBOARD

## FULL INSIGHT

Total Employee

1470



Male

882



Male: 60%

Female

588



Female: 40%

Pending For Promotion

72



Pending Promotion: 5%

Not Pending For Promotion

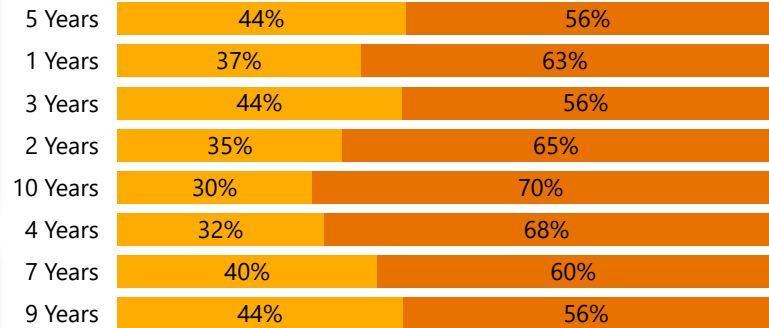
1398



Not Pending Promotion: 95%

Employee by Service Year & Gender

Gender ● Female ● Male



Retrenched

117



Retrench: 8%

On Service

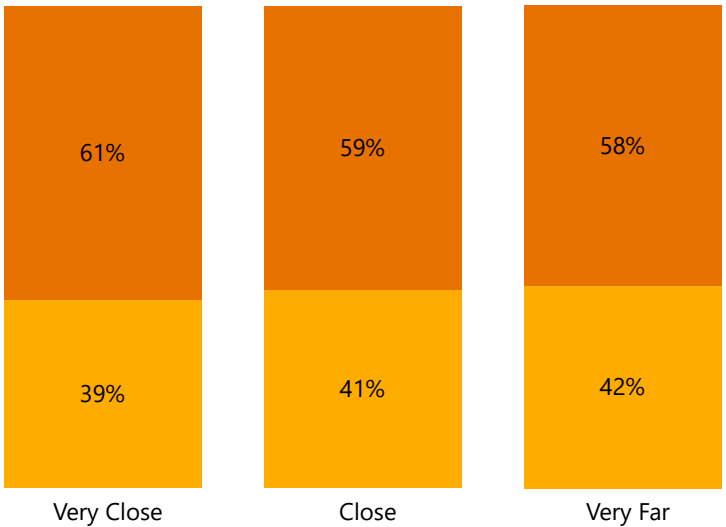
1353



On Service: 92%

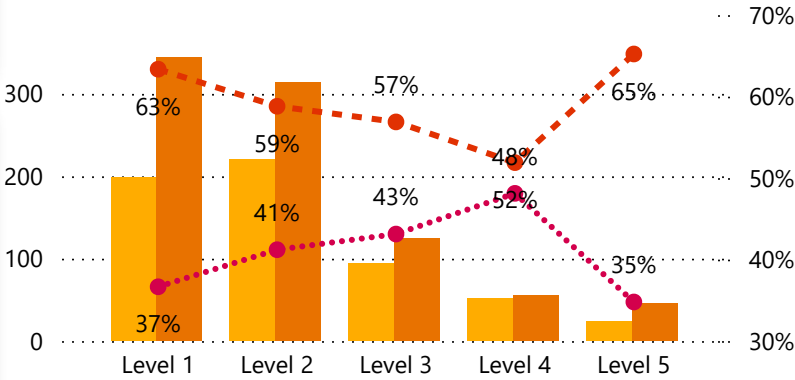
Employee by Distance & Gender

Gender ● Female ● Male



Total Employee Male & Female By Job Level

Gender ● Female ● Male ● %Of Male ● %Of Female



Page Navigation

HR Manager (1/2)

HR Manager (2/2)

# HR DASHBOARD

## FULL INSIGHT

Total Employee

1470



Male

882



Male: 60%

Female

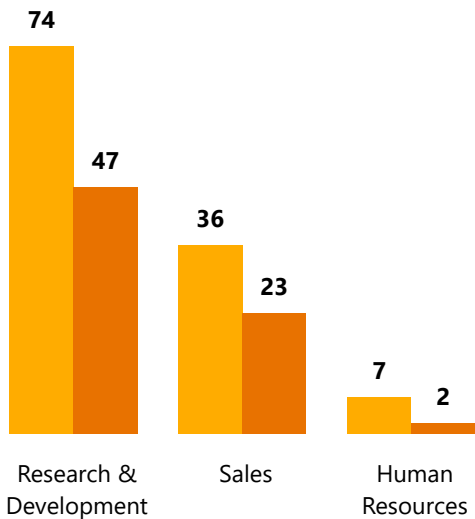
588



Female: 40%

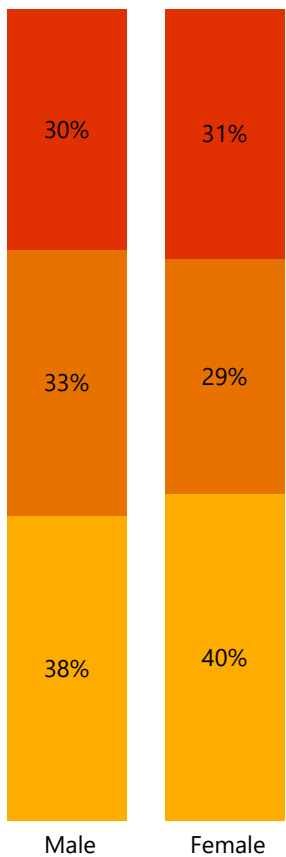
### Retrenched and Pending for Promotion by Department

● Retrenched ● Pending for Promotion



### Employee by Job Satisfaction Rating & Gender

Job Sati... ● High ● Low ● Median



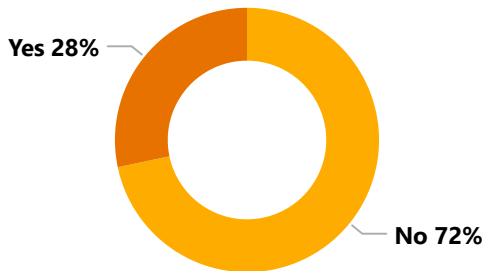
Job Role	Total Employee	Pending for Promotion	Retrenched
Manager	102	22	44
Healthcare Representative	131	16	13
Sales Executive	326	16	20
Research Director	80	8	20
Manufacturing Director	145	4	9
Laboratory Technician	259	3	5
Research Scientist	292	3	5
Human Resources	52	0	1
Sales Representative	83	0	0
Total	1470	72	117

### Page Navigation

HR Manager (1/2)

HR Manager (2/2)

### Employee by OverTime



### Employee by Performance Rating

