

Story Layout

New story point

Blank

Duplicate

- Sheet 1
- Sheet 2
- Sheet 3
- Sheet 4
- Dashboard 1
- Sheet 5

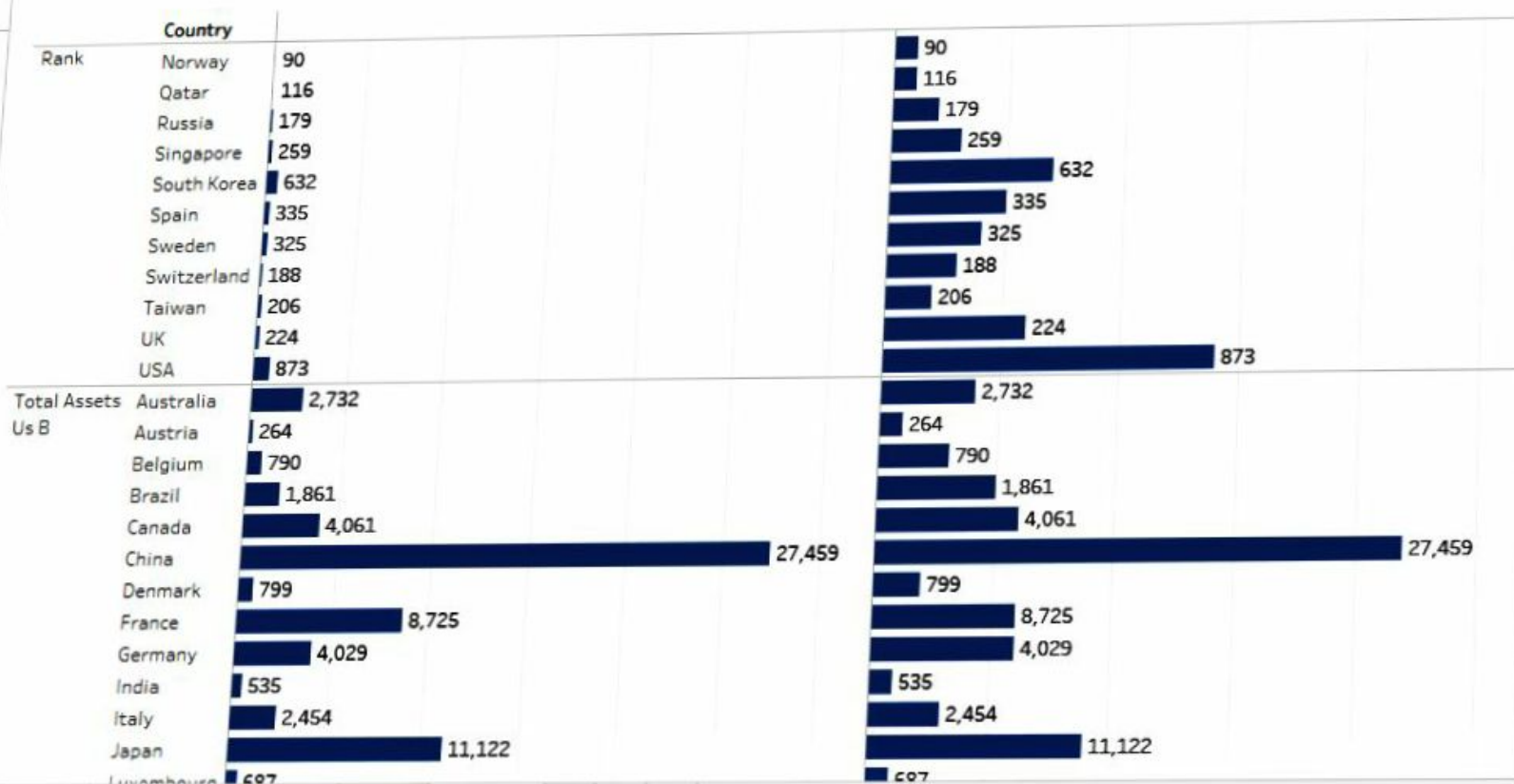
A Drag to add text

☒ Show title

Size

Story (1016 x 964)

- Top Banks According Rank and Assets
- Top Banks According to Country Based on Total Assets
- Top 10 Countries with Assets Proportion
- Country with Total Assets using Funnel Chart in Increasing
- Total Assets Analysis According to Year and Quarter**





Story Layout

New story point

Blank

Duplicate

- Sheet 1
- Sheet 2
- Sheet 3
- Sheet 4
- Dashboard 1
- Sheet 5

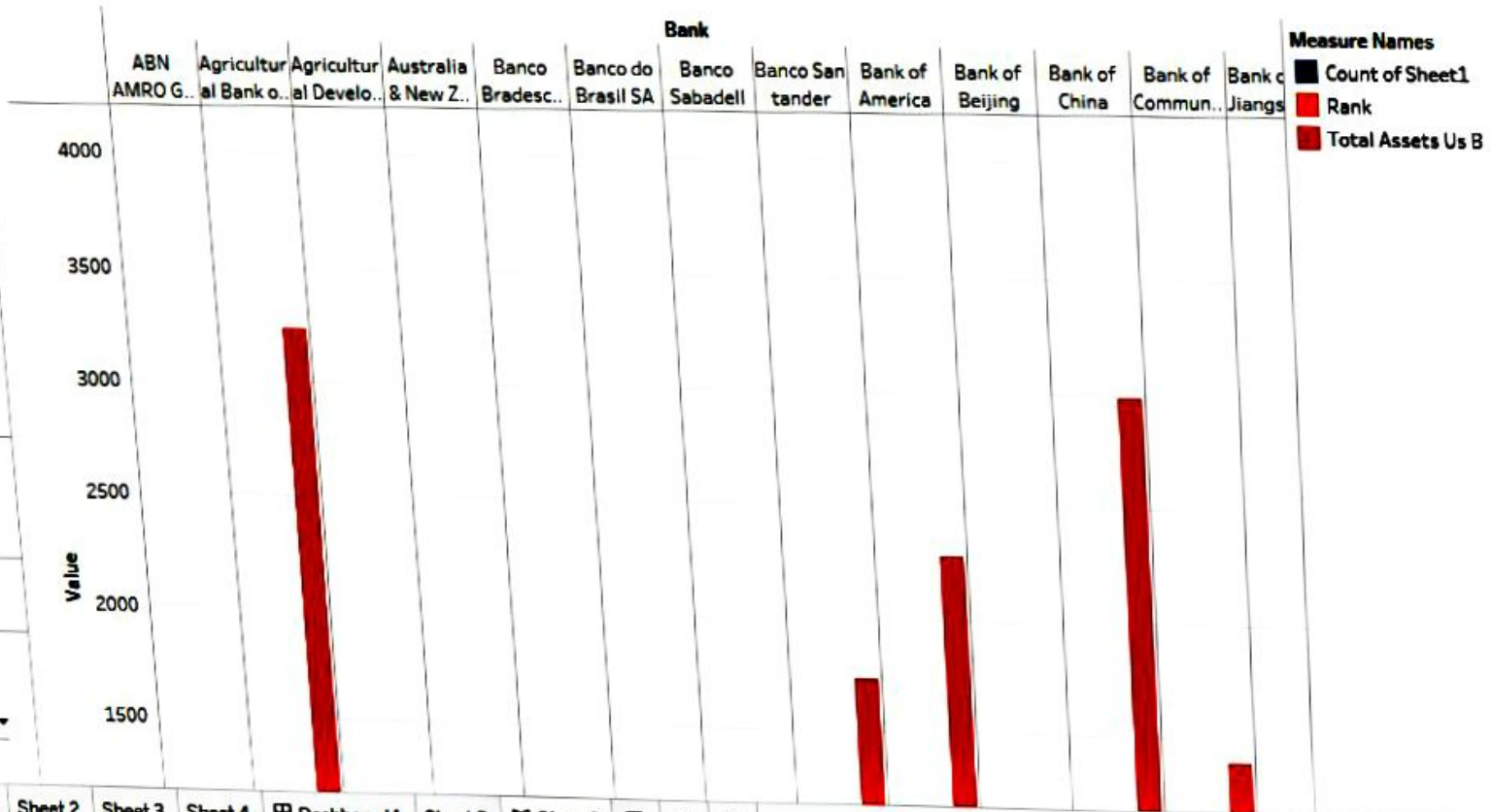
Drag to add text

Show title

Size

Story (1016 x 964)

- Top Banks According Rank and Assets
- Top Banks According to Country Based on Total Assets
- Top 10 Countries with Assets Proportion
- Country with Total Assets using Funnel Chart in Increasing**
- Total Assets Analysis According to Year and Quarter



Data Source

Sheet 1

Sheet 2

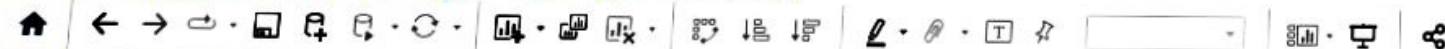
Sheet 3

Sheet 4

Dashboard 1

Sheet 5

Story 2



Story Layout

New story point

Blank

Duplicate

- Sheet 1
- Sheet 2
- Sheet 3
- Sheet 4
- Dashboard 1
- Sheet 5


A Drag to add text

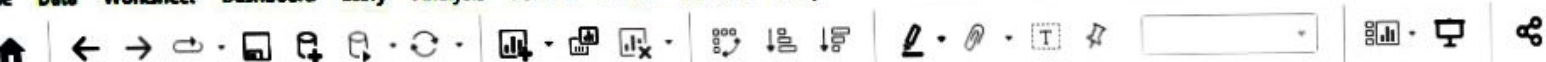
☒ Show title

Size

Story (1016 x 964)

- Top Banks According Rank and Assets
- Top Banks According to Country Based on Total Assets
- Top 10 Countries with Assets Proportion**
- Country with Total Assets using Funnel Chart in Increasing
- Total Assets Analysis According to Year and Quarter





Story Layout <

New story point

Blank

Duplicate

- Sheet 1
- Sheet 2
- Sheet 3
- Sheet 4
- Dashboard 1
- Sheet 5

A Drag to add text

☒ Show title

Size

Story (1016 x 964)

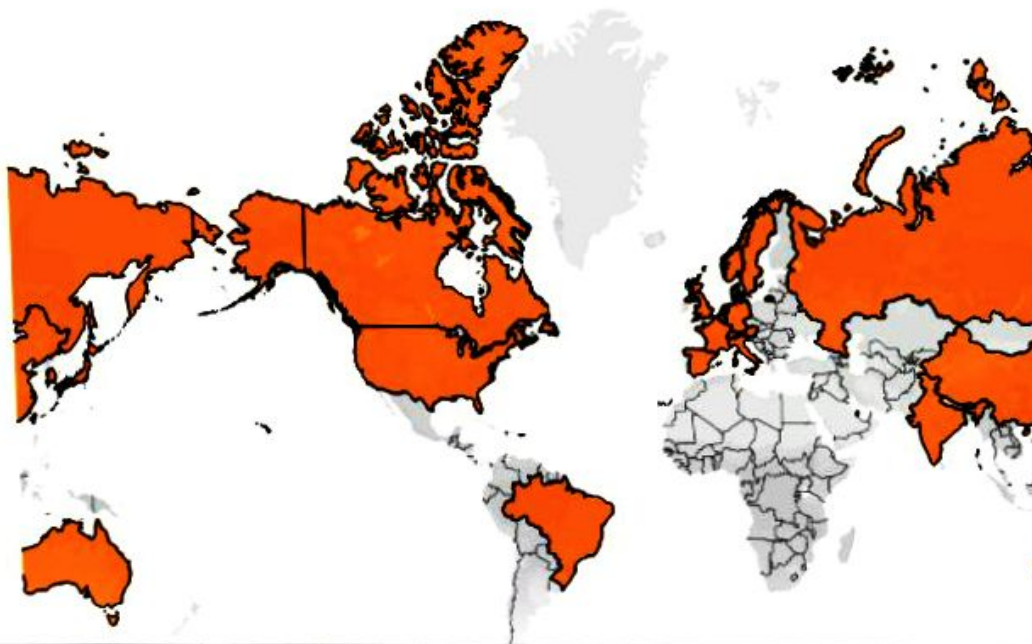
< Top Banks According
Rank and Assets

**Top Banks According
to Country Based on
Total Assets**

Top 10 Countries with
Assets Proportion

Country with Total
Assets using Funnel
Chart in Increasing

Total Assets Analysis
According to Year and
Quarter >



Data Source Sheet 1 Sheet 2 Sheet 3 Sheet 4 Dashboard 1 Sheet 5 Story 2

