

# HR Analytics Dashboard



Total Employee's

1470



Attrition Count

237



Attrition Rate

16.1%



Active Employee's

1233



Average Age

37

Gender

Female

Male

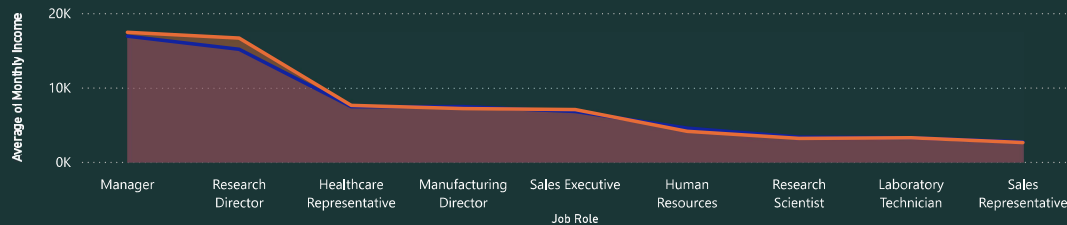
Divorced

Married

Single

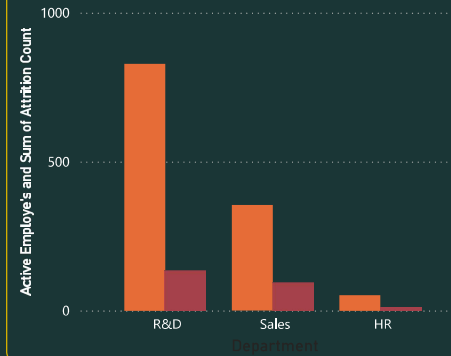
Average of Monthly Income by Job Role and Gender

Gender ● Female ● Male

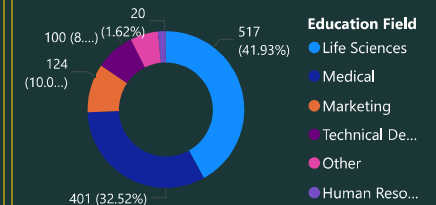


Active Employee's and Sum of Attrition Count by Department

Add Legend ... ● Active Employee's ● Sum of Attrition Count

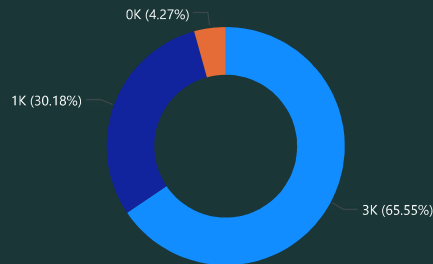


Active Employee's by Education Field

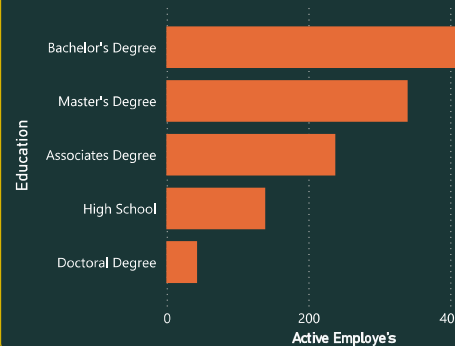


Sum of Performance Rating by Department

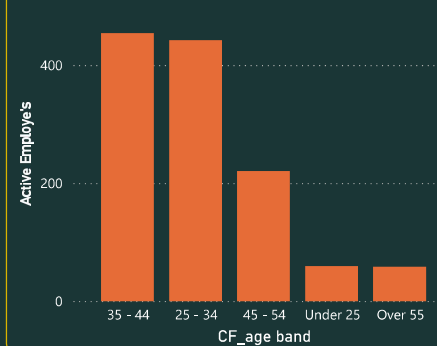
Department ● R&D ● Sales ● HR



Active Employee's by Education



Active Employee's by CF\_age band



Job Role	1	2	3	4	Total
Sales Representative	5	11	18	16	50
Sales Executive	53	45	73	98	269
Research Scientist	41	43	75	86	245
Research Director	15	15	26	22	78
Manufacturing Director	24	30	45	36	135
Manager	20	19	26	32	97
Laboratory Technician	36	40	54	67	197
Human Resources	5	14	10	11	40
Healthcare Representative	24	17	42	39	122
Total	223	234	369	407	1233