

# Credit Card Transaction Report

Q4

Q3

Q2

Q1

F

M

Week\_Start\_Date

All

Revenue

57M

Trans-Amount

46M

Interest Earned

7.98M

Trans-Vol

667K

Low

Med

High


Gold

Silver

Blue

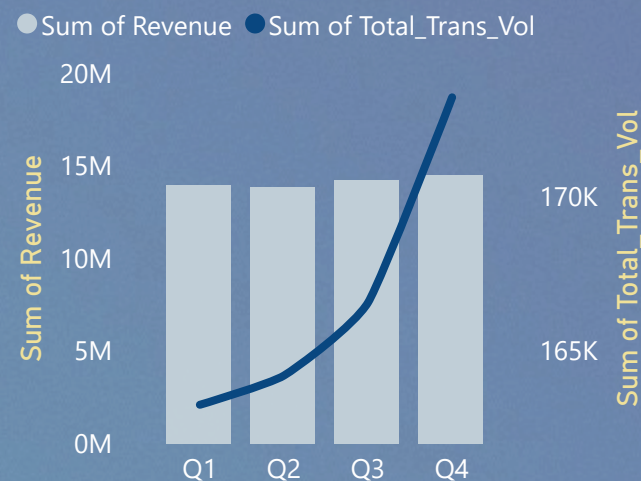
Platinum

## Revenue By Trans Mode

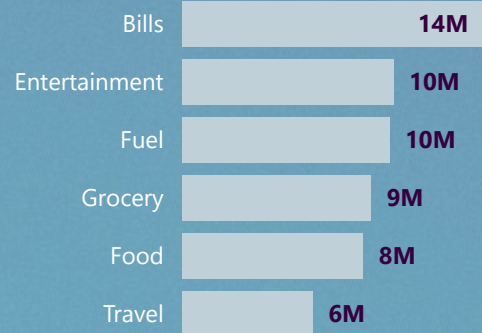


Card_Category	Sum of Revenue	Sum of Total_Trans_Amt	Sum of Interest_Earned
Blue	47188612	37840749	6614172.62
Silver	5659109	4647596	821922.98
Gold	2533682	2091362	384755.16
Platinum	1135608	953314	161629.05
Total	56517011	45533021	7982479.81


## QTR Revenue and Trans Value



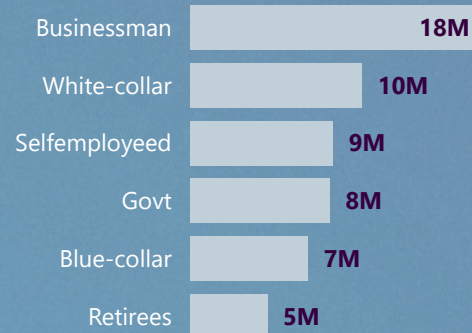
## Revenue By Expenditure



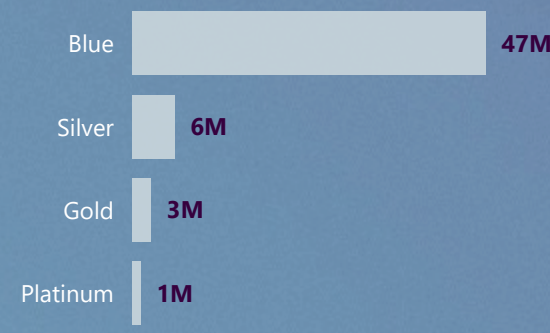
## Revenue By Education



## Revenue By Customer



## Revenue By Card Type





# Credit Card Customer Report

Q4

Q3

Q2

Q1

F

M

Week\_Start\_Date

All

Revenue

57M

Income

588M

Interest Earned

7.98M

CSS

3.19

Swipe

Online

Chip

Gold

Silver

Blue

Platinum

M

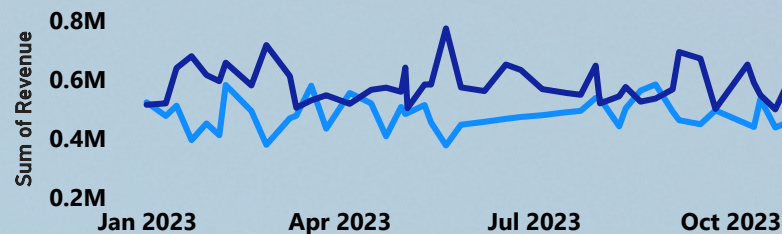
31M

F

26M

## Revenue by Week

Gender ● F ● M



## Revenue by Age Group


Gender ● F ● M



Customer_Job	Sum of Revenue	Sum of Interest_Earned	Sum of Income
Businessman	17697472	2584604.01	190350431
White-collar	10283124	1464690.92	105618475
Selfemployeed	8542826	1141510.40	77659931
Govt	8335534	1182230.84	90834727
Blue-collar	7040606	967751.42	73516911
Retirees	4617448	641692.22	49619308
Total	56517011	7982479.81	587599783

## Revenue By Income Group

Gender ● F ● M



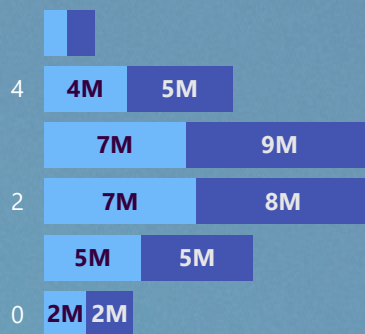
## Revenue By Marital Status

Gender ● F ● M



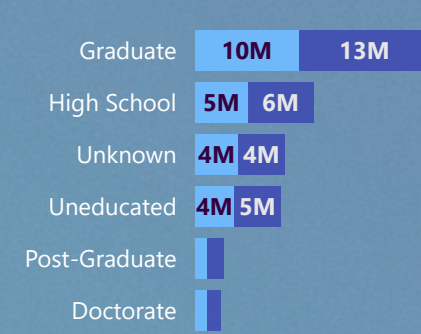
## Revenue By Dependent

Gender ● F ● M



## Revenue By Education

Gender ● F ● M



## Revenue By Top 5 States

Gender ● F ● M

