



# Formação Power BI Analyst

Desafio de Projeto da DIO

## Sales Report

Selecione a

04/09/2013



01/12/2014



114,24 Mi

Total de Vendas

1,08 Mi

Unidades Vendidas

8,96 Mi

Soma de Discounts

8,96 Mi

Soma de Discounts

98,11 Mi

Soma de COGS

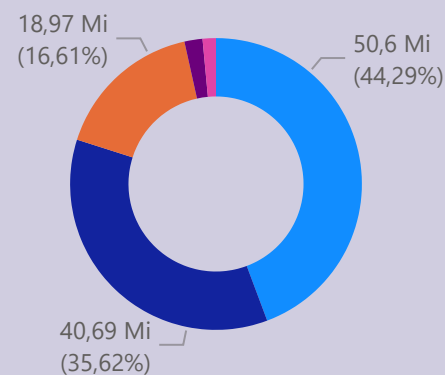
### Soma de Sales por Mês



### Sales x Segmento - pie

Bar Chart

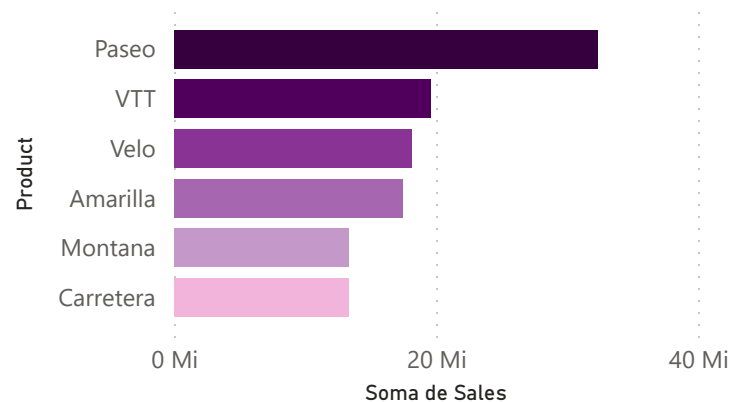
Pie Chart



#### Segment

- Government
- Small Business
- Enterprise
- Midmarket
- Channel Part...


### Sales x Produto



### Sales x Country

Tremap...

Map Chart



# Report de Lucro Detalhado

Selecione a

11/09/2013



01/12/2014



Ano



2013

Country



**Soma de Profit**  
16.130.099,23

**2013**

3.114.861,48

**2014**

13.015.237,75

Canada  
708.314,57

France  
635.409,58

Germany  
919.691,31

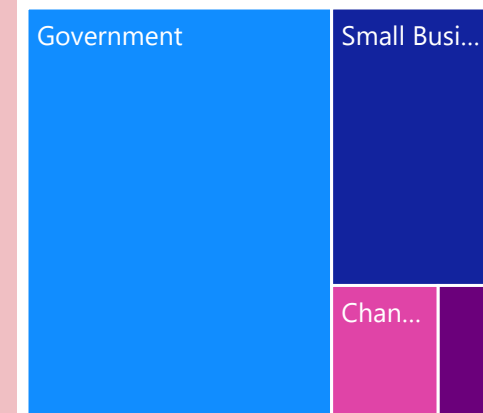
Mexico  
480.521,06

United States of Ameri...  
370.924,96

Soma de Profit por Sale Price

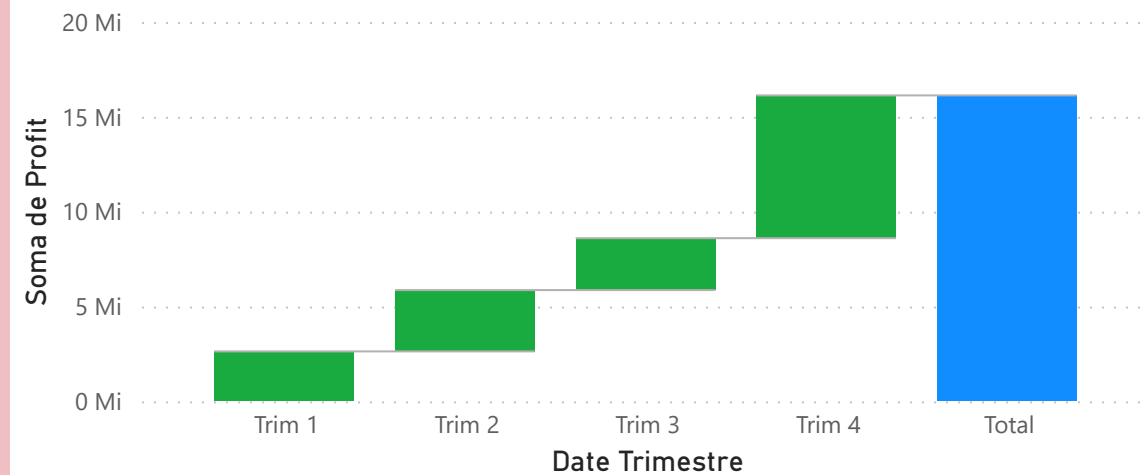


Soma de Profit por Segment



Soma de Profit por Trimestre

● Aumentar ● Diminuir ● Total





# Report de Descontos Detalhado

Selecione a  
data

13/09/2013

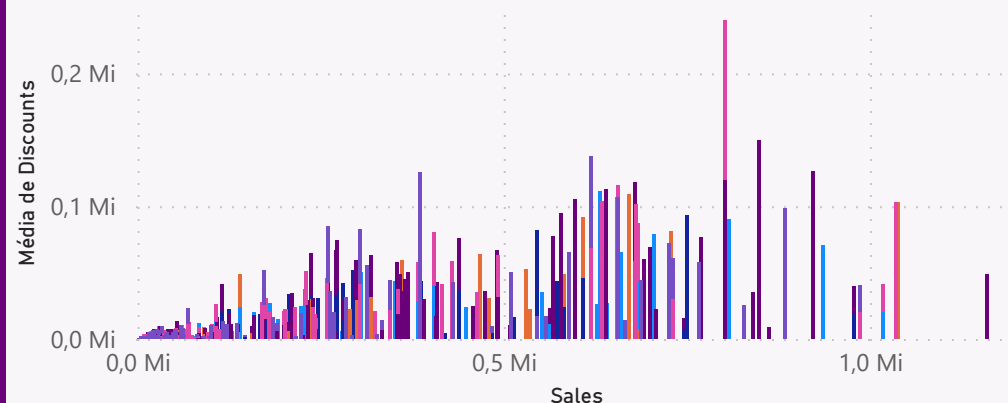
01/12/2014

## Contagem de Country por Discounts e Sales

0,00		199,50	328,23	405,65	556,15	629,16	85...	87...	94...
8001	9225	3790,5	3318,77	7707,35	7388,85	9856,84			
4404		226,80	396,36	463,20	589,26	639,60	98...	4981	63...
5840	6...	2293,2	4007,64	4168,8	9231,74	4280,4	1.082,90		
91,92		274,40	402,60	482,00	623,04	801,00	1.645,20		
		1685,6	9662,4	4338	5040,96	4539			

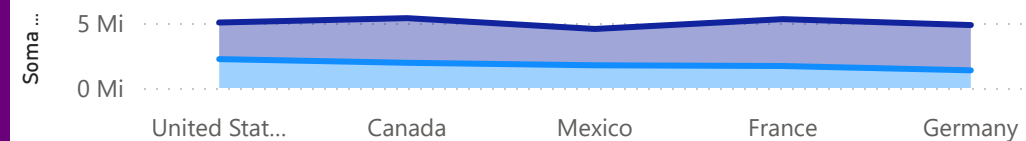
## Média de Discounts por Sales e Product

Product Amarilla Carretera Montana Paseo Velo VTT



## Soma de Discounts e Soma de Profit por Country

Soma de Discounts Soma de Profit



## Soma de Discounts por Trimestre e Sale Price

