DASHBOARD

Sales Management Dashboard

Main Menu

Home

Products

Filter by Year

2021

2023

2022

2024

Important Links

LinkedIn

GitHub

Contact me


Welcome Back, Sajid Shaikh 🙌



Total Revenue

180.16K


+6.05% Since last week



Avg. Transaction (Sales)

900.82


-10.87% Since last week

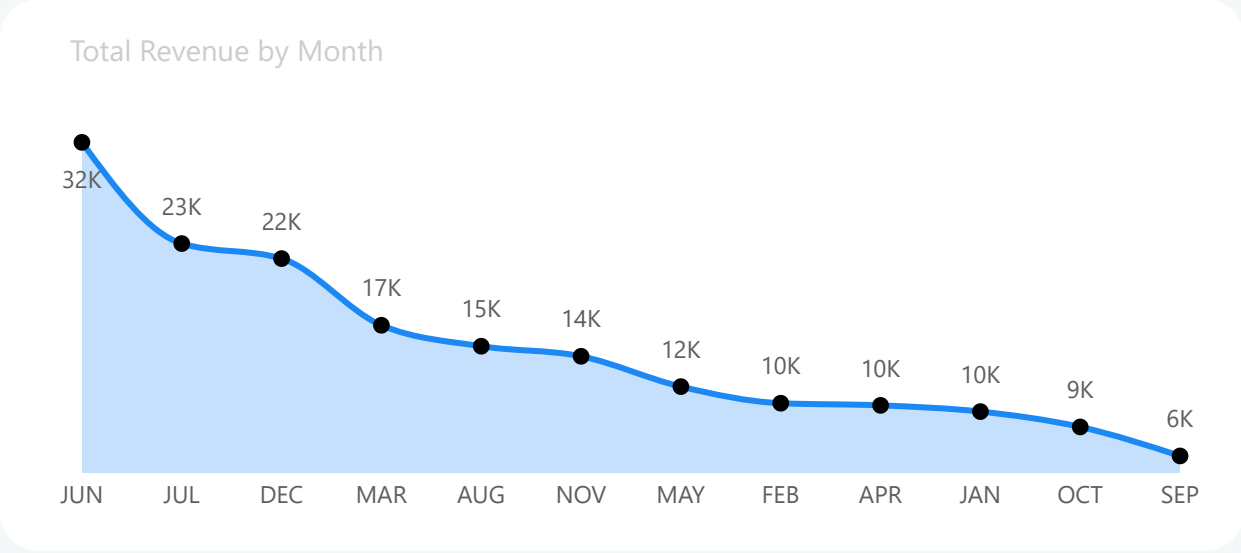
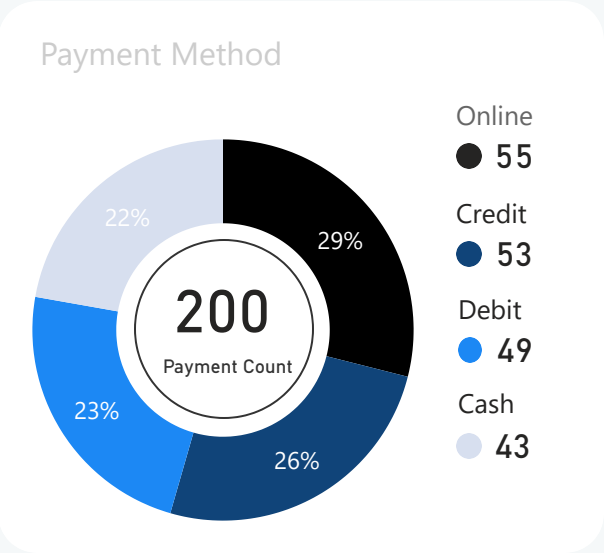


Avg. Discount Percentage

32

+3.29% Since last week





Category	Quarter	Total Price	Total Quantity	Total Amount	Store Location	Avg. Discount	Month Name	PaymentMethod
Electronics	Qtr 1	306.71	0	0.00	Chicago	0.00	FEB	Credit
Electronics	Qtr 1	296.57	4	1,186.28	Chicago	50.00	FEB	Online
Electronics	Qtr 1	340.49	0	0.00	Chicago	0.00	JAN	Cash
Electronics	Qtr 1	162.44	5	812.20	Chicago	50.00	MAR	Debit
Electronics	Qtr 2	240.92	1	240.92	Chicago	15.00	APR	Online
Electronics	Qtr 2	185.89	5	929.45	Chicago	50.00	JUN	Credit
Electronics	Qtr 2	476.84	4	1,907.36	Chicago	50.00	MAY	Cash

Main Menu

Home

Products

Filter by Year

2021

2023

2022

2024

Important Links

LinkedIn

GitHub

Contact me

Welcome Back, Sajid Shaikh 🙌



Total Revenue

52.17K

+6.05% Since last week



Avg. Transaction (Sales)

745.36

-10.87% Since last week



Avg. Discount Percentage

31

+3.29% Since last week



Detailed Total Amount by Product each year

