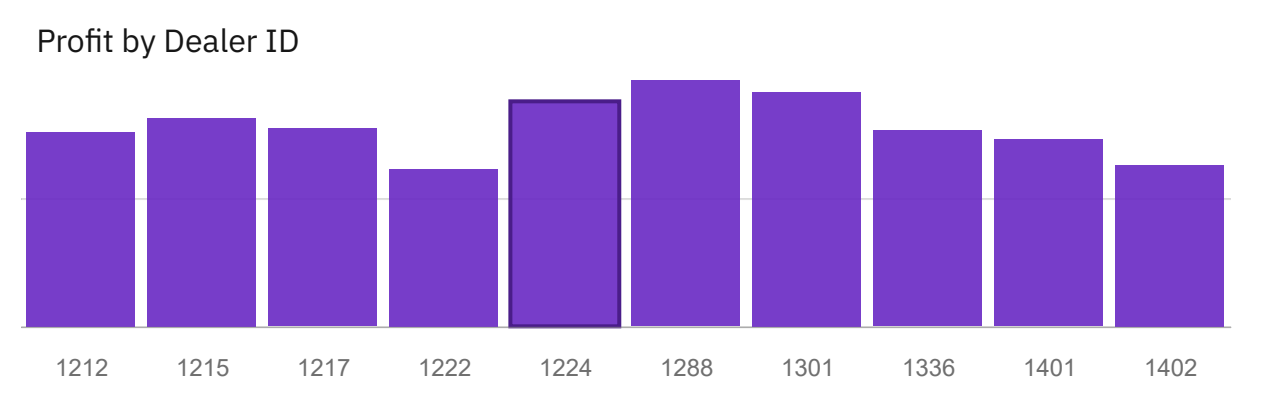
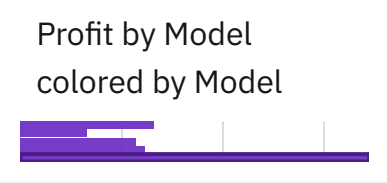


sales

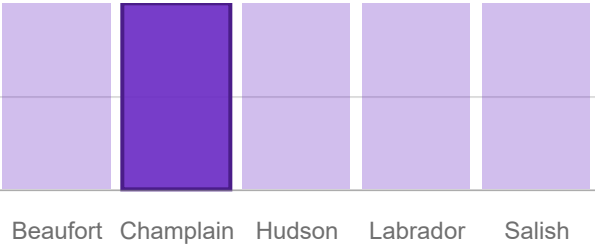
AVG Quan. Sold	Quantity Sold	Profit
19.373	58118	78252816.25
Quantity Sold	Quantity Sold	Profit



service

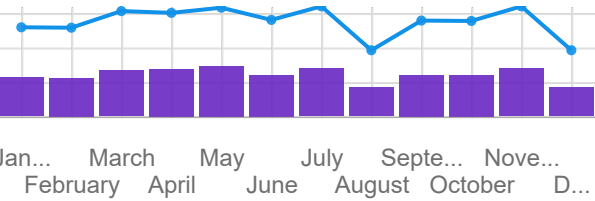
of Recalls by Model

1



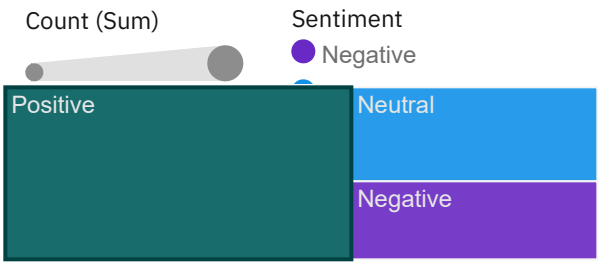
Profit and Quantity Sold by Month

3



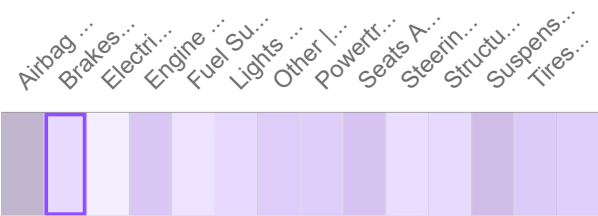
Count for Sentiment hierarchy

2



Affected System, Model, # of Recalls

4



Filter(s) applied to the visualization(s) on the previous page:**Widget 1**

Model Includes: Champlain

Widget 2

Sentiment Includes: Negative, Neutral, Positive

Widget 3

Model Includes: Champlain

Widget 4

Model Includes: Champlain

