

Uid- 21MCA2863

Name -Shailesh yadav

File-Readme.md

Ambition Pvt Ltd. web pages

i created a login webpage, logout web page, and contact us web page using PHP , HTML, CSS, MYSQL.

Appendix

Any additional information goes here

Color Reference

Color	Hex	
-----	-----	
Example Color	![#0a192f](https://via.placeholder.com/10/0a192f?text=+)	#0a192f
Example Color	![#f8f8f8](https://via.placeholder.com/10/f8f8f8?text=+)	#f8f8f8
Example Color	![#00b48a](https://via.placeholder.com/10/00b48a?text=+)	#00b48a
Example Color	![#00d1a0](https://via.placeholder.com/10/00d1a0?text=+)	#00d1a0

Deployment

To deploy this project run

```
```bash
 npm run deploy
```
```

FAQ

Question 1 how many file and name the file name of project.

Answer 1 index.php server.php contactus.php register.php
style.css product.php error.php

...

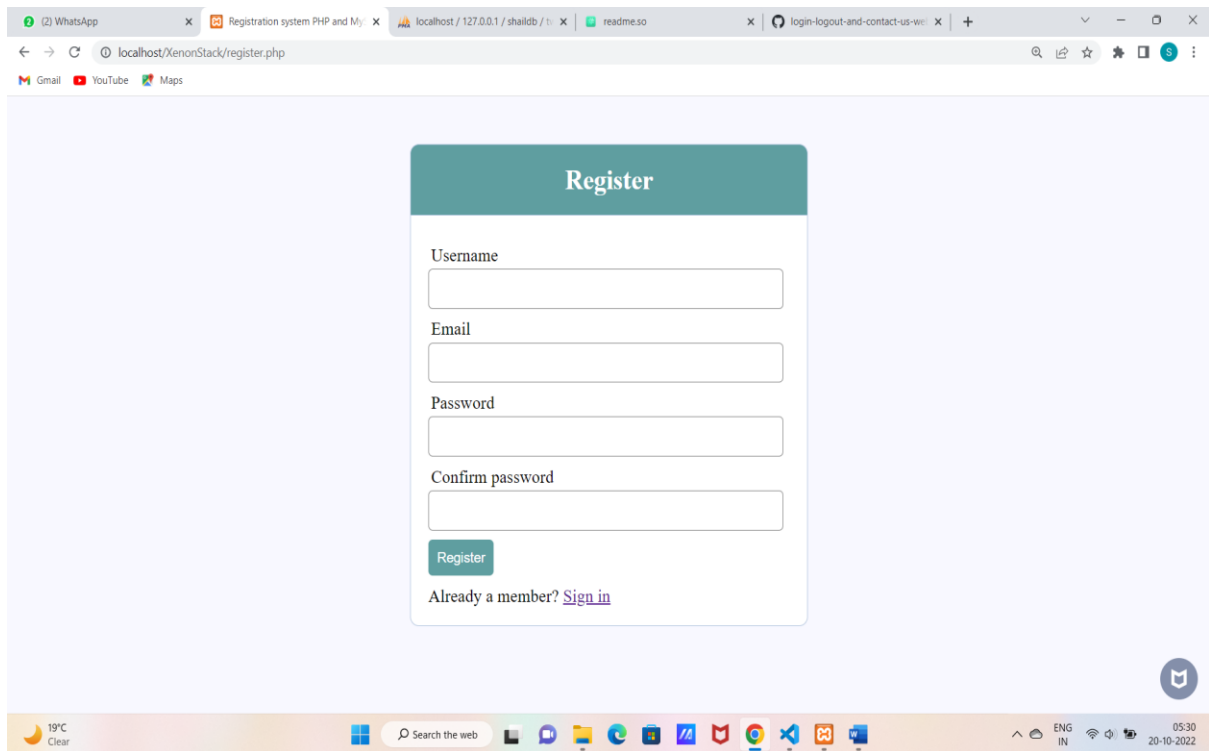
Lessons Learned

What did you learn while building this project? What challenges did you face and how did you overcome them?

There were many challenges came during the project like it take more time to connect to database as i expected.

After open localhost

Firstly you have to signup the person.

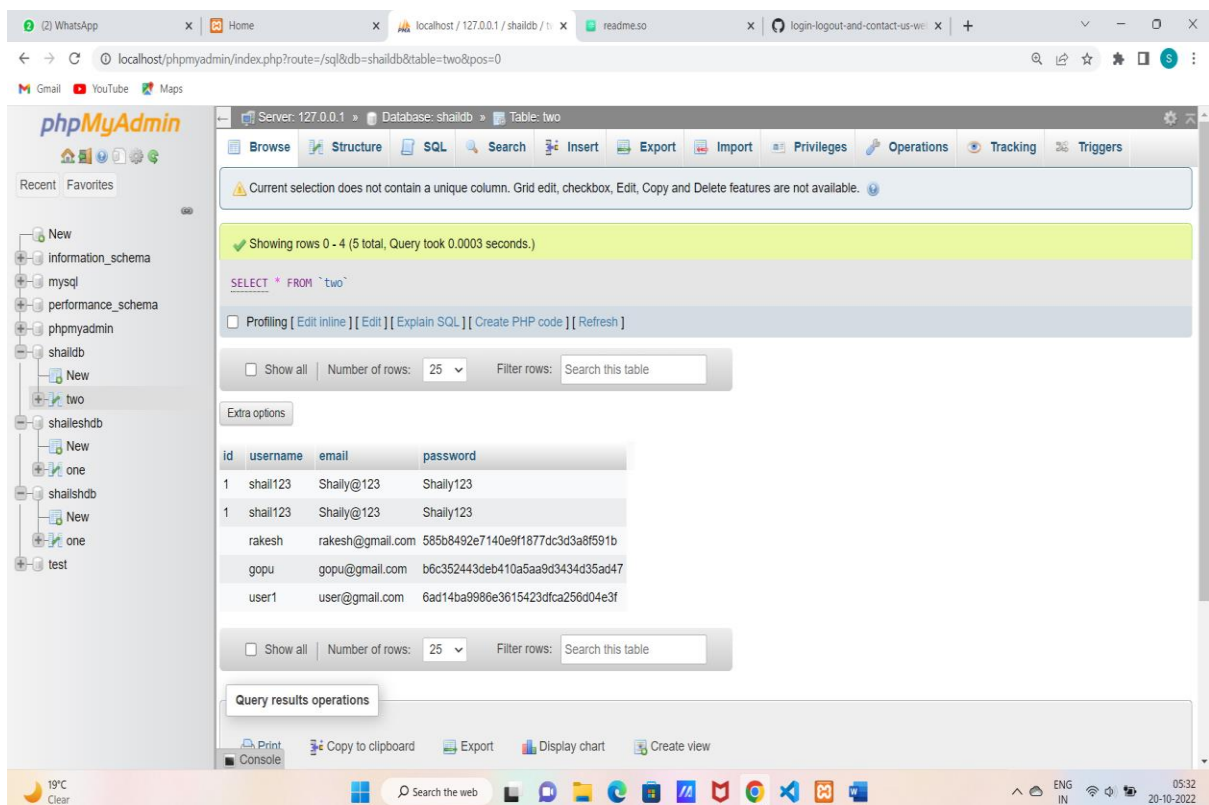


The screenshot shows a web browser window with the URL `localhost/XenonStack/register.php`. The page displays a registration form with the following fields:

- Username
- Email
- Password
- Confirm password

Below the fields is a green "Register" button. At the bottom of the form, it says "Already a member? [Sign in](#)".

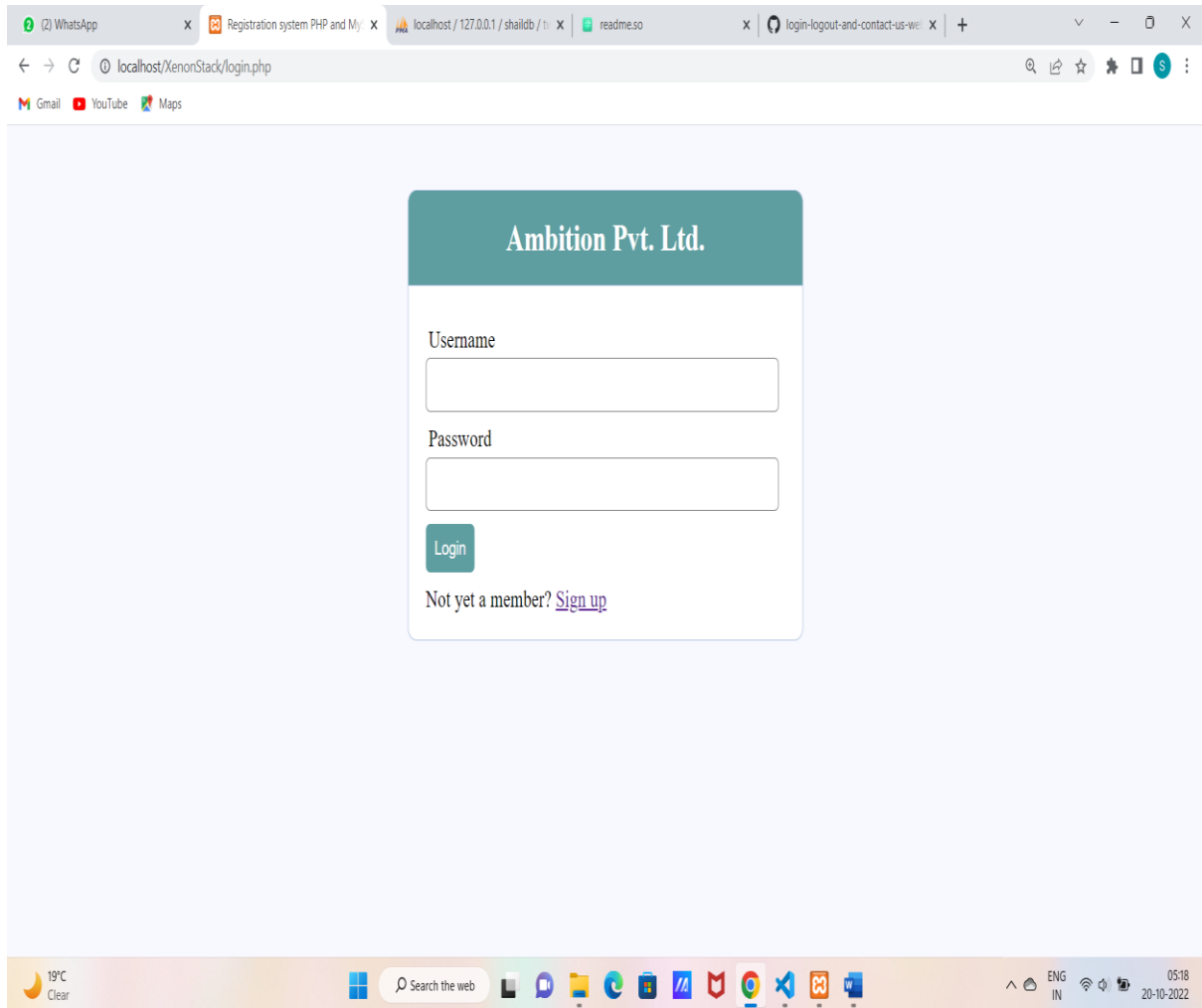
You can create the user data.



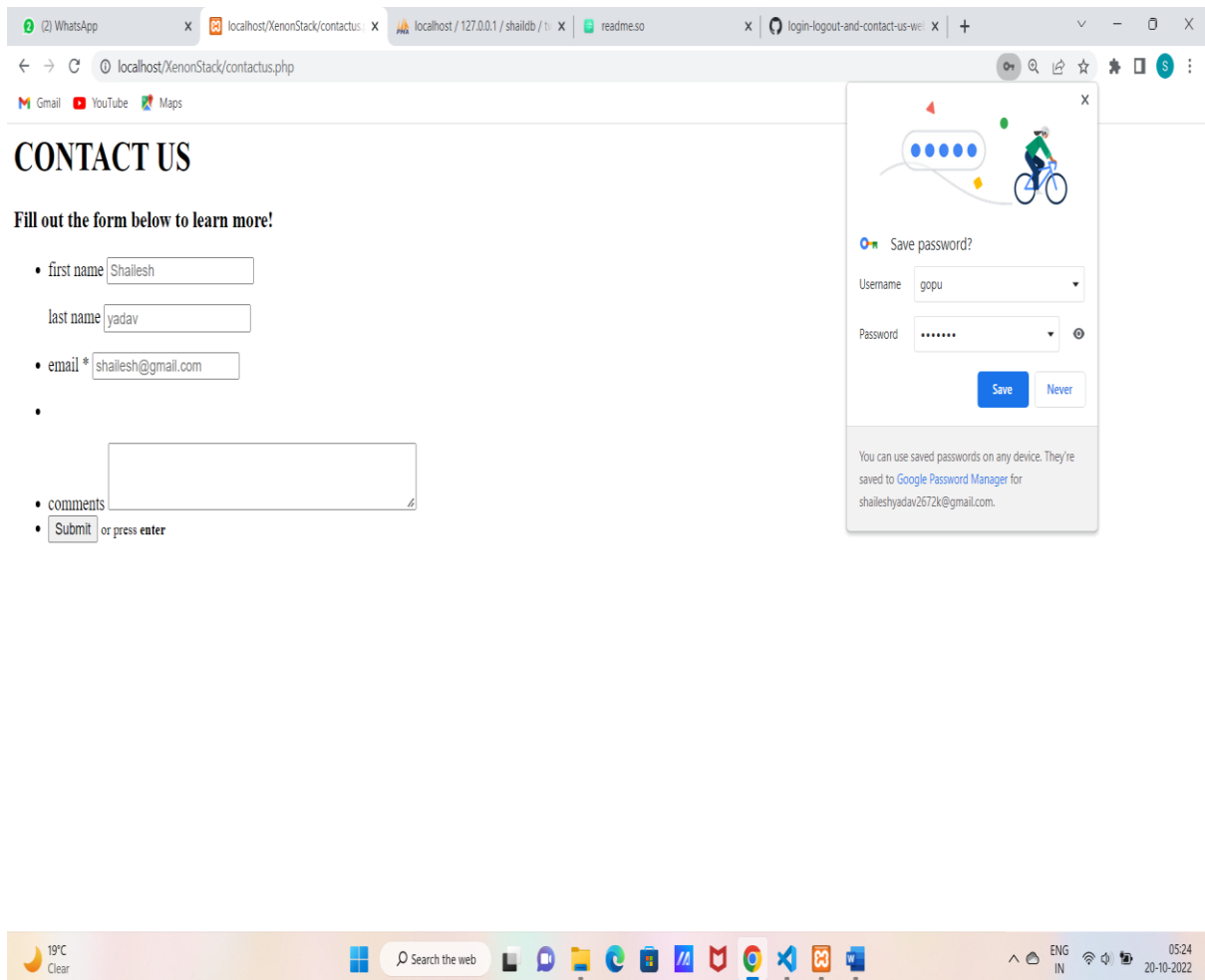
The screenshot shows the phpMyAdmin interface. The left sidebar shows the database structure, with 'shaildb' selected. The main area shows the 'two' table with the following data:

| id | username | email | password |
|----|----------|------------------|----------------------------------|
| 1 | shail123 | Shailly@123 | Shailly123 |
| 1 | shail123 | Shailly@123 | Shailly123 |
| | rakesh | rakesh@gmail.com | 585b8492e7140e9f1877dc3d3a8f591b |
| | gopu | gopu@gmail.com | b6c352443deb410a5aa9d343d35ad47 |
| | user1 | user@gmail.com | 6ad14ba9986e3615423dfca256d04e3f |

The database created with user name and [user@gmail.com](#) and password.

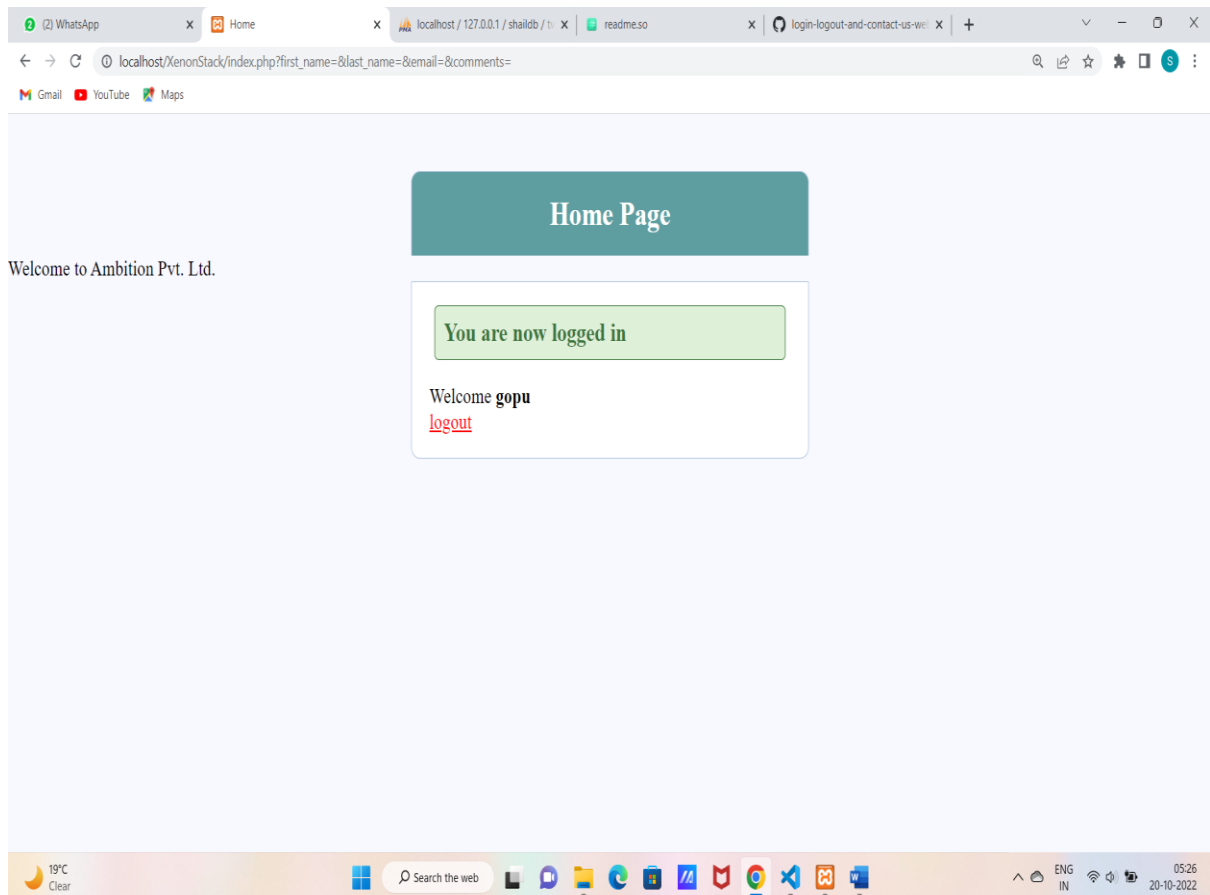


After successfully running the localhost, you will be redirected to the contact us page.



Now we can write your query and submit it.

Now After submit you can see a page consisting home page



Now we can logout it.

And once again you will go on login page.