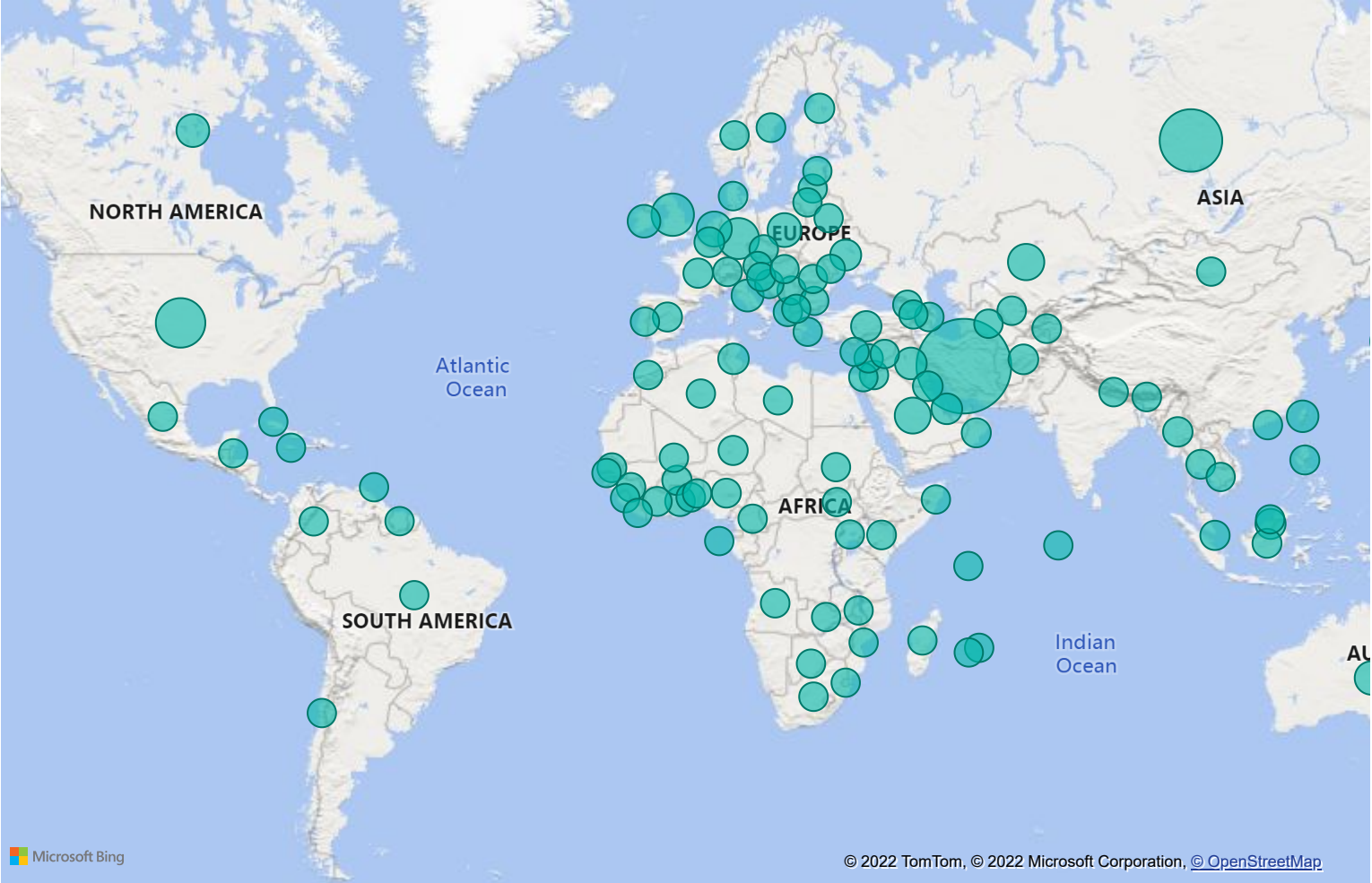


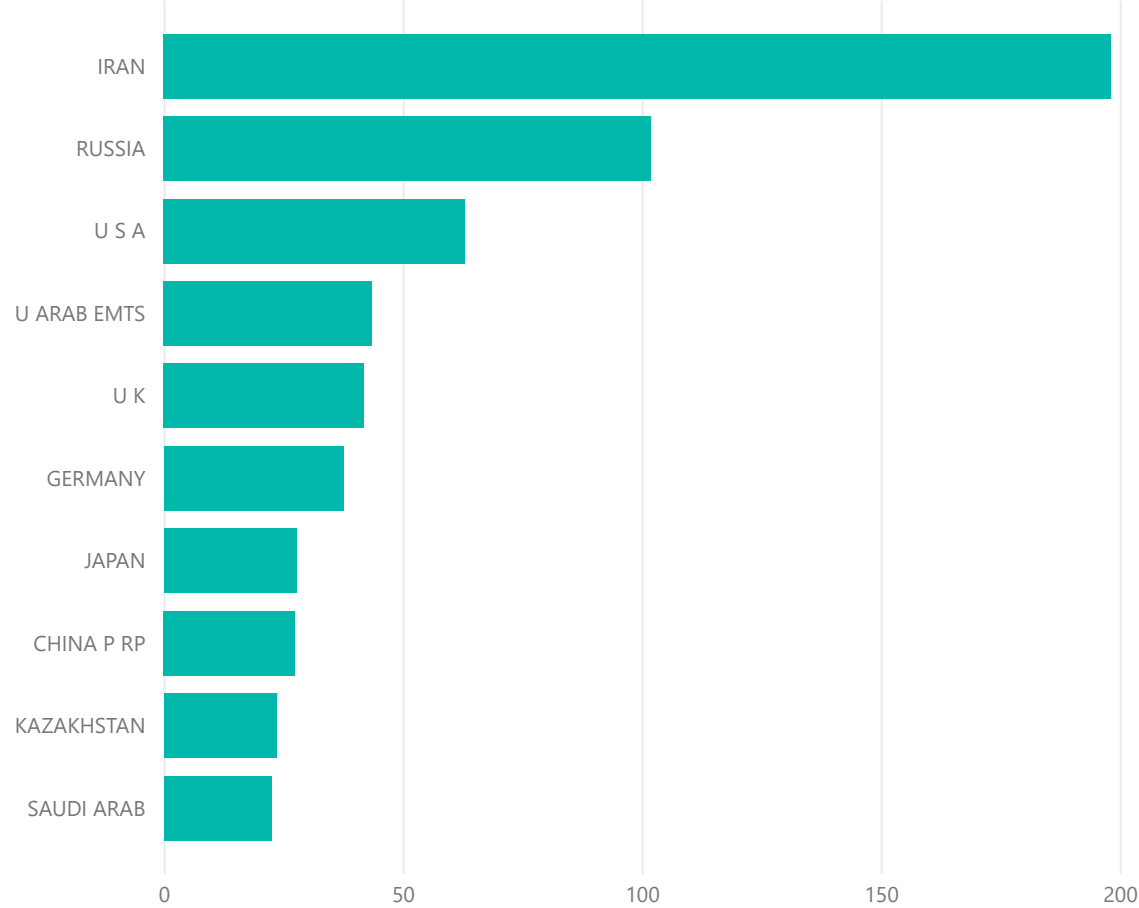
Sum of VALUE (US\$ million) by COUNTRY and COMMODITY

COMMODITY ● TEA



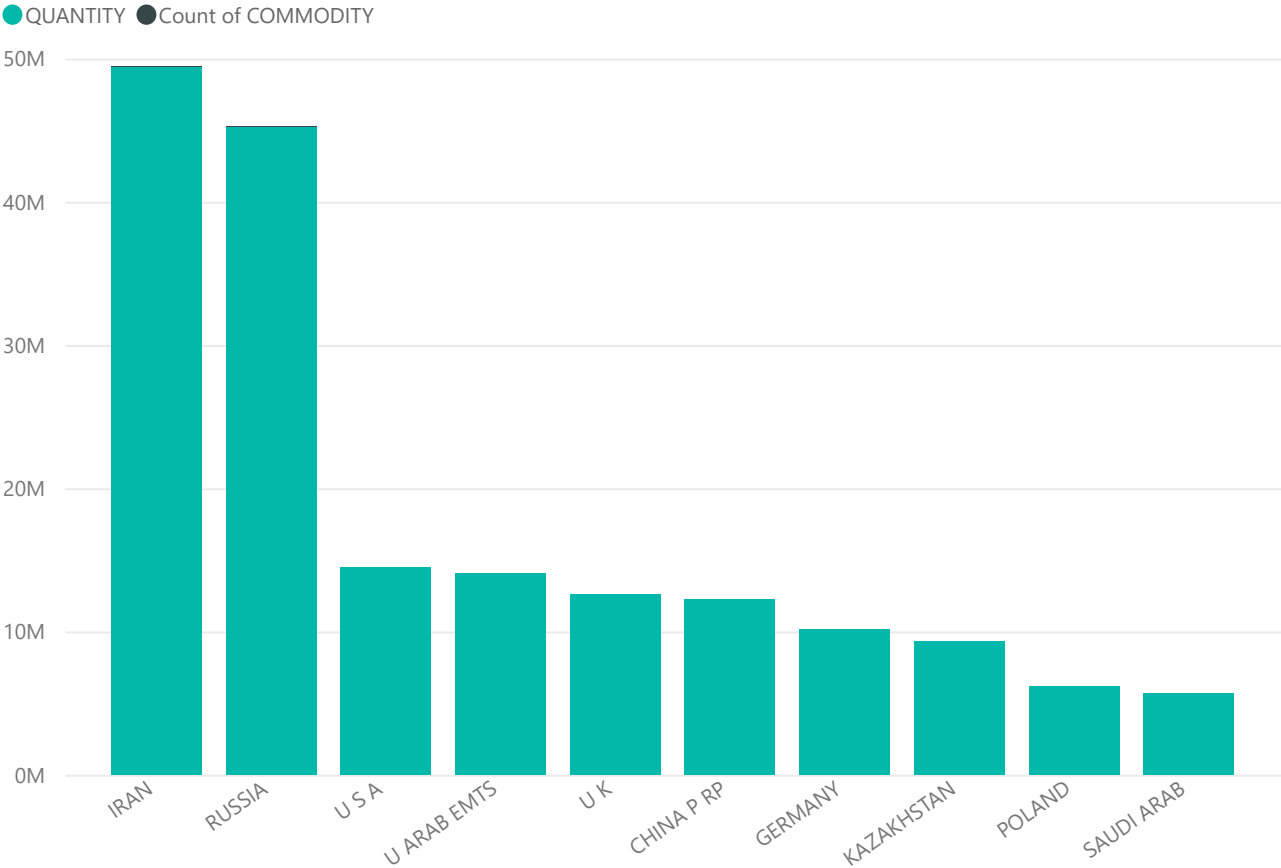
COUNTRY	VALUE (US\$ million)	COMMODITY
IRAN	198.13	TEA
RUSSIA	101.96	TEA
U S A	62.99	TEA
U ARAB EMTS	43.63	TEA
U K	41.89	TEA
GERMANY	37.63	TEA
JAPAN	27.78	TEA
CHINA P RP	27.43	TEA
KAZAKHSTAN	23.60	TEA
SAUDI ARAB	22.58	TEA

Average of VALUE (US\$ million) by COUNTRY



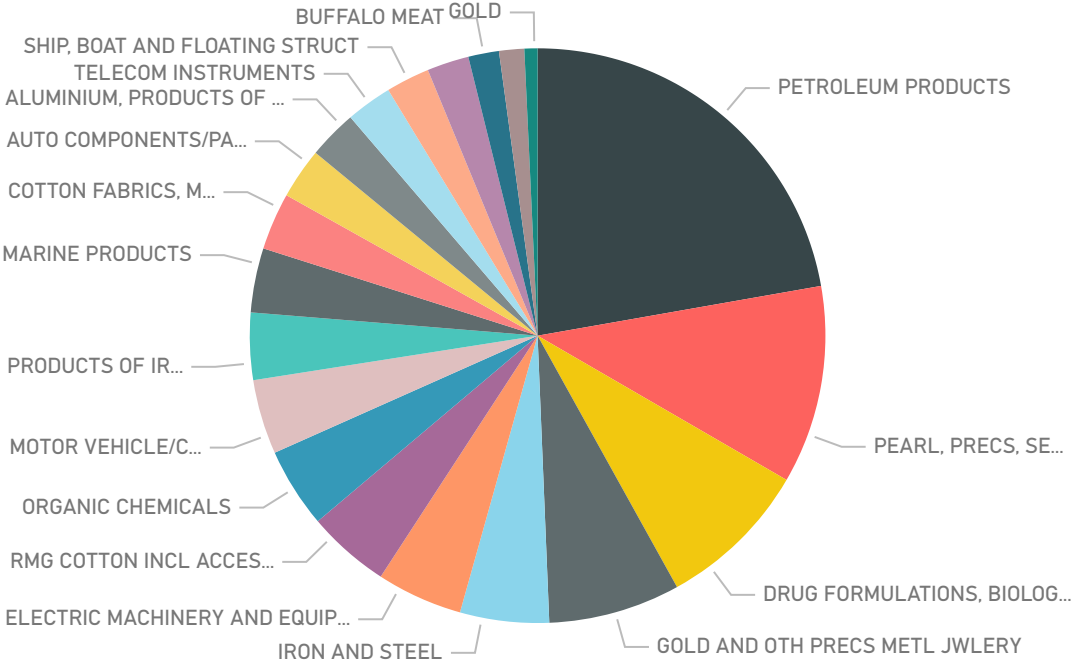
COMMODITY	COUNTRY	QUANTITY
TEA	CHINA P RP	12270705
TEA	GERMANY	10149069
TEA	IRAN	49472865
TEA	KAZAKHSTAN	9350119
TEA	POLAND	6212540
TEA	RUSSIA	45241770
TEA	SAUDI ARAB	5713077
TEA	U ARAB EMTS	14101584
TEA	U K	12569430
TEA	U S A	14503527

QUANTITY and Count of COMMODITY by COUNTRY



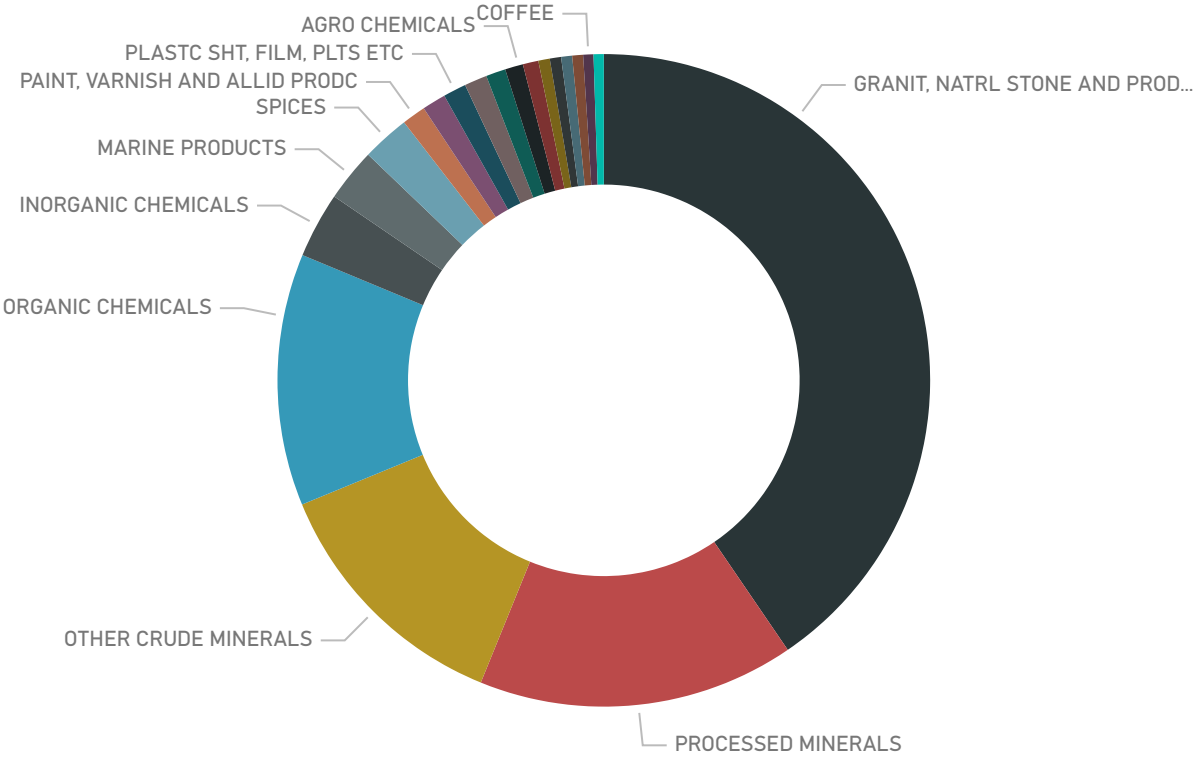
COMMODITY	Sum of VALUE (US\$ million)
Total	313,361.04
PETROLEUM PRODUCTS	41,288.79
PEARL, PRECS, SEMIPRECS STONES	20,692.45
DRUG FORMULATIONS, BIOLOGICALS	15,940.71
GOLD AND OTH PRECS METL JWLERY	13,745.23
IRON AND STEEL	9,277.53
ELECTRIC MACHINERY AND EQUIPME	8,968.25
RMG COTTON INCL ACCESSORIES	8,643.02
ORGANIC CHEMICALS	8,350.02
MOTOR VEHICLE/CARS	7,797.84
PRODUCTS OF IRON AND STEEL	7,005.77
MARINE PRODUCTS	6,722.09
COTTON FABRICS, MADEUPS ETC.	5,967.90
INDL. MACHNRY FOR DAIRY ETC	5,678.55
RESIDUL CHEMICL AND ALLED PROD	5,620.35
AUTO COMPONENTS/PARTS	5,304.86
ALUMINIUM, PRODUCTS OF ALUMINM	5,114.79
MANMADE YARN,FABRICS,MADEUPS	4,821.46
TELECOM INSTRUMENTS	4,805.55
SHIP, BOAT AND FLOATING STRUCT	4,558.30
Total	503,664.50

Sum of VALUE (US\$ million) by COMMODITY



Sum of QUANTITY by COMMODITY

COMMODITY	Sum of VALUE (US\$ million)
TEA	826.57
SPICES	3,621.44
SESAME SEEDS	525.57
PROCESSED MINERALS	948.71
PROCESSED FRUITS AND JUICES	646.87
PLASTC SHT, FILM, PLTS ETC	1,426.23
PAINT, VARNISH AND ALLID PRODC	755.50
OTHER MISCELLAENIOUS CHEMICALS	1,055.21
OTHER CRUDE MINERALS	161.60
ORGANIC CHEMICALS	8,350.02
MILLED PRODUCTS	151.59
MARINE PRODUCTS	6,722.09
MANMADE STAPLE FIBRE	503.11
INORGANIC CHEMICALS	1,037.05
GRANIT, NATRL STONE AND PRODC	1,973.31
DYES	2,687.38
COFFEE	738.90
CASTOR OIL	894.43
BULK DRUGS, DRUG INTERMEDIATES	3,885.96
AGRO CHEMICALS	3,350.35
Total	40,261.89



COUNTRY	COMMODITY	VALUE (US\$ million)
U ARAB EMTS	GOLD AND OTH PRECS METL JWLERY	7,815.79
U S A	PEARL, PRECS, SEMIPRECS STONES	7,228.89
HONG KONG	PEARL, PRECS, SEMIPRECS STONES	6,839.17
U S A	DRUG FORMULATIONS, BIOLOGICALS	6,256.04
U ARAB EMTS	PETROLEUM PRODUCTS	5,589.10
SINGAPORE	PETROLEUM PRODUCTS	4,202.20
NETHERLAND	PETROLEUM PRODUCTS	3,906.44
U S A	ELECTRIC MACHINERY AND EQUIPME	2,795.86
U S A	MARINE PRODUCTS	2,535.34
U S A	RMG COTTON INCL ACCESSORIES	2,489.30
U S A	PETROLEUM PRODUCTS	2,284.87
HONG KONG	GOLD AND OTH PRECS METL JWLERY	2,241.15
U S A	COTTON FABRICS, MADEUPS ETC.	2,238.04
CHINA P RP	IRON ORE	2,134.16
CHINA P RP	PETROLEUM PRODUCTS	2,128.05
U ARAB EMTS	TELECOM INSTRUMENTS	2,092.65
U S A	GOLD AND OTH PRECS METL JWLERY	1,984.33
CHINA P RP	ORGANIC CHEMICALS	1,899.67
NEPAL	PETROLEUM PRODUCTS	1,736.14
U S A	PRODUCTS OF IRON AND STEEL	1,589.10
CHINA P RP	MARINE PRODUCTS	1,345.41
U ARAB EMTS	PEARL, PRECS, SEMIPRECS STONES	1,322.92
U ARAB EMTS	SHIP, BOAT AND FLOATING STRUCT	1,307.84
U S A	AUTO COMPONENTS/PARTS	1,164.97
U S A	MOTOR VEHICLE/CARS	992.15
NEPAL	IRON AND STEEL	982.90
SINGAPORE	SHIP, BOAT AND FLOATING STRUCT	831.33

Sum of VALUE (US\$ million) by COUNTRY and COMMODITY

