

HR ANALYTICS DASHBOARD

Human Resources

Research &
Development

Sales

Count of Employee

1470

Attrition

237

Attrition Rate

16.1%

Avg Age

37

Avg Salary

6.5K

Avg Years

7.0

Attrition by Gender

Male

140

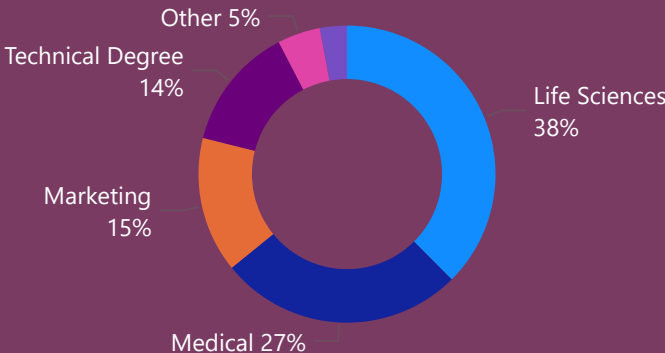
Female

79

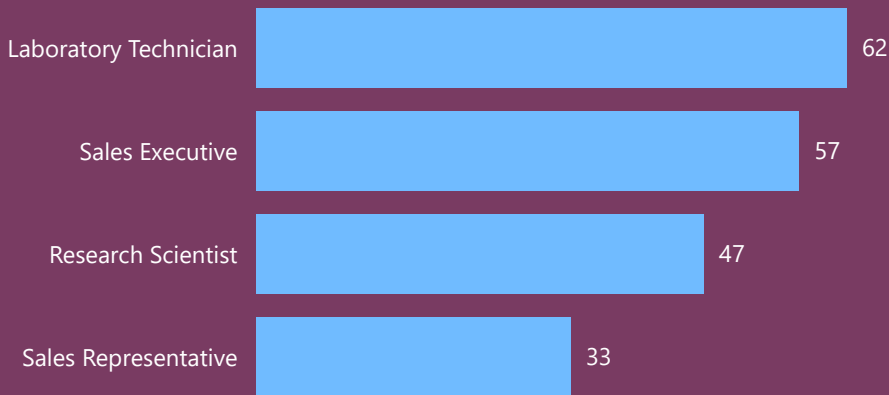
EducationField Attrition

Human Resources	7
Other	11
Technical Degree	32
Marketing	35
Medical	63
Life Sciences	89
Total	237

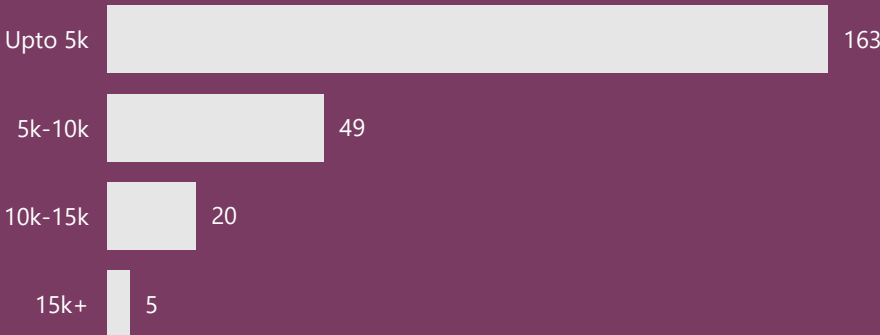
Attrition by Education



Attrition by Job Role



Attrition by Salary



SalarySlab Attrition

15k+	5
10k-15k	20
5k-10k	49
Upto 5k	163
Total	237

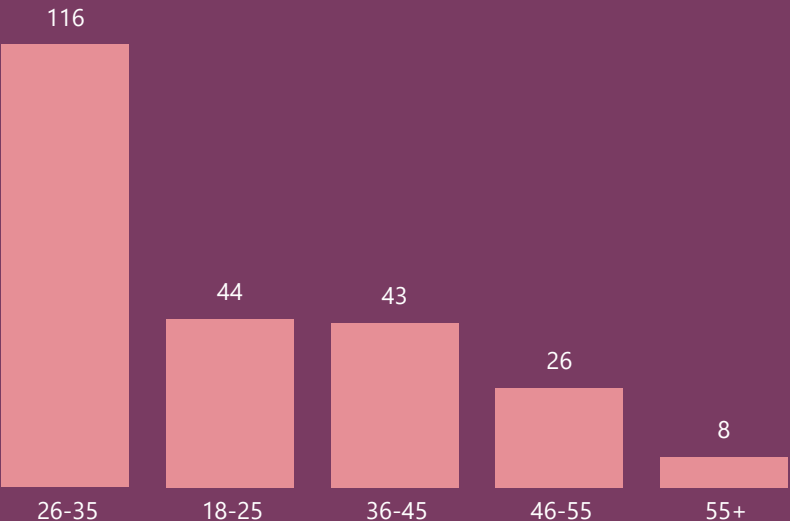
JobRole 1 2 3 4 Total

Healthcare Representative	2	2	1	4	9
Human Resources	5	2	3	2	12
Laboratory Technician	20	8	21	13	62
Manager	1	2	1	1	5
Manufacturing Director	2	2	4	2	10
Research Director	0	1	1	0	2
Research Scientist	13	10	15	9	47
Sales Executive	16	9	18	14	57
Sales Representative	7	10	9	7	33
Total	66	46	73	52	237

AgeGroup Attrition

26-35	116
18-25	44
36-45	43
46-55	26
55+	8
Total	237

Attrition by Age



Attrition by Years

