

Cucumber Report

19 Dec 2023, 15:29:30

Start : Dec 19, 3:25:27.943 pm

End : Dec 19, 3:29:28.368 pm

Duration : 4 m 0.425 s

Features

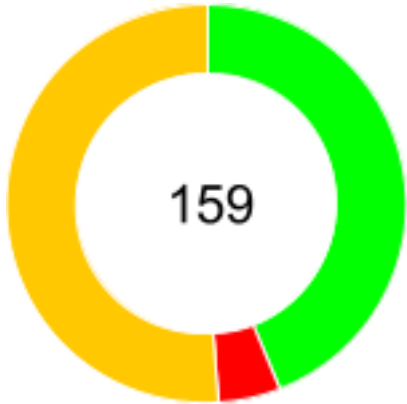
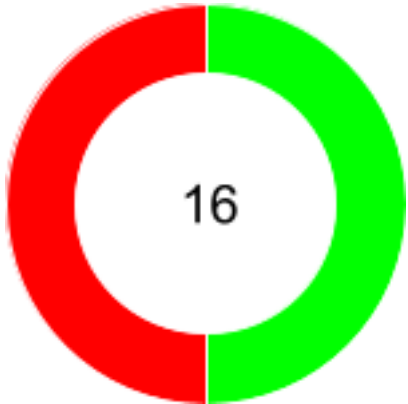
Scenarios

Steps

PASSED - 2
FAILED - 2
SKIPPED - 0

PASSED - 8
FAILED - 8
SKIPPED - 0

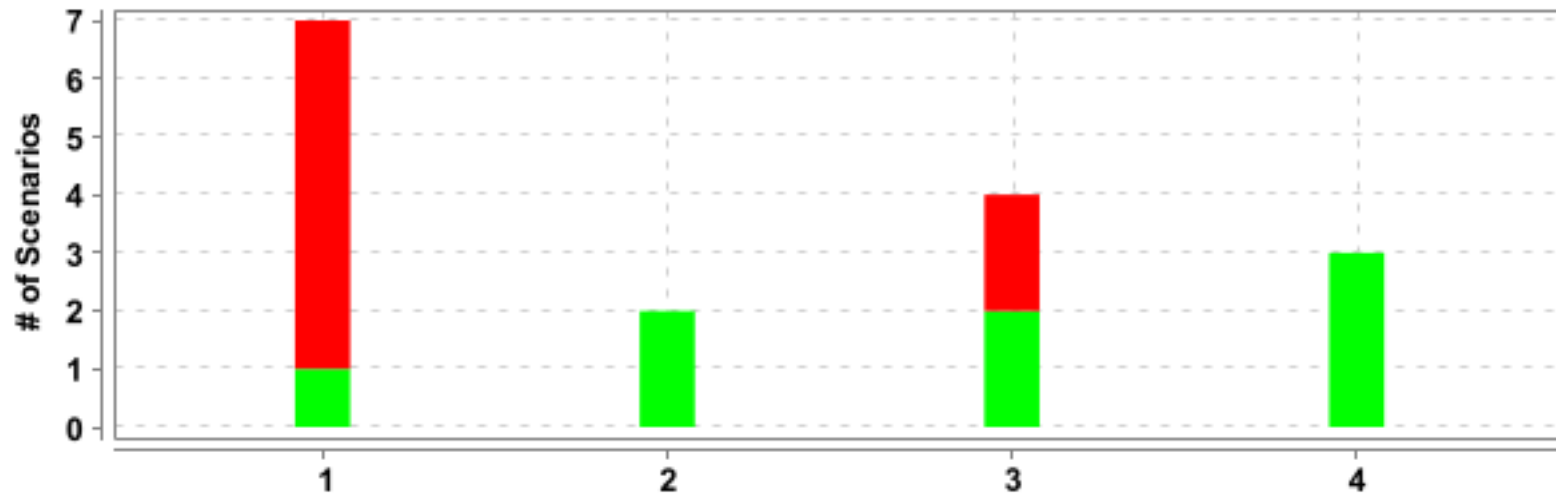
PASSED - 70
FAILED - 8
SKIPPED - 81



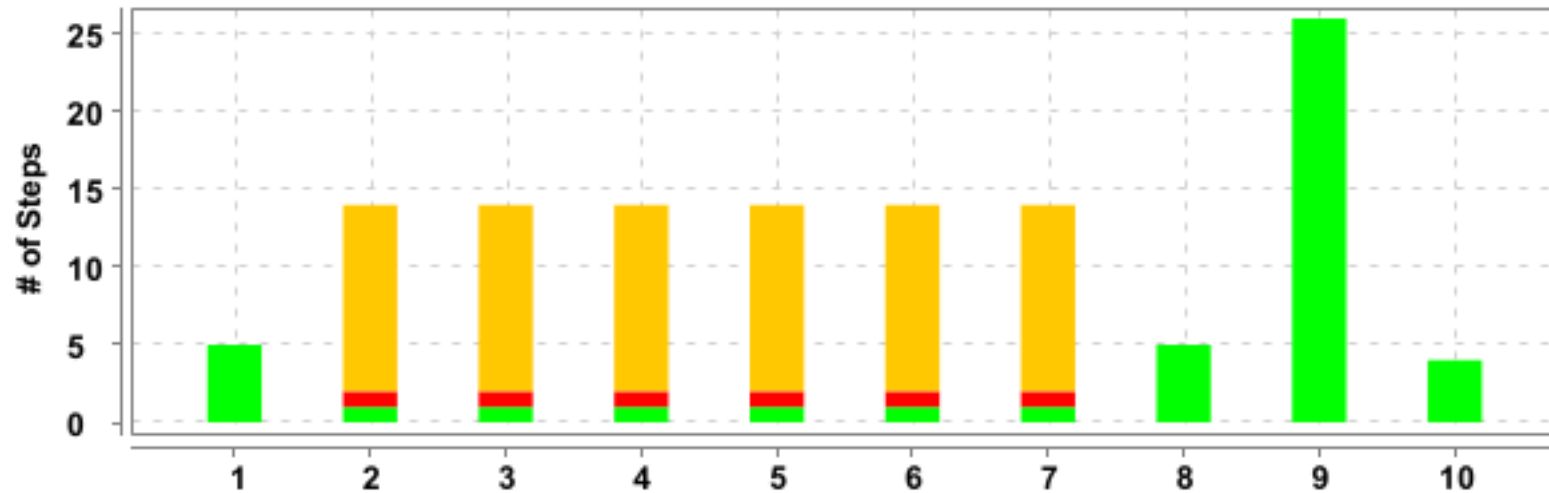
Feature		Scenario				Step			
Name	Duration	T	P	F	S	T	P	F	S
<u>Desktop page test cases</u>	46.961 s	7	1	6	0	89	11	6	72
<u>Laptops and Notebook page test cases</u>	23.389 s	2	2	0	0	31	31	0	0
<u>User Accounts test cases</u>	1 m 53.320 s	4	2	2	0	27	16	2	9
<u>Verify user should navigate to the pages successfully</u>	56.737 s	3	3	0	0	12	12	0	0

#	Feature Name	Scenario Name
1	<u>Desktop page test cases</u>	<u>Verify Product Added To Shopping Cart Successfully</u>
2		<u>Verify Product Added To Shopping Cart Successfully</u>
3		<u>Verify Product Added To Shopping Cart Successfully</u>
4		<u>Verify Product Added To Shopping Cart Successfully</u>
5		<u>Verify Product Added To Shopping Cart Successfully</u>
6		<u>Verify Product Added To Shopping Cart Successfully</u>
7	<u>User Accounts test cases</u>	<u>Verify that user register account successfully</u>
8		<u>Verify that user should Login and Logout successfully</u>

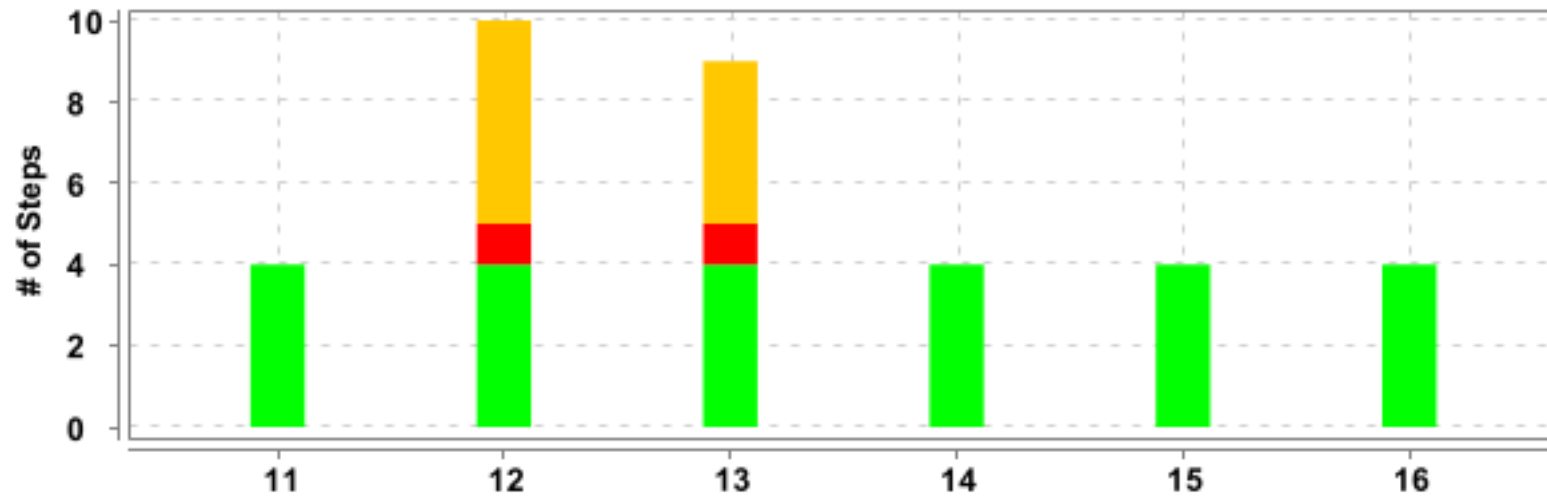
TAG	Scenario				Feature			
Name	T	P	F	S	T	P	F	S
@regression	16	8	8	0	4	2	2	0
@author_SP	10	8	2	0	4	2	2	0
@sanity	4	4	0	0	4	2	2	0
@author_NP	6	0	6	0	1	0	1	0
@smoke	10	4	6	0	4	2	2	0



#	Feature Name	T	P	F	S	Duration
1	<u>Desktop page test cases</u>	7	1	6	0	46.961 s
2	<u>Laptops and Notebook page test cases</u>	2	2	0	0	23.389 s
3	<u>User Accounts test cases</u>	4	2	2	0	1 m 53.320 s
4	<u>Verify user should navigate to the pages successfully</u>	3	3	0	0	56.737 s


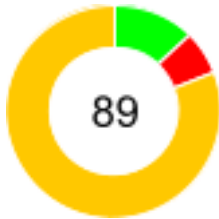


#	Feature Name	Scenario Name	T	P	F	S	Duration
1	<u>Desktop page test cases</u>	<u>verify product arranged in alphabetical order</u>	5	5	0	0	10.570 s
2		<u>Verify Product Added To Shopping Cart Successfully</u>	14	1	1	12	6.073 s
3		<u>Verify Product Added To Shopping Cart Successfully</u>	14	1	1	12	5.634 s
4		<u>Verify Product Added To Shopping Cart Successfully</u>	14	1	1	12	5.675 s
5		<u>Verify Product Added To Shopping Cart Successfully</u>	14	1	1	12	7.092 s
6		<u>Verify Product Added To Shopping Cart Successfully</u>	14	1	1	12	4.954 s
7		<u>Verify Product Added To Shopping Cart Successfully</u>	14	1	1	12	6.781 s
8	<u>Laptops and Notebook page test cases</u>	<u>Verify that products price display High To Low successfully</u>	5	5	0	0	7.450 s
9		<u>Verify that user place order successfully</u>	26	26	0	0	15.932 s
10	<u>User Accounts test cases</u>	<u>Verify user should navigate to register page successfully</u>	4	4	0	0	4.703 s

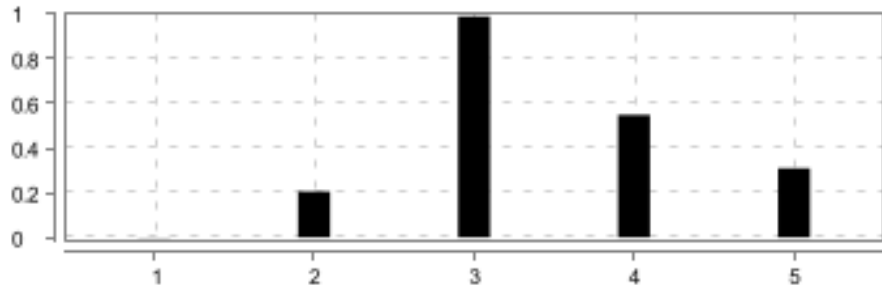



#	Feature Name	Scenario Name	T	P	F	S	Duration
11	<u>User Accounts test cases</u>	<u>Verify user should navigate to login page successfully</u>	4	4	0	0	4.467 s
12		<u>Verify that user register account successfully</u>	10	4	1	5	53.172 s
13		<u>Verify that user should Login and Logout successfully</u>	9	4	1	4	50.964 s
14	<u>Verify user should navigate to the pages successfully</u>	<u>Verify user should navigate to desktops page successfully</u>	4	4	0	0	12.837 s
15		<u>Verify user should navigate to LaptopsAndNotebooks page successfully</u>	4	4	0	0	10.762 s
16		<u>Verify user should navigate to Components page successfully</u>	4	4	0	0	33.133 s

Desktop page test cases

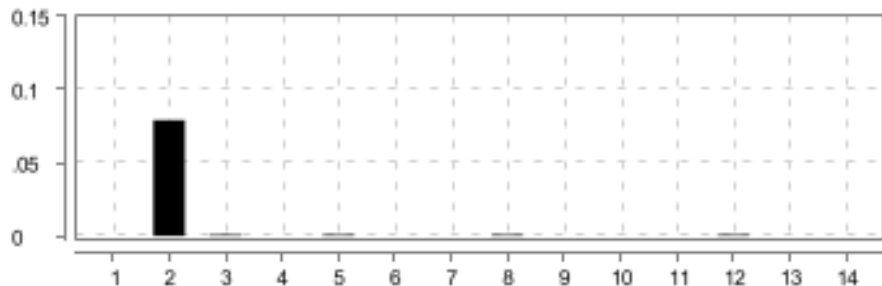
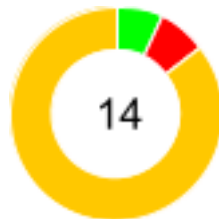
<div>FAILED</div>	<div>DURATION - 46.961 s</div>	<div>Scenarios</div> <div>Total - 7</div> <div>Pass - 1</div> <div>Fail - 6</div> <div>Skip - 0</div>	<div></div>	<div>Steps</div> <div>Total - 89</div> <div>Pass - 11</div> <div>Fail - 6</div> <div>Skip - 72</div>	<div></div>
<div>/ 3:25:27.943 pm // 3:26:14.904 pm /</div>					


verify product arranged in alphabetical order

<div>PASSED</div> <div>DURATION - 10.570 s</div>		Steps	
/ 3:25:27.949 pm // 3:25:38.519 pm /		Total - 5	
Desktop page test cases		Pass - 5	
@regression @author_SP @sanity		Fail - 0	
		Skip - 0	

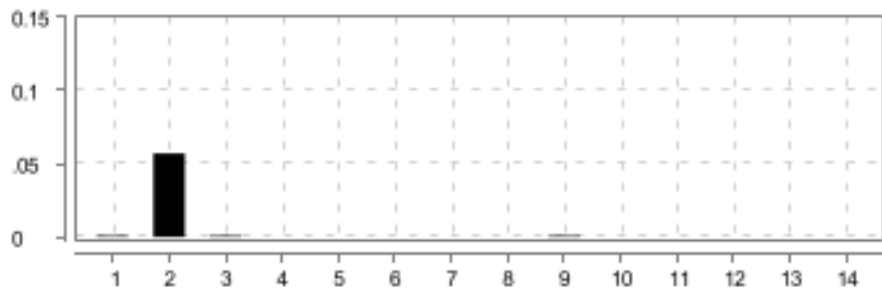
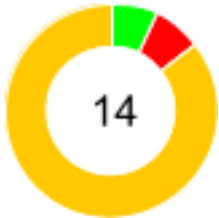
#	Step / Hook Details	Status	Duration
1	Given I am on the homepage	PASSED	0.001 s
2	And I hover on the Desktops tab and click	PASSED	0.205 s
3	And click on "Show AllDesktops"	PASSED	0.989 s
4	And select sort by position "Name: Z to A"	PASSED	0.548 s
5	Then I can see the products in descending order	PASSED	0.309 s

Verify Product Added To Shopping Cart Successfully


<div>FAILED</div> <div>DURATION - 6.073 s</div>			<div>Steps</div> <div>Total - 14</div> <div>Pass - 1</div> <div>Fail - 1</div> <div>Skip - 12</div>	
/ 3:25:38.578 pm // 3:25:44.651 pm /				
Desktop page test cases				
@author_NP @smoke @regression				

#	Step / Hook Details	Status	Duration
1	When I mouse hover and click on desktop tab	PASSED	0.000 s
2	And I select currency "£Pound Sterling"	FAILED	0.079 s
	<p>org.openqa.selenium.support.ui.UnexpectedTagNameException: Element should have been "select" but was "span" Build info: version: '4.16.0', revision: '15400459dd*' System info: os.name: 'Windows 11', os.arch: 'amd64', os.version: '10.0', java.version: '17.0.8' Driver info: driver.version: unknown</p> <p>at org.openqa.selenium.support.ui.Select.<init>(Select.java:46)</p> <p>at com.tutorialsninja.demo.utility.Utility.selectByVisibleTextFromDropDown(Utility.java:147)</p> <p>at com.tutorialsninja.demo.pages.DesktopsPage.MouseHoverOnCurrencyDropdownAndClick(DesktopsPage.java:187)</p> <p>at com.tutorialsninja.demo.steps.DesktopSteps.iSelectCurrency(DesktopSteps.java:106)</p> <p>at ?.I select currency "£Pound Sterling"(file:///C:/Users/shali/IdeaProjects/tutorials-ninja-sw6/src/test/resources/features/desktopstest.feature:12)</p> <p>* Not displayable characters are replaced by '?'. </p>		
3	And I click on show all desktops	SKIPPED	0.001 s
4	And I select product sort by "Name (A - Z)"	SKIPPED	0.000 s
5	And I select product "HTC Touch HD"	SKIPPED	0.001 s
6	Then Verify the Text "HTC Touch HD" is diaplayd	SKIPPED	0.000 s
7	And I add quantity "1" for product using Select class.	SKIPPED	0.000 s
8	And I click on add to cart button	SKIPPED	0.001 s
9	And Verify the Message "Success: You have added "HTC Touch HD" to your shopping cart!"	SKIPPED	0.000 s
10	And I click on shopping cart button	SKIPPED	0.000 s
11	Then I should see shopping cart text	SKIPPED	0.000 s
12	And Verify the Product name "HTC Touch HD"	SKIPPED	0.001 s
13	And Verify the Model "Product 1"	SKIPPED	0.000 s
14	And Verify the Total "£74.73"	SKIPPED	0.000 s
	AFTER - com.tutorialsninja.demo.steps.Hooks.tearDown(io.cucumber.java.Scenario)	PASSED	0.602 s
	Verify Product Added To Shopping Cart Successfully		
			

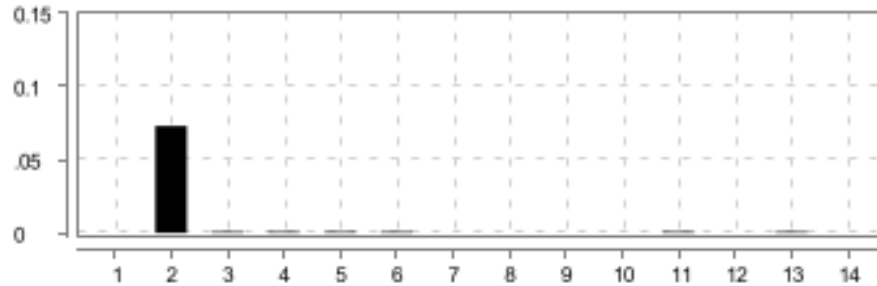
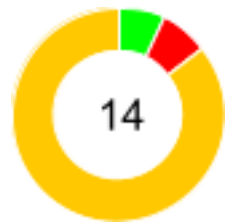
Verify Product Added To Shopping Cart Successfully

<div>FAILED</div> <div>DURATION - 5.634 s</div>		<div></div>	<div>Steps</div> <div>Total - 14</div> <div>Pass - 1</div> <div>Fail - 1</div> <div>Skip - 12</div>	<div></div>
/ 3:25:44.726 pm // 3:25:50.360 pm /				
Desktop page test cases				
@author_NP @smoke @regression				

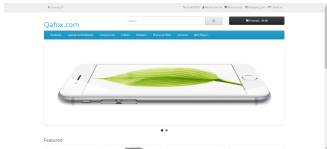
#	Step / Hook Details	Status	Duration
1	When I mouse hover and click on desktop tab	PASSED	0.001 s
2	And I select currency "£Pound Sterling" org.openqa.selenium.support.ui.UnexpectedTagNameException: Element should have been "select" but was "span" Build info: version: '4.16.0', revision: '15400459dd*' System info: os.name: 'Windows 11', os.arch: 'amd64', os.version: '10.0', java.version: '17.0.8' Driver info: driver. version: unknown at org.openqa.selenium.support.ui.Select.<init>(Select.java:46) at com.tutorialsninja.demo.utility.Utility.selectByVisibleTextFromDropDown(Utility.java:147) at com.tutorialsninja.demo.pages.DesktopsPage.MouseHoverOnCurrencyDropdownAndClick(DesktopsPage.java:187) at com.tutorialsninja.demo.steps.DesktopSteps.iSelectCurrency(DesktopSteps.java:106) at ?.I select currency "£Pound Sterling"(file:///C:/Users/shali/IdeaProjects/tutorials-ninja-sw6/src/test/resources/features/desktoptest.feature:12) * Not displayable characters are replaced by '?'. 	FAILED	0.057 s
3	And I click on show all desktops	SKIPPED	0.001 s
4	And I select product sort by "Name (A - Z)"	SKIPPED	0.000 s
5	And I select product "iPhone"	SKIPPED	0.000 s
6	Then Verify the Text "iPhone" is diaplayd	SKIPPED	0.000 s
7	And I add quantity "1" for product using Select class.	SKIPPED	0.000 s
8	And I click on add to cart button	SKIPPED	0.000 s
9	And Verify the Message "Success: You have added "iPhone" to your shopping cart!"	SKIPPED	0.001 s
10	And I click on shopping cart button	SKIPPED	0.000 s
11	Then I should see shopping cart text	SKIPPED	0.000 s
12	And Verify the Product name "iPhone"	SKIPPED	0.000 s
13	And Verify the Model "product 11"	SKIPPED	0.000 s
14	And Verify the Total "£75.46"	SKIPPED	0.000 s
	AFTER - com.tutorialsninja.demo.steps.Hooks.tearDown(io.cucumber.java.Scenario)	PASSED	0.642 s
	Verify Product Added To Shopping Cart Successfully		

#	Step / Hook Details	Status	Duration
			

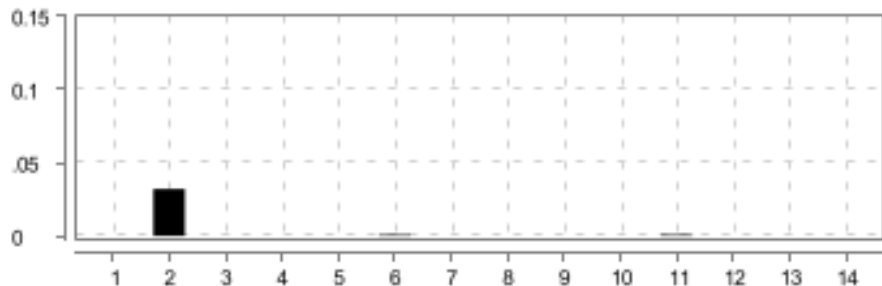
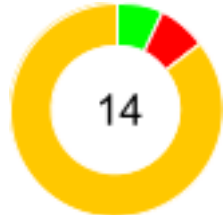
Verify Product Added To Shopping Cart Successfully

<div>FAILED</div> <div>DURATION - 5.675 s</div>		<div></div>	<div>Steps</div> <div>Total - 14</div> <div>Pass - 1</div> <div>Fail - 1</div> <div>Skip - 12</div>	<div></div>
<div>/ 3:25:50.370 pm // 3:25:56.045 pm /</div>				
<div>Desktop page test cases</div>				
<div>@author_NP @smoke @regression</div>				


#	Step / Hook Details	Status	Duration
1	When I mouse hover and click on desktop tab	PASSED	0.000 s
2	And I select currency "£Pound Sterling"	FAILED	0.073 s
	org.openqa.selenium.support.ui.UnexpectedTagNameException: Element should have been "select" but was "span" Build info: version: '4.16.0', revision: '15400459dd*' System info: os.name: 'Windows 11', os.arch: 'amd64', os.version: '10.0', java.version: '17.0.8' Driver info: driver. version: unknown at org.openqa.selenium.support.ui.Select.<init>(Select.java:46) at com.tutorialsninja.demo.utility.Utility.selectByVisibleTextFromDropDown(Utility.java:147) at com.tutorialsninja.demo.pages.DesktopsPage.MouseHoverOnCurrencyDropDownAndClick(DesktopsPage.java:187) at com.tutorialsninja.demo.steps.DesktopSteps.iSelectCurrency(DesktopSteps.java:106) at ?.I select currency "£Pound Sterling"(file:///C:/Users/shali/IdeaProjects/tutorials-ninja-sw6/src/test/resources/features/desktopstest.feature:12) * Not displayable characters are replaced by '?'.		
3	And I click on show all desktops	SKIPPED	0.001 s
4	And I select product sort by "Name (A - Z)"	SKIPPED	0.001 s
5	And I select product "iPod Classic"	SKIPPED	0.001 s
6	Then Verify the Text "iPod Classic" is diaplayd	SKIPPED	0.001 s
7	And I add quantity "1" for product using Select class.	SKIPPED	0.000 s
8	And I click on add to cart button	SKIPPED	0.000 s
9	And Verify the Message "Success: You have added "iPod Classic" to your shopping cart!"	SKIPPED	0.000 s

#	Step / Hook Details	Status	Duration
10	And I click on shopping cart button	SKIPPED	0.000 s
11	Then I should see shopping cart text	SKIPPED	0.001 s
12	And Verify the Product name "iPod Classic"	SKIPPED	0.000 s
13	And Verify the Model "product 20"	SKIPPED	0.001 s
14	And Verify the Total "£74.73"	SKIPPED	0.000 s
	AFTER - com.tutorialsninja.demo.steps.Hooks.tearDown(io.cucumber.java.Scenario)	PASSED	0.655 s
	Verify Product Added To Shopping Cart Successfully		
			

Verify Product Added To Shopping Cart Successfully

FAILED		DURATION - 7.092 s			<div>Steps</div> <div>Total - 14</div> <div>Pass - 1</div> <div>Fail - 1</div> <div>Skip - 12</div>	
/ 3:25:56.057 pm // 3:26:03.149 pm /						
Desktop page test cases						
@author_NP @smoke @regression						

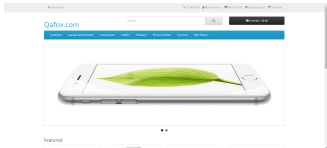
#	Step / Hook Details	Status	Duration
1	When I mouse hover and click on desktop tab	PASSED	0.000 s
2	And I select currency "£Pound Sterling"	FAILED	0.032 s
	org.openqa.selenium.support.ui.UnexpectedTagNameException: Element should have been "select" but was "span" Build info: version: '4.16.0', revision: '15400459dd*' System info: os.name: 'Windows 11', os.arch: 'amd64', os.version: '10.0', java.version: '17.0.8' Driver info: driver. version: unknown at org.openqa.selenium.support.ui.Select.<init>(Select.java:46) at com.tutorialsninja.demo.utility.Utility.selectByVisibleTextFromDropDown(Utility.java:147) at com.tutorialsninja.demo.pages.DesktopsPage.MouseHoverOnCurrencyDropDownAndClick(DesktopsPage.java:187) at com.tutorialsninja.demo.steps.DesktopSteps.iSelectCurrency(DesktopSteps.java:106) at ?.I select currency "£Pound Sterling"(file:///C:/Users/shali/IdeaProjects/tutorials-ninja-sw6/src/test/resources/features/desktopstest. feature:12) * Not displayable characters are replaced by '?'.		

#	Step / Hook Details	Status	Duration
3	And I click on show all desktops	SKIPPED	0.000 s
4	And I select product sort by "Name (A - Z)"	SKIPPED	0.000 s
5	And I select product "MacBook"	SKIPPED	0.000 s
6	Then Verify the Text "MacBook" is diaplayd	SKIPPED	0.001 s
7	And I add quantity "1" for product using Select class.	SKIPPED	0.000 s
8	And I click on add to cart button	SKIPPED	0.000 s
9	And Verify the Message "Success: You have added "MacBook" to your shopping cart!"	SKIPPED	0.000 s
10	And I click on shopping cart button	SKIPPED	0.000 s
11	Then I should see shopping cart text	SKIPPED	0.001 s
12	And Verify the Product name "MacBook"	SKIPPED	0.000 s
13	And Verify the Model "Product 16"	SKIPPED	0.000 s
14	And Verify the Total "£368.73"	SKIPPED	0.000 s
	AFTER - com.tutorialsninja.demo.steps.Hooks.tearDown(io.cucumber.java.Scenario)	PASSED	0.602 s
	Verify Product Added To Shopping Cart Successfully		
			

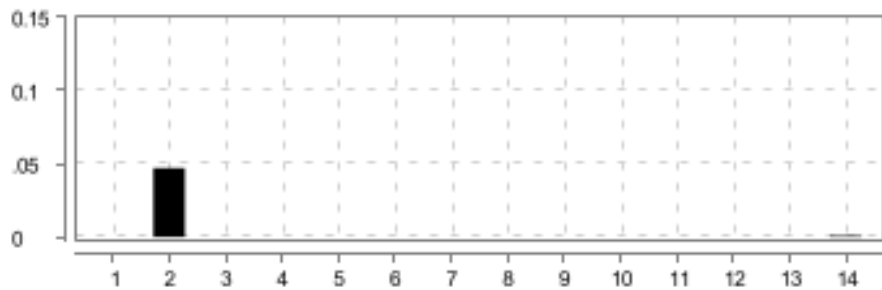
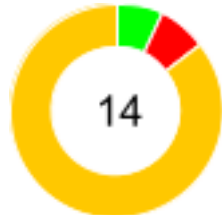
Verify Product Added To Shopping Cart Successfully

FAILED DURATION - 4.954 s / 3:26:03.159 pm // 3:26:08.113 pm / Desktop page test cases @author_NP @smoke @regression		Steps Total - 14 Pass - 1 Fail - 1 Skip - 12	
---	--	--	--


#	Step / Hook Details	Status	Duration
1	When I mouse hover and click on desktop tab	PASSED	0.002 s
2	And I select currency "£Pound Sterling"	FAILED	0.045 s
	org.openqa.selenium.support.ui.UnexpectedTagNameException: Element should have been "select" but was "span" Build info: version: '4.16.0',		

#	Step / Hook Details	Status	Duration
	revision: '15400459dd*' System info: os.name: 'Windows 11', os.arch: 'amd64', os.version: '10.0', java.version: '17.0.8' Driver info: driver.version: unknown at org.openqa.selenium.support.ui.Select.<init>(Select.java:46) at com.tutorialsninja.demo.utility.Utility.selectByVisibleTextFromDropDown(Utility.java:147) at com.tutorialsninja.demo.pages.DesktopsPage.MouseHoverOnCurrencyDropDownAndClick(DesktopsPage.java:187) at com.tutorialsninja.demo.steps.DesktopSteps.iSelectCurrency(DesktopSteps.java:106) at ?.I select currency "£Pound Sterling"(file:///C:/Users/shali/IdeaProjects/tutorials-ninja-sw6/src/test/resources/features/desktopstest.feature:12) * Not displayable characters are replaced by '?'.		
3	And I click on show all desktops	SKIPPED	0.000 s
4	And I select product sort by "Name (A - Z)"	SKIPPED	0.000 s
5	And I select product "MacBook Air"	SKIPPED	0.000 s
6	Then Verify the Text "MacBook Air" is displayd	SKIPPED	0.001 s
7	And I add quantity "1" for product using Select class.	SKIPPED	0.000 s
8	And I click on add to cart button	SKIPPED	0.000 s
9	And Verify the Message "Success: You have added "MacBook Air" to your shopping cart!"	SKIPPED	0.000 s
10	And I click on shopping cart button	SKIPPED	0.001 s
11	Then I should see shopping cart text	SKIPPED	0.000 s
12	And Verify the Product name "MacBook Air"	SKIPPED	0.000 s
13	And Verify the Model "Product 17"	SKIPPED	0.000 s
14	And Verify the Total "£736.23"	SKIPPED	0.001 s
	AFTER - com.tutorialsninja.demo.steps.Hooks.tearDown(io.cucumber.java.Scenario)	PASSED	0.418 s
	Verify Product Added To Shopping Cart Successfully		
			


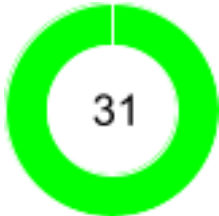
Verify Product Added To Shopping Cart Successfully

<div>FAILED</div> <div>DURATION - 6.781 s</div>		<div></div>	<div>Steps</div> <div>Total - 14</div> <div>Pass - 1</div> <div>Fail - 1</div> <div>Skip - 12</div>	<div></div>
/ 3:26:08.123 pm // 3:26:14.904 pm /				
Desktop page test cases				
@author_NP @smoke @regression				

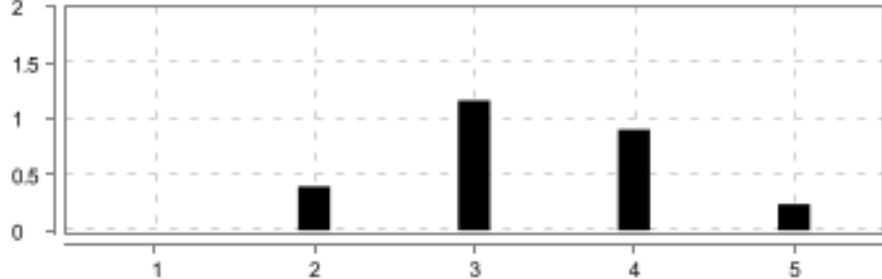

#	Step / Hook Details	Status	Duration
1	When I mouse hover and click on desktop tab	PASSED	0.000 s
2	And I select currency "£Pound Sterling" org.openqa.selenium.support.ui.UnexpectedTagNameException: Element should have been "select" but was "span" Build info: version: '4.16.0', revision: '15400459dd*' System info: os.name: 'Windows 11', os.arch: 'amd64', os.version: '10.0', java.version: '17.0.8' Driver info: driver. version: unknown at org.openqa.selenium.support.ui.Select.<init>(Select.java:46) at com.tutorialsninja.demo.utility.Utility.selectByVisibleTextFromDropDown(Utility.java:147) at com.tutorialsninja.demo.pages.DesktopsPage.MouseHoverOnCurrencyDropDownAndClick(DesktopsPage.java:187) at com.tutorialsninja.demo.steps.DesktopSteps.iSelectCurrency(DesktopSteps.java:106) at ?.I select currency "£Pound Sterling"(file:///C:/Users/shali/IdeaProjects/tutorials-ninja-sw6/src/test/resources/features/desktoptest.feature:12) * Not displayable characters are replaced by '?'. 	FAILED	0.047 s
3	And I click on show all desktops	SKIPPED	0.000 s
4	And I select product sort by "Name (A - Z)"	SKIPPED	0.000 s
5	And I select product "Sony VAIO"	SKIPPED	0.000 s
6	Then Verify the Text "Sony VAIO" is diaplayd	SKIPPED	0.000 s
7	And I add quantity "1" for product using Select class.	SKIPPED	0.000 s
8	And I click on add to cart button	SKIPPED	0.000 s
9	And Verify the Message "Success: You have added "Sony VAIO" to your shopping cart!"	SKIPPED	0.000 s
10	And I click on shopping cart button	SKIPPED	0.000 s
11	Then I should see shopping cart text	SKIPPED	0.000 s
12	And Verify the Product name "Sony VAIO"	SKIPPED	0.000 s
13	And Verify the Model "Product 19"	SKIPPED	0.000 s
14	And Verify the Total "£736.23"	SKIPPED	0.001 s
	AFTER - com.tutorialsninja.demo.steps.Hooks.tearDown(io.cucumber.java.Scenario)	PASSED	0.421 s
	Verify Product Added To Shopping Cart Successfully		

#	Step / Hook Details	Status	Duration
			

Laptops and Notebook page test cases

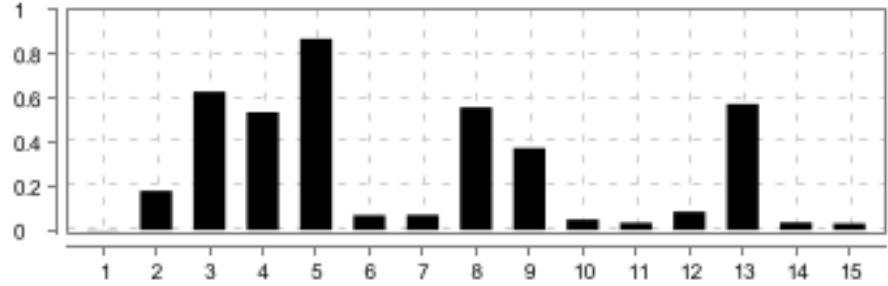

PASSED	DURATION - 23.389 s	Scenarios		Steps	
/ 3:26:14.916 pm // 3:26:38.305 pm /		Total - 2		Total - 31	
		Pass - 2		Pass - 31	
		Fail - 0		Fail - 0	
		Skip - 0		Skip - 0	

Verify that products price display High To Low successfully

<div><div>PASSED</div><div>DURATION - 7.450 s</div></div>		<div></div>	<div>Steps</div> <div>Total - 5</div> <div>Pass - 5</div> <div>Fail - 0</div> <div>Skip - 0</div>	<div></div>
/ 3:26:14.916 pm // 3:26:22.366 pm /				
Laptops and Notebook page test cases				
@smoke @regression @author_SP @sanity				

#	Step / Hook Details	Status	Duration
1	Given I am on the homepage	PASSED	0.000 s
2	And I hover on Laptops & Notebooks Tab and click	PASSED	0.393 s
3	And I click on "Show All Laptops & Notebooks"	PASSED	1.164 s
4	And I select Sort By "Price (High > Low)"	PASSED	0.904 s
5	Then I can see the Product price will arrange in High to Low order.	PASSED	0.235 s



Verify that user place order successfully

<div>PASSED</div>	<div>DURATION - 15.932 s</div>	<div></div>	<div>Steps</div> <div>Total - 26</div> <div>Pass - 26</div> <div>Fail - 0</div> <div>Skip - 0</div>	<div></div>
/ 3:26:22.373 pm // 3:26:38.305 pm /				
Laptops and Notebook page test cases				
@smoke @regression @author_SP				

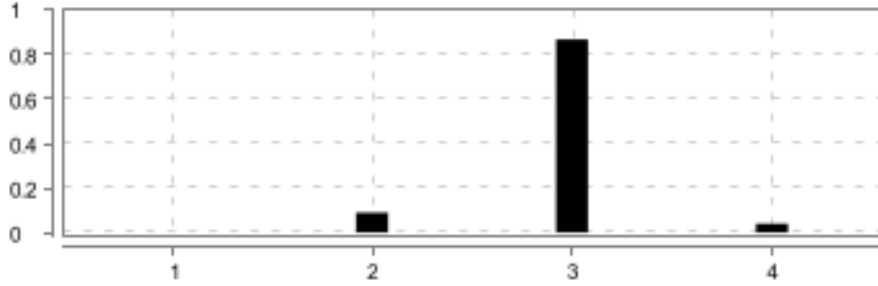

#	Step / Hook Details	Status	Duration
1	Given I am on the homepage	PASSED	0.001 s
2	And I hover on Laptops & Notebooks Tab and click	PASSED	0.178 s
3	And I click on "Show All Laptops & Notebooks"	PASSED	0.629 s
4	And I select Sort By "Price (High > Low)"	PASSED	0.535 s
5	And I select Product 'MacBook'	PASSED	0.870 s
6	Then I can see the text 'MacBook'	PASSED	0.067 s
7	And I click on 'Add To Cart' button	PASSED	0.069 s
8	Then I can see the message 'Success: You have added MacBook to your shopping cart!'	PASSED	0.558 s
9	And I click on link 'shopping cart' displayed into success message	PASSED	0.372 s
10	Then I can able to see the text "Shopping Cart"	PASSED	0.048 s
11	Then I can able to see the Product name "MacBook"	PASSED	0.033 s
12	And I change Quantity to 2	PASSED	0.083 s
13	And I click on 'Update' Tab	PASSED	0.572 s
14	Then I can see the message 'Success: You have modified your shopping cart!'	PASSED	0.035 s
15	Then I can see the Total £737.45	PASSED	0.030 s
16	And I click on 'Checkout' button	PASSED	0.337 s
17	Then I can see the text 'Checkout'	PASSED	0.040 s
18	Then I can see the Text 'New Customer'	PASSED	5.054 s
19	And I click on 'Guest Checkout' radio button	PASSED	0.063 s
20	And I click on 'Continue' tab	PASSED	0.054 s
21	And I fill the mandatory fields	PASSED	1.229 s
22	And I click on 'Continue' Button	PASSED	0.060 s
23	And I add Comments About your order into text area	PASSED	0.543 s
24	And I check the Terms & Conditions check box	PASSED	0.153 s
25	And I click on 'Continue' button	PASSED	0.123 s

#	Step / Hook Details	Status	Duration
26	Then I can see the message 'Warning: Payment method required!'	PASSED	0.228 s

User Accounts test cases

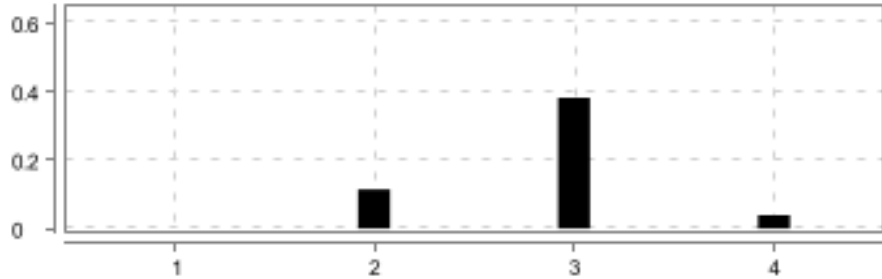

FAILED	DURATION - 1 m 53.320 s	Scenarios Total - 4 Pass - 2 Fail - 2 Skip - 0		Steps Total - 27 Pass - 16 Fail - 2 Skip - 9	
/ 3:26:38.305 pm // 3:28:31.625 pm /					

Verify user should navigate to register page successfully

PASSED	DURATION - 4.703 s		Steps Total - 4 Pass - 4 Fail - 0 Skip - 0	
/ 3:26:38.305 pm // 3:26:43.008 pm /				
User Accounts test cases				
@regression @author_SP @sanity				

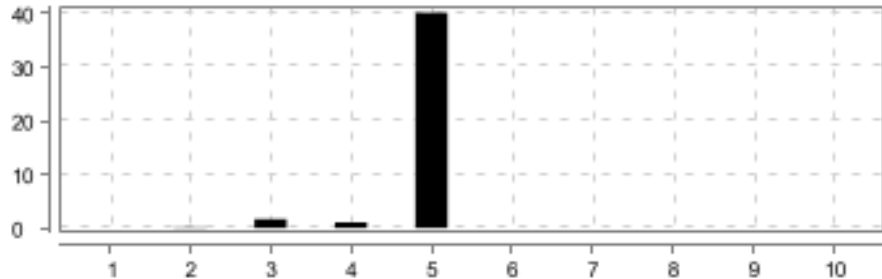

#	Step / Hook Details	Status	Duration
1	Given I am on the homepage	PASSED	0.000 s
2	And I click on My Account link	PASSED	0.090 s
3	And call the method selectMyAccountOptions method with parameter "Register"	PASSED	0.868 s
4	Then I can see the text 'Register Account'	PASSED	0.040 s

Verify user should navigate to login page successfully

<div>PASSED</div>	<div>DURATION - 4.467 s</div>	<div></div>	<div>Steps</div> <div>Total - 4</div> <div>Pass - 4</div> <div>Fail - 0</div> <div>Skip - 0</div>	<div></div>
<div>/ 3:26:43.011 pm // 3:26:47.478 pm /</div>				
<div>User Accounts test cases</div>				
<div>@smoke @regression @author_SP</div>				

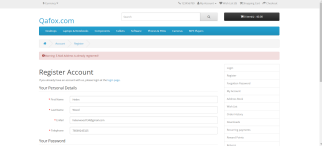
#	Step / Hook Details	Status	Duration
1	Given I am on the homepage	PASSED	0.000 s
2	And I click on My Account link	PASSED	0.114 s
3	And I call the method selectMyAccountOptions method with parameter "Login"	PASSED	0.382 s
4	Then I can see the text 'Returning Customer'	PASSED	0.039 s

Verify that user register account successfully

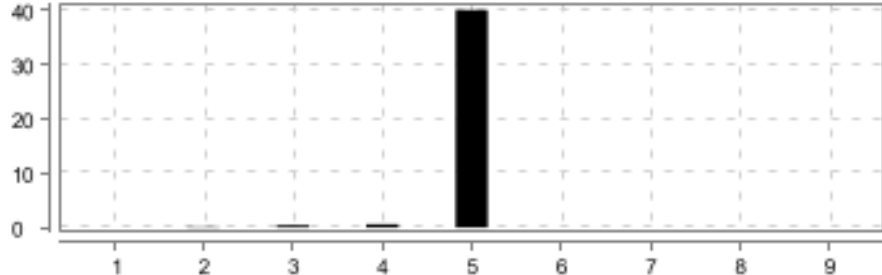

<div>FAILED</div> <div>DURATION - 53.172 s</div>			<div>Steps</div> <div>Total - 10</div> <div>Pass - 4</div> <div>Fail - 1</div> <div>Skip - 5</div>	
/ 3:26:47.482 pm // 3:27:40.654 pm /				
User Accounts test cases				
@regression @author_SP				

#	Step / Hook Details	Status	Duration
1	Given I am on the homepage	PASSED	0.000 s
2	And I click on My Account link	PASSED	0.127 s
3	And I can call the method selectMyAccountOptions method with parameter "Register"	PASSED	1.627 s
4	And I enter First Name and I enter Last Name and I enter Email and I enter Telephone and I enter Password and I enter Password Confirm and I select Subscribe Yes radio button and I click on Privacy Policy check box and I click on Continue button	PASSED	1.029 s
5	Then I can see the message 'Your Account Has Been Created!'	FAILED	40.125 s
	org.openqa.selenium.NoSuchElementException: no such element: Unable to locate element: {"method":"xpath","selector":"//h1[text()='Your Account Has Been Created!']"} (Session info: chrome=120.0.6099.72) For documentation on this error, please visit: https://www.selenium.dev/documentation/webdriver/troubleshooting/errors/no-such-element-exception Build info: version: '4.16.0', revision: '15400459dd*' System info: os.name: 'Windows 11', os.arch: 'amd64', os.version: '10.0', java.version: '17.0.8' Driver info: org.openqa.selenium.chrome.ChromeDriver		

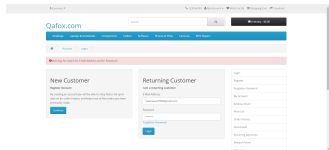
#	Step / Hook Details	Status	Duration
	<p>Command: [fe52ef4cae83f5c3f138d7778ae9337d, findElement {using=xpath, value=//h1[text()='Your Account Has Been Created!']}]</p> <p>Capabilities {acceptInsecureCerts: false, browserName: chrome, browserVersion: 120.0.6099.72, chrome: {chromedriverVersion: 120.0.6099.109 (3419140ab66..., userDataDir: C:\Users\shali\AppData\Loca...}, fedcm:accounts: true, goog:chromeOptions: {debuggerAddress: localhost:62173}, networkConnectionEnabled: false, pageLoadStrategy: normal, platformName: windows, proxy: Proxy(), se:cdp: ws://localhost:62173/devtoo..., se:cdpVersion: 120.0.6099.72, setWindowRect: true, strictFileInteractability: false, timeouts: {implicit: 0, pageLoad: 300000, script: 30000}, unhandledPromptBehavior: dismiss and notify, webauthn:extension:credBlob: true, webauthn:extension:largeBlob: true, webauthn:extension:minPinLength: true, webauthn:extension:prf: true, webauthn:virtualAuthenticators: true} Session ID: fe52ef4cae83f5c3f138d7778ae9337d</p> <p>at java.base/jdk.internal.reflect.NativeConstructorAccessorImpl.newInstance0(Native Method)</p> <p>at java.base/jdk.internal.reflect.NativeConstructorAccessorImpl.newInstance(NativeConstructorAccessorImpl.java:77)</p> <p>at java.base/jdk.internal.reflect.DelegatingConstructorAccessorImpl.newInstance(DelegatingConstructorAccessorImpl.java:45)</p> <p>at java.base/java.lang.reflect.Constructor.newInstanceWithCaller(Constructor.java:499)</p> <p>at java.base/java.lang.reflect.Constructor.newInstance(Constructor.java:480)</p> <p>at org.openqa.selenium.remote.codec.w3c.W3CHttpResponseCodec.createException(W3CHttpResponseCodec.java:200)</p> <p>at org.openqa.selenium.remote.codec.w3c.W3CHttpResponseCodec.decode(W3CHttpResponseCodec.java:133)</p> <p>at org.openqa.selenium.remote.codec.w3c.W3CHttpResponseCodec.decode(W3CHttpResponseCodec.java:52)</p> <p>at org.openqa.selenium.remote.HttpCommandExecutor.execute(HttpCommandExecutor.java:191)</p> <p>at org.openqa.selenium.remote.service.DriverCommandExecutor.invokeExecute(DriverCommandExecutor.java:200)</p> <p>at org.openqa.selenium.remote.service.DriverCommandExecutor.execute(DriverCommandExecutor.java:175)</p> <p>at org.openqa.selenium.remote.RemoteWebDriver.execute(RemoteWebDriver.java:523)</p> <p>at org.openqa.selenium.remote.ElementLocation\$ElementFinder\$2.findElement(ElementLocation.java:165)</p> <p>at org.openqa.selenium.remote.ElementLocation.findElement(ElementLocation.java:59)</p> <p>at org.openqa.selenium.remote.RemoteWebDriver.findElement(RemoteWebDriver.java:360)</p> <p>at org.openqa.selenium.remote.RemoteWebDriver.findElement(RemoteWebDriver.java:354)</p> <p>at org.openqa.selenium.support.pagefactory.DefaultElementLocator.findElement(DefaultElementLocator.java:68)</p> <p>at org.openqa.selenium.support.pagefactory.internal.LocatingElementHandler.invoke(LocatingElementHandler.java:38)</p> <p>at jdk.proxy2/jdk.proxy2.\$Proxy29.getText(Unknown Source)</p> <p>at com.tutorialsninja.demo.utility.Utility.getTextFromElement(Utility.java:63)</p> <p>at com.tutorialsninja.demo.pages.MyAccountsPage.getTextAccountCreated(MyAccountsPage.java:128)</p> <p>at com.tutorialsninja.demo.steps.MyAccountSteps.iCanSeeTheMessageYourAccountHasBeenCreated(MyAccountSteps.java:50)</p> <p>at ?.I can see the message 'Your Account Has Been Created!' (file:///C:/Users/shali/IdeaProjects/tutorials-ninja-sw6/src/test/resources/features/myaccounttest.feature:23)</p> <p>* Not displayable characters are replaced by '?'. </p>		
6	And I click on Continue button	SKIPPED	0.000 s
7	And I click on my Accounts Link.	SKIPPED	0.000 s
8	And I call the method "selectMyAccountOptions" method and pass the parameter "Logout"	SKIPPED	0.000 s
9	Then I can see the text 'Account Logout'	SKIPPED	0.000 s
10	And I click on the continue button	SKIPPED	0.000 s
	AFTER - com.tutorialsninja.demo.steps.Hooks.tearDown(io.cucumber.java.Scenario)	PASSED	0.407 s
	Verify that user register account successfully		

#	Step / Hook Details	Status	Duration
			



Verify that user should Login and Logout successfully

<div>FAILED</div> <div>DURATION - 50.964 s</div>			<div>Steps</div> <div>Total - 9</div> <div>Pass - 4</div> <div>Fail - 1</div> <div>Skip - 4</div>	
/ 3:27:40.661 pm // 3:28:31.625 pm /				
User Accounts test cases				
@regression @author_SP				

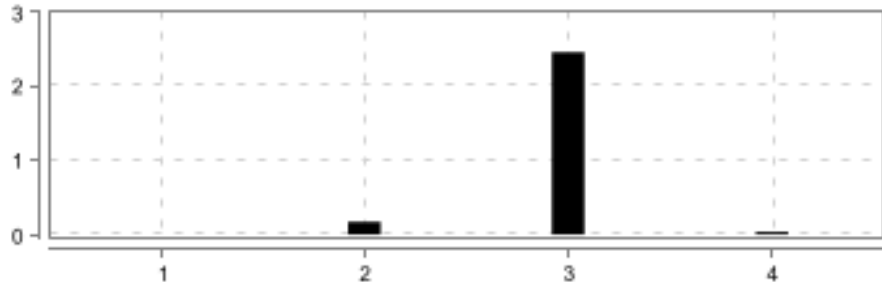

#	Step / Hook Details	Status	Duration
1	Given I am on the homepage	PASSED	0.000 s
2	And I click on My Account link	PASSED	0.122 s
3	And I can call the method selectMyAccountOptions method with the parameter "Login"	PASSED	0.423 s
4	And I enter Email address and and I enter Password and I click on Login button	PASSED	0.629 s
5	Then I can see the text "My Account"	FAILED	40.115 s
	<p>org.openqa.selenium.NoSuchElementException: no such element: Unable to locate element: {"method":"xpath","selector":"//h2[text()='My Account']"} (Session info: chrome=120.0.6099.72) For documentation on this error, please visit: https://www.selenium.dev/documentation/webdriver/troubleshooting/errors#no-such-element-exception Build info: version: '4.16.0', revision: '15400459dd*' System info: os.name: 'Windows 11', os.arch: 'amd64', os.version: '10.0', java.version: '17.0.8' Driver info: org.openqa.selenium.chrome.ChromeDriver Command: [b83336b0461c0be5446ed08206346c4a, findElement {using=xpath, value=//h2[text()='My Account']}] Capabilities {acceptInsecureCerts: false, browserName: chrome, browserVersion: 120.0.6099.72, chrome: {chromedriverVersion: 120.0.6099.109 (3419140ab66..., userDataDir: C:\Users\shali\AppData\Loca...}, fedcm:accounts: true, goog:chromeOptions: {debuggerAddress: localhost:62214}, networkConnectionEnabled: false, pageLoadStrategy: normal, platformName: windows, proxy: Proxy(), se:cdp: ws://localhost:62214/devtoo..., se:cdpVersion: 120.0.6099.72, setWindowRect: true, strictFileInteractability: false, timeouts: {implicit: 0, pageLoad: 300000, script: 30000}, unhandledPromptBehavior: dismiss and notify, webauthn:extension:credBlob: true, webauthn:extension:largeBlob: true, webauthn:extension:minPinLength: true, webauthn:extension:prf: true, webauthn:virtualAuthenticators: true} Session ID: b83336b0461c0be5446ed08206346c4a</p> <p>at java.base/jdk.internal.reflect.NativeConstructorAccessorImpl.newInstance0(Native Method) at java.base/jdk.internal.reflect.NativeConstructorAccessorImpl.newInstance(NativeConstructorAccessorImpl.java:77) at java.base/jdk.internal.reflect.DelegatingConstructorAccessorImpl.newInstance(DelegatingConstructorAccessorImpl.java:45) at java.base/java.lang.reflect.Constructor.newInstanceWithCaller(Constructor.java:499)</p>		

#	Step / Hook Details	Status	Duration
	<pre> at java.base/java.lang.reflect.Constructor.newInstance(Constructor.java:480) at org.openqa.selenium.remote.codec.w3c.W3CHttpResponseCodec.createException(W3CHttpResponseCodec.java:200) at org.openqa.selenium.remote.codec.w3c.W3CHttpResponseCodec.decode(W3CHttpResponseCodec.java:133) at org.openqa.selenium.remote.codec.w3c.W3CHttpResponseCodec.decode(W3CHttpResponseCodec.java:52) at org.openqa.selenium.remote.HttpCommandExecutor.execute(HttpCommandExecutor.java:191) at org.openqa.selenium.remote.service.DriverCommandExecutor.invokeExecute(DriverCommandExecutor.java:200) at org.openqa.selenium.remote.service.DriverCommandExecutor.execute(DriverCommandExecutor.java:175) at org.openqa.selenium.remote.RemoteWebDriver.execute(RemoteWebDriver.java:523) at org.openqa.selenium.remote.ElementLocation\$ElementFinder\$2.findElement(ElementLocation.java:165) at org.openqa.selenium.remote.ElementLocation.findElement(ElementLocation.java:59) at org.openqa.selenium.remote.RemoteWebDriver.findElement(RemoteWebDriver.java:360) at org.openqa.selenium.remote.RemoteWebDriver.findElement(RemoteWebDriver.java:354) at org.openqa.selenium.support.pagefactory.DefaultElementLocator.findElement(DefaultElementLocator.java:68) at org.openqa.selenium.support.pagefactory.internal.LocatingElementHandler.invoke(LocatingElementHandler.java:38) at jdk.proxy2/jdk.proxy2.\$Proxy29.getText(Unknown Source) at com.tutorialsninja.demo.utility.Utility.getTextFromElement(Utility.java:63) at com.tutorialsninja.demo.pages.MyAccountsPage.getTextMyAccount(MyAccountsPage.java:144) at com.tutorialsninja.demo.steps.MyAccountSteps.iCanSeeTheTextMyAccount(MyAccountSteps.java:96) at ?.I can see the text "My Account"(file:///C:/Users/shali/IdeaProjects/tutorials-ninja-sw6/src/test/resources/features/myaccounttest.feature:36) * Not displayable characters are replaced by '?'. </pre>		
6	And I click on the My Account Link.	SKIPPED	0.000 s
7	And I call the method "selectMyAccountOptions" method and pass the parameter "Logout"	SKIPPED	0.000 s
8	Then I can see text "Account Logout"	SKIPPED	0.000 s
9	And I click on Continue button	SKIPPED	0.000 s
	AFTER - com.tutorialsninja.demo.steps.Hooks.tearDown(io.cucumber.java.Scenario)	PASSED	0.451 s
	Verify that user should Login and Logout successfully		
			

Verify user should navigate to the pages successfully

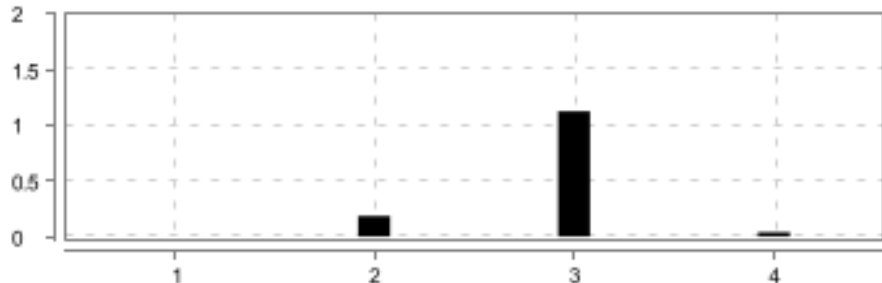

<div>PASSED</div>	<div>DURATION - 56.737 s</div>	<div>Scenarios</div> <div>Total - 3</div> <div>Pass - 3</div> <div>Fail - 0</div> <div>Skip - 0</div>	<div></div>	<div>Steps</div> <div>Total - 12</div> <div>Pass - 12</div> <div>Fail - 0</div> <div>Skip - 0</div>	<div></div>
<div>/ 3:28:31.631 pm // 3:29:28.368 pm /</div>					

Verify user should navigate to desktops page successfully

<div>PASSED</div>	<div>DURATION - 12.837 s</div>		<div>Steps</div> <div>Total - 4</div> <div>Pass - 4</div> <div>Fail - 0</div> <div>Skip - 0</div>	
/ 3:28:31.631 pm // 3:28:44.468 pm /				
Verify user should navigate to the pages successfully				
@regression @author_SP @sanity				

#	Step / Hook Details	Status	Duration
1	Given I am on the homepage	PASSED	0.001 s
2	And I hover on the Desktops tab and click	PASSED	0.172 s
3	And call selectMenu method and pass the menu "Show AllDesktops"	PASSED	2.459 s
4	Then I can see the text 'Desktops'	PASSED	0.036 s

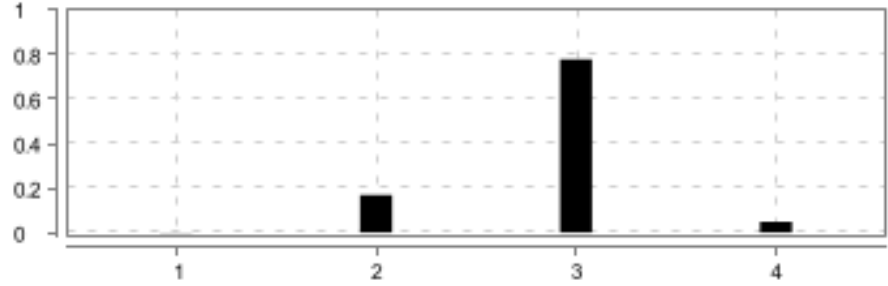

Verify user should navigate to LaptopsAndNotebooks page successfully

PASSED		DURATION - 10.762 s			<div>Steps</div> <div>Total - 4</div> <div>Pass - 4</div> <div>Fail - 0</div> <div>Skip - 0</div>	
/ 3:28:44.473 pm // 3:28:55.235 pm /						
Verify user should navigate to the pages successfully						
@smoke @regression @author_SP						

#	Step / Hook Details	Status	Duration
1	Given I am on the homepage	PASSED	0.000 s

#	Step / Hook Details	Status	Duration
2	And I hover on the Laptops & Notebooks tab and click	PASSED	0.186 s
3	And call selectMenu method and pass the menu "Show AllLaptops & Notebooks"	PASSED	1.125 s
4	Then I can see the text 'Laptops & Notebooks'	PASSED	0.039 s

Verify user should navigate to Components page successfully

PASSED	DURATION - 33.133 s		<div>Steps</div> <div>Total - 4</div> <div>Pass - 4</div> <div>Fail - 0</div> <div>Skip - 0</div>	
/ 3:28:55.235 pm // 3:29:28.368 pm /				
Verify user should navigate to the pages successfully				
@regression @author_SP				

#	Step / Hook Details	Status	Duration
1	Given I am on the homepage	PASSED	0.002 s
2	And I hover on the Components tab and click	PASSED	0.169 s
3	And call selectMenu method and pass the menu "Show AllComponents"	PASSED	0.779 s
4	Then I can see the text 'Components'	PASSED	0.048 s