

Credit Card Transaction Report

55M

Revenue

45M

Amount

8M

Intrest

1M

Count

Card_category	Sum of Revenue	Sum of total_trans_amt	Sum of interest_earned
Blue	46139398	36957875	6495888
Gold	2454072	2024078	373784
Platinum	1135608	953314	161629
Silver	5586332	4586746	812081
Total	55315410	44522013	7843382

Q4

796.68M

Q3

734.04M

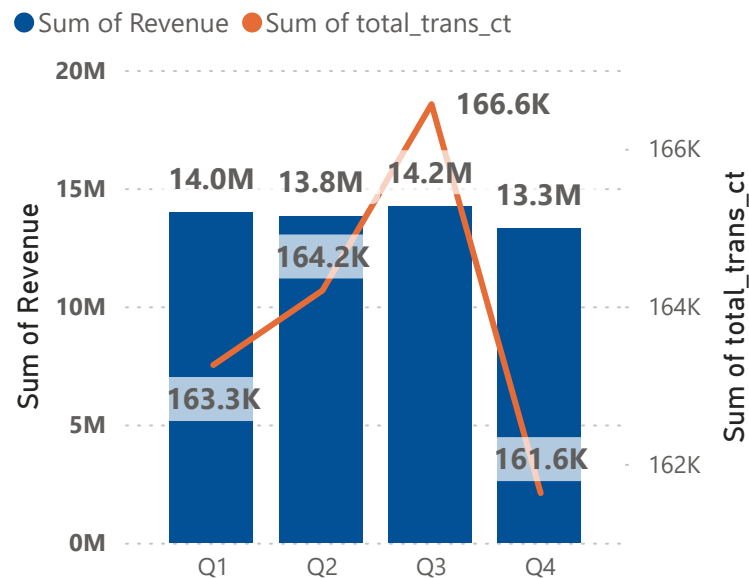
Q2

715.38M

Q1

710.63M

QTR Revenue and total trans count



week_start_date

All

F

M

Silver

Blue

Gold

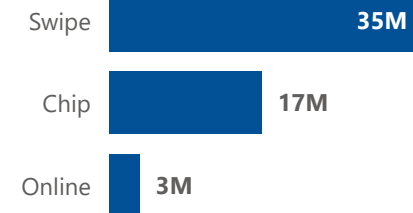
Platinum

Med

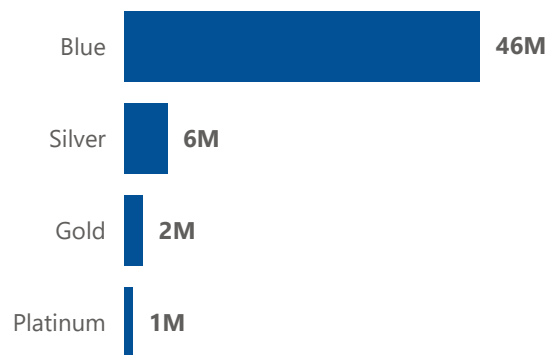
Low

High

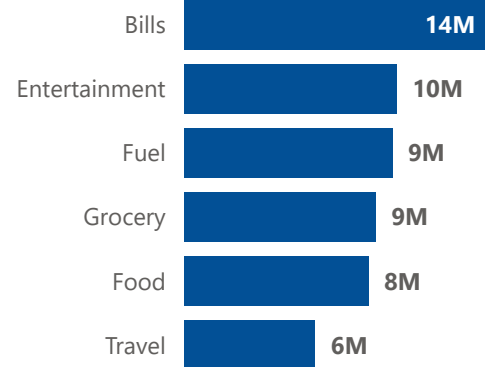
Revenue by Use Chip



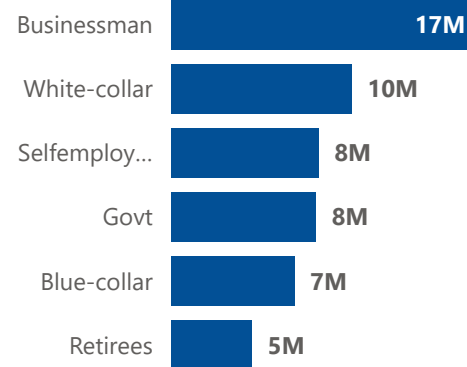
Revenue by Card Type



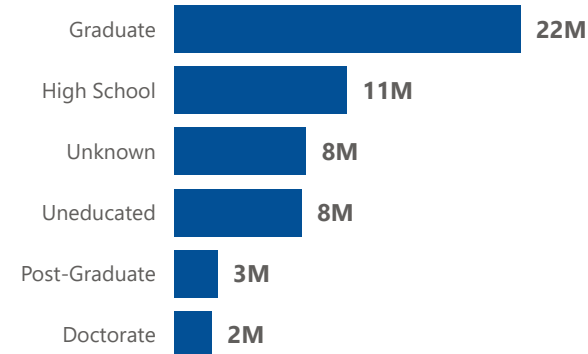
Revenue by Expenditure type



Revenue by Customer Job



Revenue by Education Level



Credit Card Customer Report

55M

Revenue

576M

Income

8M

Intrest

3.19

CSS

Q4

796.68M

Q3

734.04M

Q2

715.38M

Q1

710.63M

week_start_date

All

Silver

Blue

Gold

Platinum

Swipe

Online

Chip

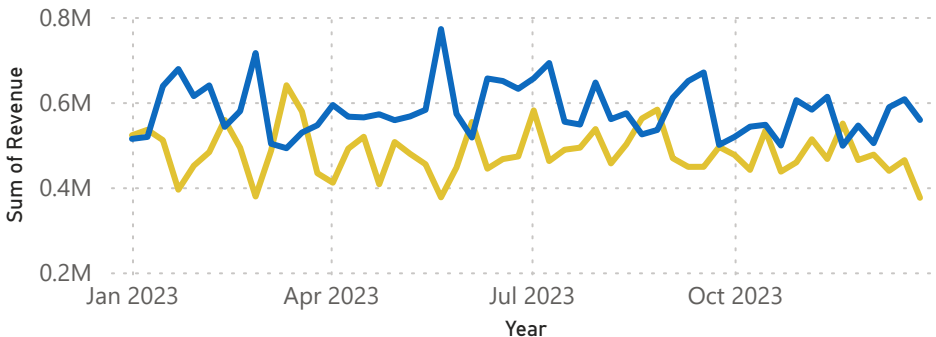
M

30M

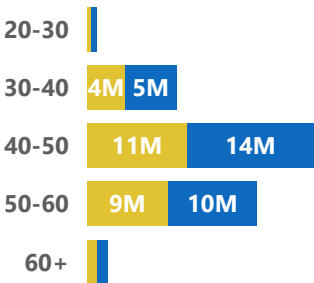
F

25M

Revenue by Week

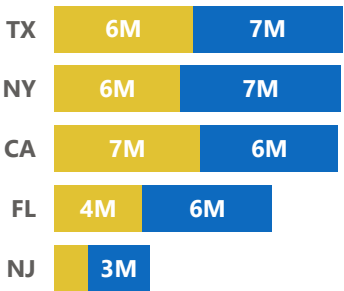


Revenue by Age Group

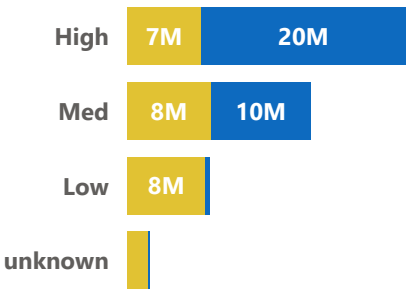


Customer job	Sum of Revenue	Sum of income	Sum of intrest earned
Blue-collar	6904279	72262158	952801
Businessman	17387832	186959919	2539390
Govt	8111701	88773989	1160016
Retirees	4535184	48675030	630359
Total	55315410	575914439	7843382

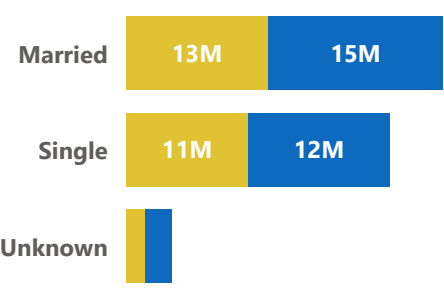
Top 5 States



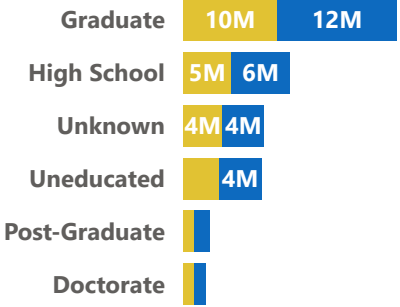
Revenue by Income



Revenue by Marital Status



Revenue by Education



Revenue by Dependent

