

HEALTHCARE MANAGEMENT PLATFORM


# MediCare Pro Healthcare System

Streamlining hospital operations and elevating patient care with intelligent automation.

✓ CENTRALIZE •  OPTIMIZE •  PERSONALIZE



PATIENT RECORDS  
Unified View



ANALYTICS  
+24% Efficiency



# Your Trusted Healthcare Technology Partner

We specialize in building secure, scalable, and patient-centric platforms that drive operational excellence for modern healthcare providers.



## EHR Integration

Deep expertise in HL7, FHIR, and API-led connectivity.



## Security & Compliance

HIPAA-compliant architecture with end-to-end encryption.



## Data Analytics

Turning clinical data into actionable business intelligence.



## Revenue Cycle

Automating workflows to minimize leakage and denials.

✓ SOC 2 Type II

✓ HIPAA Compliant

✓ 99.9% Uptime SLA

## Ready to Transform Your Operations?

1

### Schedule a Discovery Call

Let's discuss your specific operational challenges and goals.

2

### Customized Demo

See MediCare Pro in action with a tailored walkthrough.

3

### Rapid Pilot Program

Validate ROI with a 30-day pilot in select departments.



[sales@techzium.com](mailto:sales@techzium.com)



[techzium.com/medicarepro](https://techzium.com/medicarepro)



+1 (800) 555-0199

© 2026 TechZium Solutions. All rights reserved.

## CURRENT LANDSCAPE

# The Healthcare Operations Challenge

Fragmented legacy systems are creating data silos, reducing efficiency, and negatively impacting patient outcomes.

# 30%

**LOST OPERATIONAL REVENUE**

Due to inefficiencies and denials



### Fragmented Data Silos

Patient information is scattered across disconnected systems, leading to manual entry errors and incomplete clinical views.



### Delayed Scheduling

Inefficient manual booking processes cause long wait times, reduced provider utilization, and patient frustration.



### Revenue Leakage

Coding inconsistencies and lack of automated claims scrubbing result in higher denial rates and lost revenue.



### Limited Visibility

Without real-time dashboards, leadership lacks the insights needed to make data-driven decisions on resource allocation.



### Patient Experience Gaps

Disjointed digital touchpoints and lack of transparency lead to poor engagement and lower satisfaction scores.



### Compliance Complexity

Manual security workflows struggle to keep pace with evolving HIPAA regulations and data privacy demands.

# The MediCare Pro Solution

A unified platform designed to dismantle silos and build a smarter, more connected healthcare ecosystem.



## Centralized Operations Hub

Seamlessly connects patient, clinical, and administrative workflows into a single command center to eliminate data fragmentation.



## Unified Patient Records

Provides a longitudinal view of patient history, ensuring clinicians have instant access to accurate data to reduce medical errors.



## Automated Revenue Cycle

Streamlines billing with intelligent claims scrubbing and coding assistance to improve cash flow and reduce denials.



## Patient-Centric Experience

Empowers patients with self-service portals, automated appointment reminders, and digital check-in capabilities.



## Enterprise-Grade Security

Built with role-based access controls and encryption to ensure full HIPAA compliance and data integrity.



## Scalable Architecture

Cloud-native infrastructure designed to grow with your organization, from single clinics to multi-facility health systems.

# Core Platform Capabilities

A comprehensive suite of tools designed to cover every aspect of modern hospital management.



## Patient Records

- Longitudinal health history
- Customizable clinical notes
- ePrescribing & order sets



## Scheduling

- Multi-provider calendar
- Smart triage & waitlists
- Automated reminders



## Billing & Invoicing

- Automated coding assistance
- Real-time claims scrubbing
- Payer rule engine integration



## Analytics Dashboard

- Real-time operational KPIs
- Bed occupancy & throughput
- Revenue cycle visualization



## Interoperability

- HL7 & FHIR standard support
- Seamless lab & pharmacy integrations
- Secure data import/export APIs



## Access Controls

- Role-based permissions (RBAC)
- Comprehensive audit trails
- HIPAA/GDPR compliance tools



## Patient Engagement

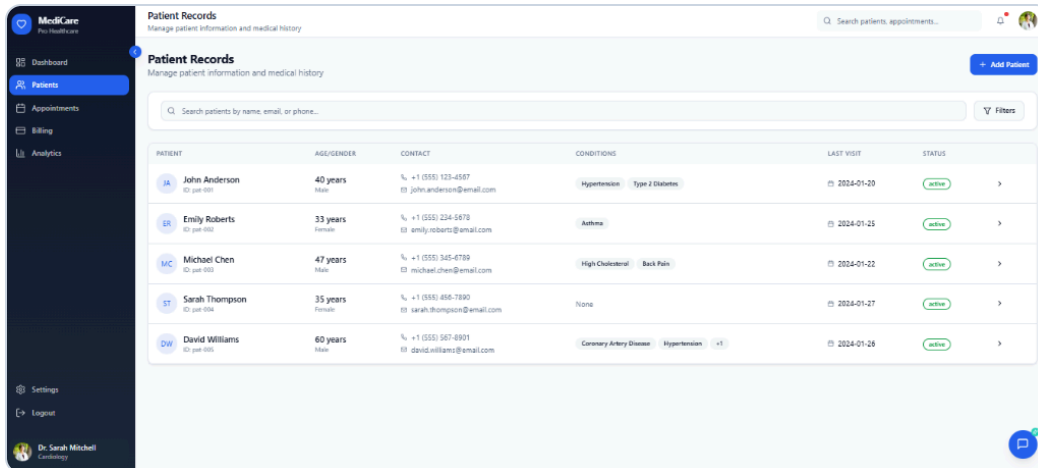
- Self-scheduling portal
- Secure messaging & notifications
- Telehealth integration

# Patient Records & Scheduling

Seamlessly integrated workflows that centralize patient data and optimize clinical operations.

## Patient Records Dashboard

Comprehensive patient profiles consolidating medical history, active conditions, and visit logs into a single, intuitive view.



The screenshot shows the 'Patient Records' dashboard. It features a sidebar with navigation options: Dashboard, Patients (selected), Appointments, Billing, and Analytics. The main content area has a search bar and a table of patient records. The table columns are: Patient, Age/Gender, Contact, Conditions, Last Visit, and Status. There are 6 patients listed.

PATIENT	AGE/GENDER	CONTACT	CONDITIONS	LAST VISIT	STATUS
John Anderson <small>ID: pat-001</small>	40 years Male	% +1 (555) 123-4567 <small>@ john.anderson@email.com</small>	Hypertension   Type 2 Diabetes	2024-01-20	active
Emily Roberts <small>ID: pat-002</small>	33 years Female	% +1 (555) 234-5678 <small>@ emily.roberts@email.com</small>	Asthma	2024-01-25	active
Michael Chen <small>ID: pat-003</small>	47 years Male	% +1 (555) 345-6789 <small>@ michael.chen@email.com</small>	High Cholesterol   Back Pain	2024-01-22	active
Sarah Thompson <small>ID: pat-004</small>	35 years Female	% +1 (555) 456-7890 <small>@ sarah.thompson@email.com</small>	None	2024-01-27	active
David Williams <small>ID: pat-005</small>	60 years Male	% +1 (555) 567-8901 <small>@ david.williams@email.com</small>	Coronary Artery Disease   Hypertension	2024-01-28	active

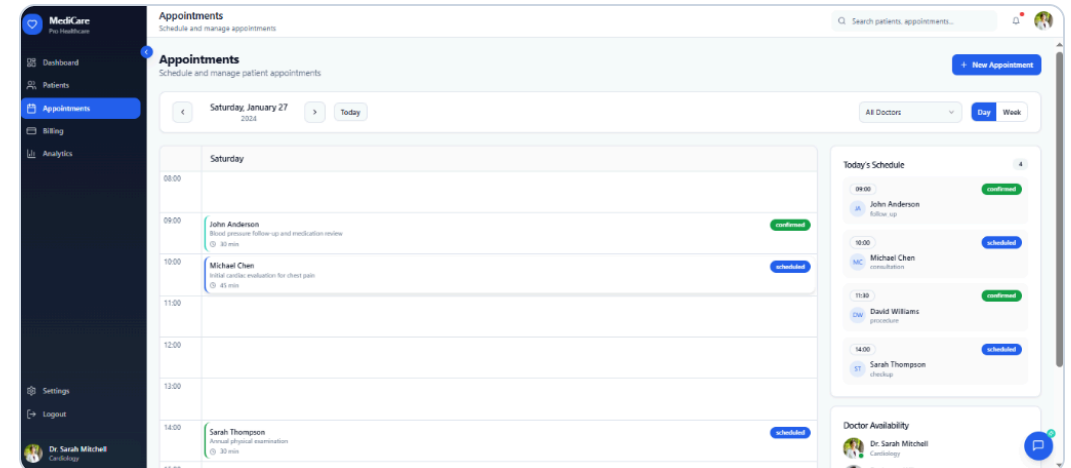
- ✓ Smart Search
- ✓ Unified Clinical View
- ✓ Active Status Tracking
- ✓ Condition Management

### IMPACT

Reduces information retrieval time by 35% with centralized patient data access.

## Smart Appointment Scheduling

Visual scheduling interface enabling efficient triage, drag-and-drop booking, and real-time provider availability tracking.



The screenshot shows the 'Appointments' dashboard. It features a sidebar with navigation options: Dashboard, Patients, Appointments (selected), Billing, and Analytics. The main content area shows a calendar view for Saturday, January 27, 2024. It includes a 'Today's Schedule' sidebar with a list of appointments and a 'Doctor Availability' sidebar.

Time	Appointment	Status
09:00	John Anderson Annual physical follow-up and medication review 30 min	Confirmed
10:00	Michael Chen Initial cardiac evaluation for chest pain 45 min	Scheduled
11:00		
12:00		
13:00		
14:00	Sarah Thompson Annual physical examination 30 min	Scheduled
15:00		

- ✓ Drag-and-Drop Booking
- ✓ Automated Reminders
- ✓ Real-time Availability
- ✓ Multi-Provider View

### IMPACT

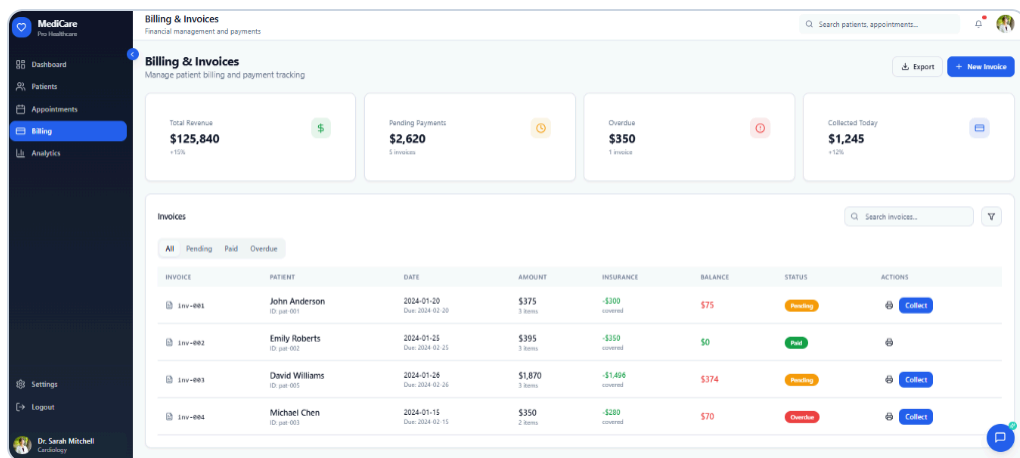
Minimizes scheduling conflicts and reduces patient no-shows by up to 20%.

# Billing & Analytics

Maximize revenue capture and drive operational excellence with data-driven insights.

## Intelligent Billing & Invoicing

Accelerate your revenue cycle with automated claims scrubbing, real-time eligibility checks, and smart coding suggestions.



✓ Real-time Eligibility

✓ Smart Coding Assist

✓ Claims Scrubbing

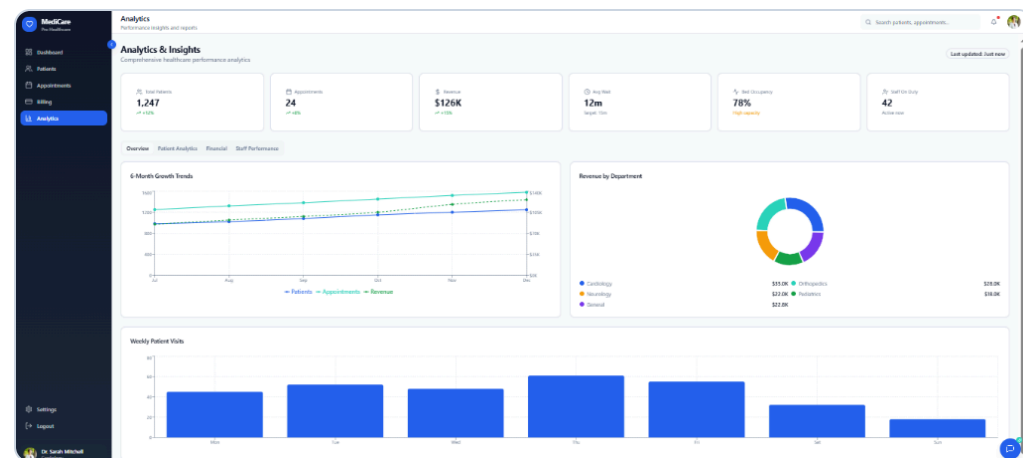
✓ One-click Invoicing

### FINANCIAL IMPACT

Reduce claim denials by 30% and accelerate Days Sales Outstanding (DSO) significantly.

## Medical Analytics Suite

Comprehensive executive dashboards tracking real-time KPIs across census, occupancy, LOS, and departmental productivity.



✓ Executive KPIs

✓ Census & Occupancy

✓ Revenue Trends

✓ Data-Driven Decisions

### OPERATIONAL IMPACT

Empower data-driven decision making for optimized resourcing and cost control.

# Business Value & ROI

Tangible operational improvements and financial returns that drive organizational growth.



25%

ADMIN EFFICIENCY

Reduction in manual documentation time



15%

FASTER REIMBURSEMENTS

Improved Days Sales Outstanding (DSO)



20%

NO-SHOW REDUCTION

Via automated reminders & smart fill



10%

HIGHER THROUGHPUT

More patients seen per provider hour

## Strategic Outcomes

ROI in < 8 Months



### Operational Efficiency

Eliminate redundant data entry and streamline handoffs between departments.



### Patient Experience

Shorter wait times, transparent billing, and proactive digital engagement.



### Risk & Compliance

Audit-ready workflows with automated HIPAA compliance checks and security logging.





# Contact Us

Ready to transform your healthcare operations? Our team is here to help you get started with MediCare Pro.



EMAIL US

**support@techziumsolutions.com**



VISIT WEBSITE

**techziumsolutions.com**



BUSINESS HOURS

**09:00 AM - 07:00 PM**

Saturday - Thursday



## Our Regional Hubs



### Riyadh

Saudi Arabia (KSA)



### Doha

Qatar



### Manama

Bahrain



### Muscat

Oman