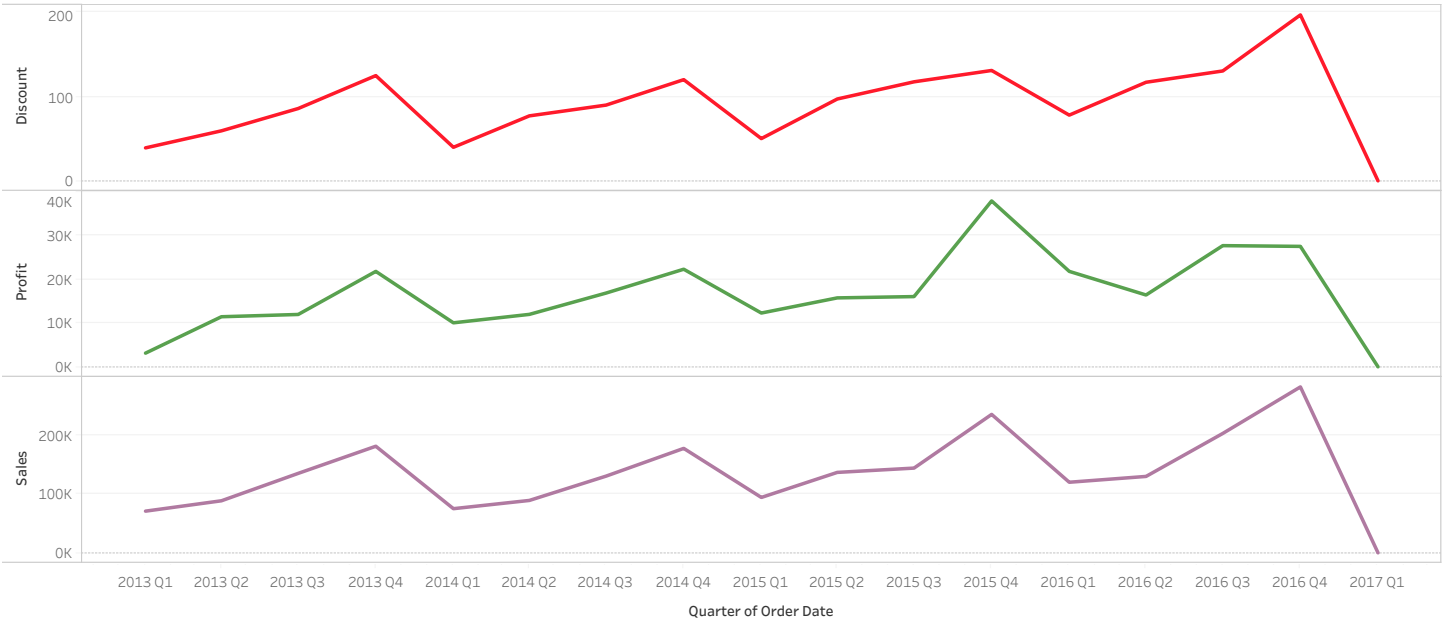


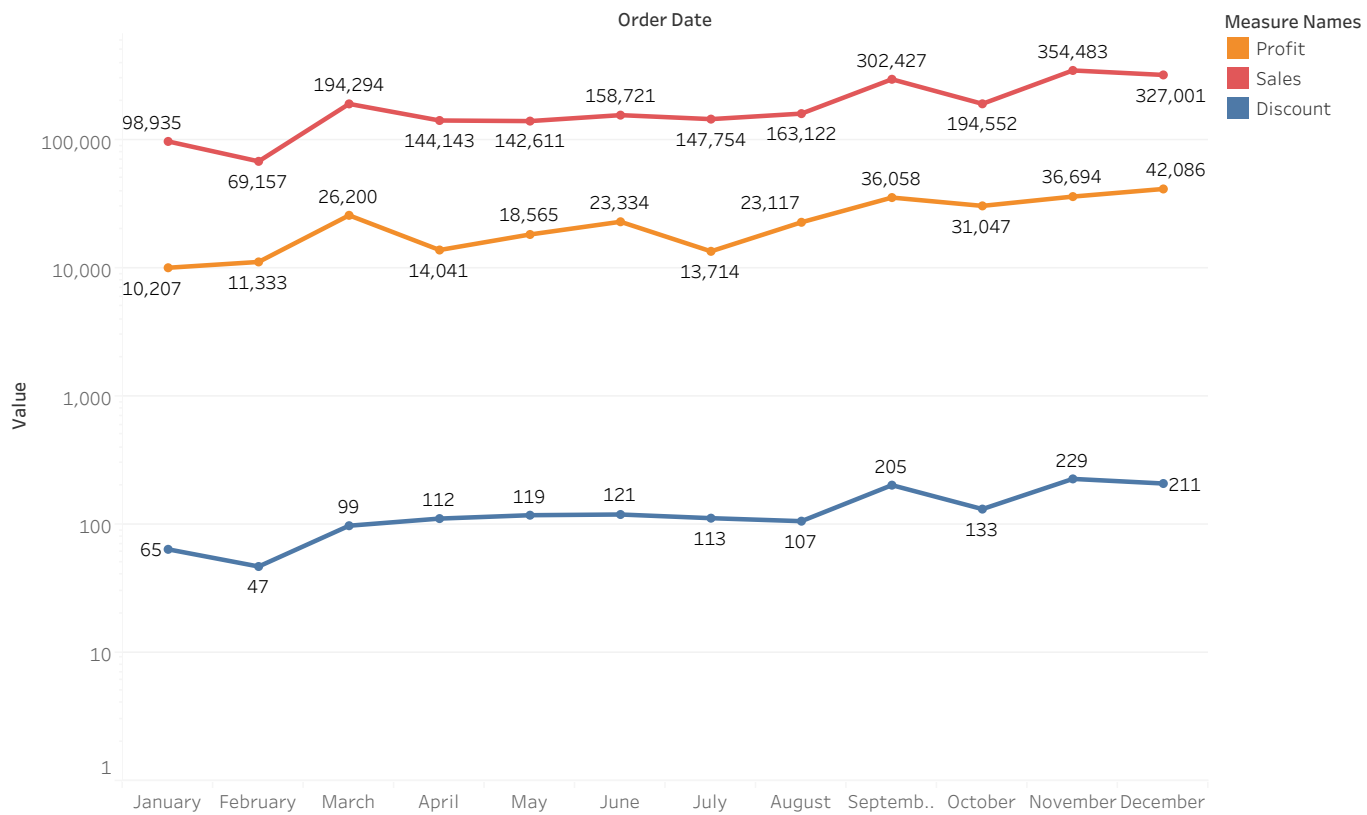
split fields

Ship Mode	Split_Ship_..	Split_Ship_..	
First Class	First	Class	351,428
Same Day	Same	Day	128,363
Second Class	Second	Class	459,194
Standard Class	Standard	Class	1,358,216

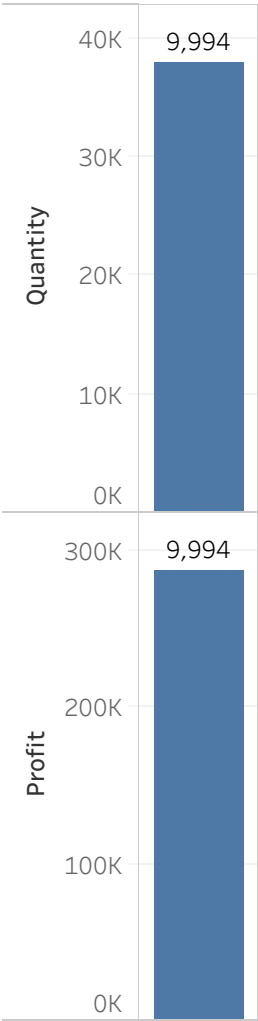
Multiple measures



multiple measures using measure values and names



count of
orders



Total Sales on Category,Sub category and segment

Category	Sub-Catego..	Segment		
		Consumer	Corporate	Home Office
Furniture	Bookcases	68,633	34,006	12,241
	Chairs	172,863	99,141	56,445
	Furnishings	49,620	25,001	17,084
	Tables	99,934	70,872	36,160
Office Supplies	Appliances	52,820	36,589	18,124
	Art	14,252	8,590	4,276
	Binders	118,161	51,560	33,691
	Envelopes	7,771	5,943	2,763
	Fasteners	1,681	783	560
	Labels	6,709	4,102	1,675
	Paper	36,324	23,883	18,272
	Storage	100,492	79,791	43,560
	Supplies	25,741	19,435	1,497
Technology	Accessories	87,105	48,191	32,085
	Copiers	69,819	46,829	32,880
	Machines	79,543	60,277	49,419
	Phones	169,933	91,153	68,921

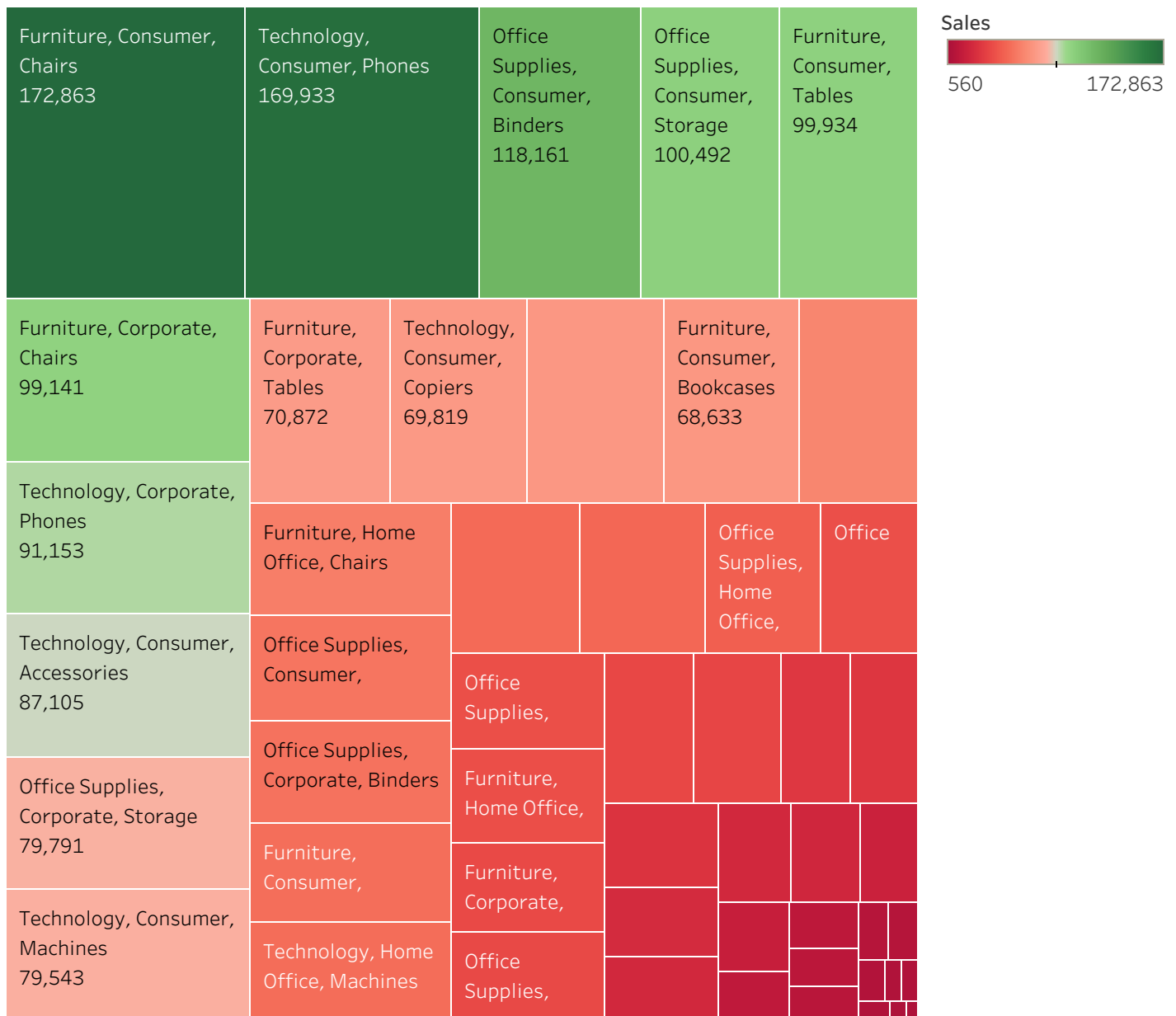
Total Sales(Combined field)

Category, Segment, Sub-Category (Combined)	
Furniture, Consumer, Chair..	172,863
Technology, Consumer, P..	169,933
Office Supplies, Consume..	118,161
Office Supplies, Consume..	100,492
Furniture, Consumer, Table..	99,934
Furniture, Corporate, Chair..	99,141
Technology, Corporate, P..	91,153
Technology, Consumer, Acc..	87,105
Office Supplies, Corporat..	79,791
Technology, Consumer, M..	79,543
Furniture, Corporate, Table..	70,872
Technology, Consumer, C..	69,819
Technology, Home Office, ..	68,921
Furniture, Consumer, Book..	68,633
Technology, Corporate, M..	60,277
Furniture, Home Office, C..	56,445
Office Supplies, Consume..	52,820
Office Supplies, Corporat..	51,560
Furniture, Consumer, Fur..	49,620
Technology, Home Office, ..	49,419
Technology, Corporate, A..	48,191
Technology, Corporate, C..	46,829
Office Supplies, Home Off..	43,560
Office Supplies, Corporat..	36,589
Office Supplies, Consume..	36,324
Furniture, Home Office, T..	36,160
Furniture, Corporate, Book..	34,006
Office Supplies, Home Off..	33,691
Technology, Home Office, ..	32,880
Technology, Home Office, ..	32,085
Office Supplies, Consume..	25,741
Furniture, Corporate, Fur..	25,001
Office Supplies, Corporat..	23,883
Office Supplies, Corporat..	19,435
Office Supplies, Home Off..	18,272
Office Supplies, Home Off..	18,124
Furniture, Home Office, F..	17,084
Office Supplies, Consume..	14,252
Furniture, Home Office, B..	12,241
Office Supplies, Corporat..	8,590
Office Supplies, Consume..	7,771
Office Supplies, Consume..	6,709
Office Supplies, Corporat..	5,943

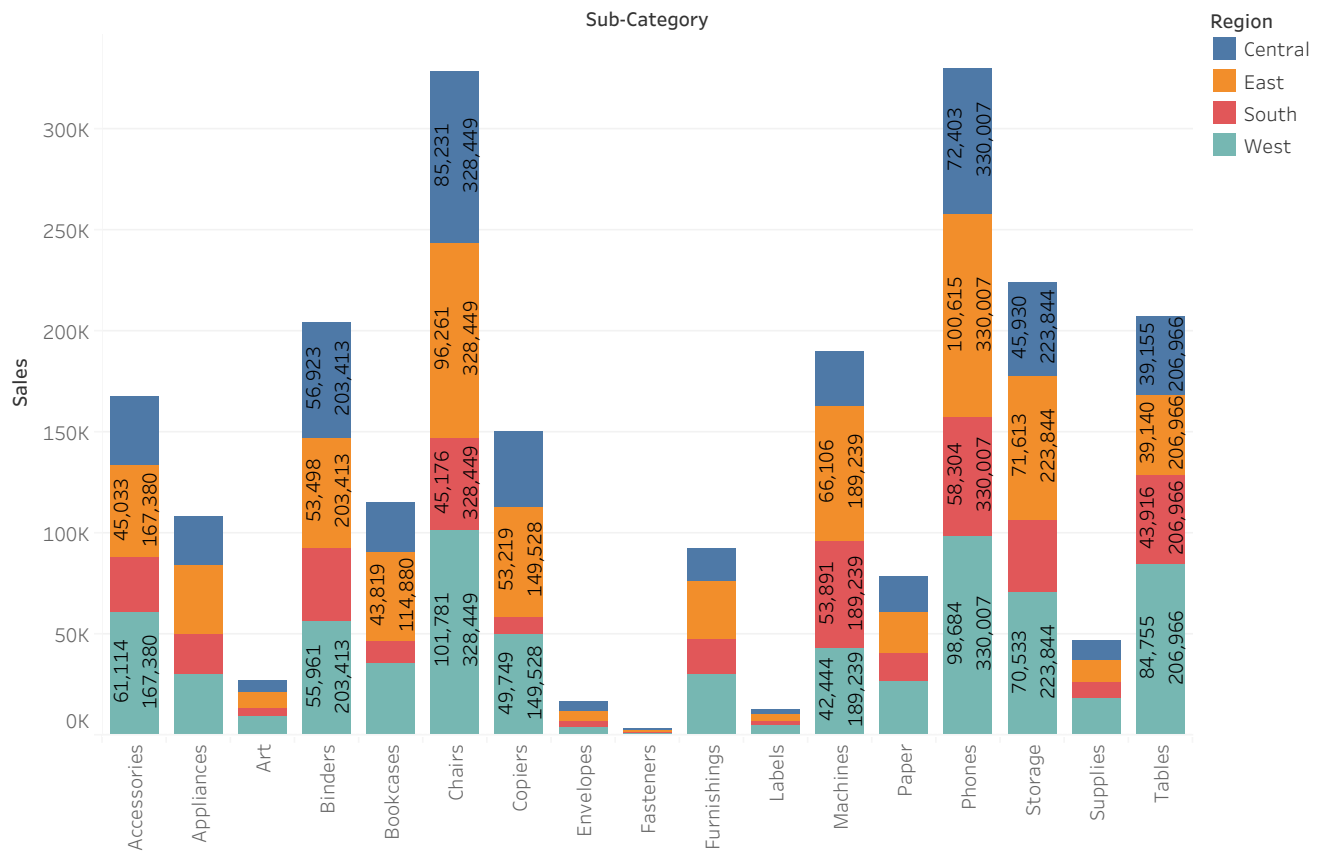
Total Sales(Combined field)

Category, Segment, Sub-Category (Combined)	
Office Supplies, Home Off..	4,276
Office Supplies, Corporat..	4,102
Office Supplies, Home Off..	2,763
Office Supplies, Consume..	1,681
Office Supplies, Home Off..	1,675
Office Supplies, Home Off..	1,497
Office Supplies, Corporat..	783
Office Supplies, Home Off..	560

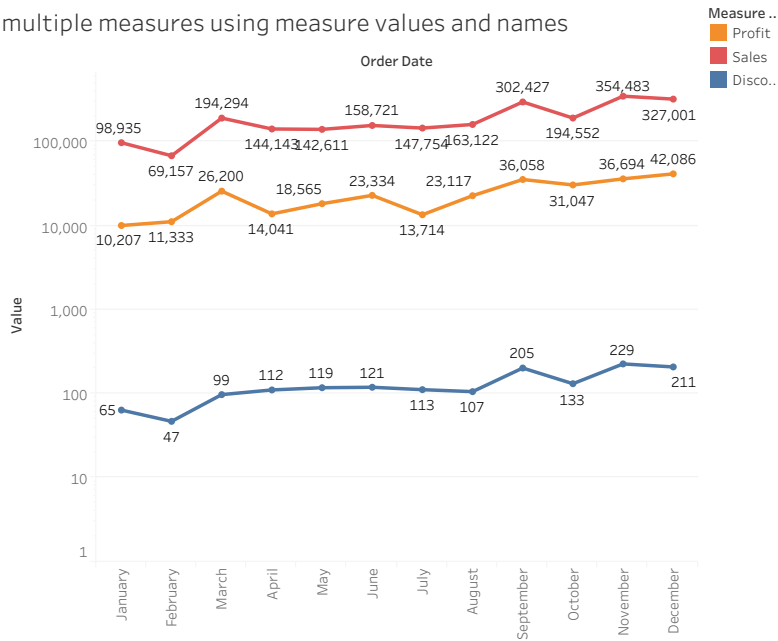
Total sales Category Sub Category Segment(Tree Map)



Sub Category Sales Region wise

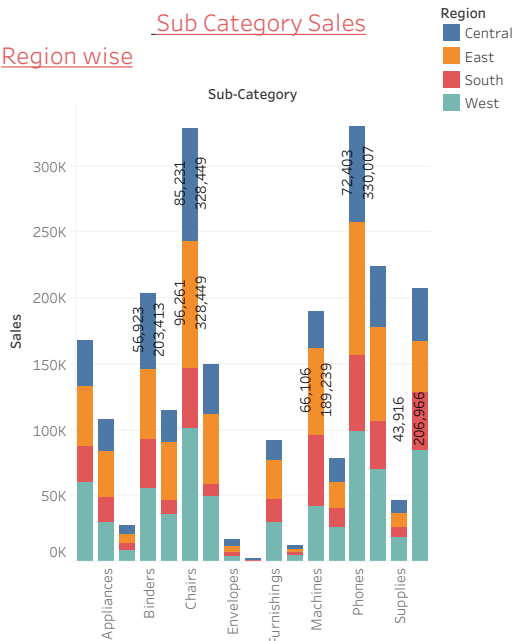


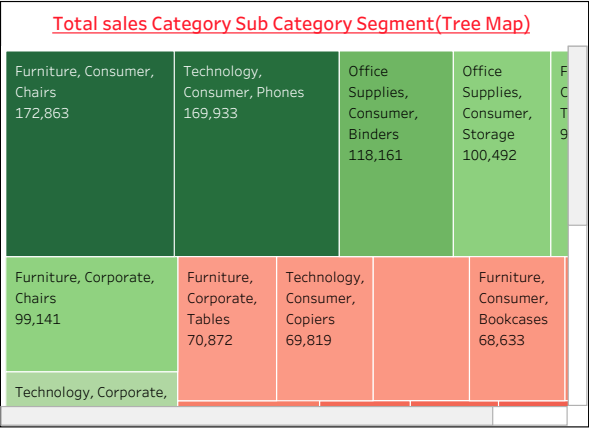
multiple measures using measure values and names



Sub Category Sales

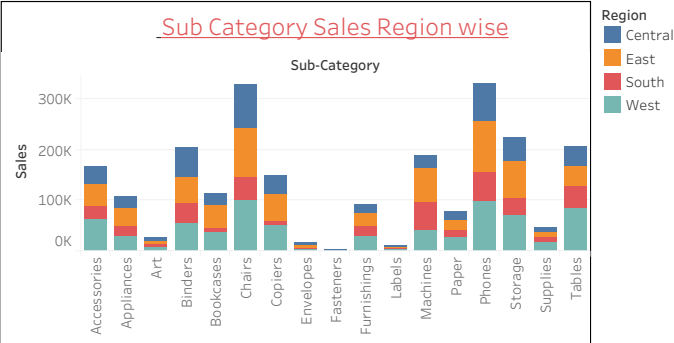
Region wise





Total Sales(Combined field)

Category, Segment, Sub-Category (Combined)	
Furniture, Consumer, Chal..	172,863
Technology, Consumer, P..	169,933
Office Supplies, Consume..	118,161



Total Sales on Category,Sub category and segment

Category	Sub-Catego..	Segment		
		Consumer	Corporate	Home Office
Furniture	Bookcases	68,633	34,006	12,500
	Chairs	172,863	99,141	56,000
	Furnishings	49,620	25,001	17,000
	Tables	99,934	70,872	36,000
Office Supplies	Appliances	52,820	36,589	18,000
	Art	14,252	8,590	4,000