

Cucumber Report

19 Dec 2023, 18:20:06

Start : Dec 19, 6:13:45.673 pm

End : Dec 19, 6:20:03.278 pm

Duration : 6 m 17.605 s

Features

Scenarios

Steps

PASSED - 3

FAILED - 1

SKIPPED - 0

PASSED - 15

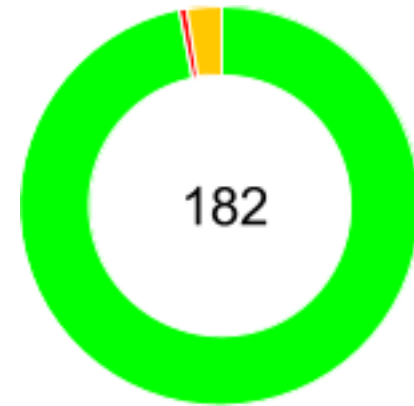
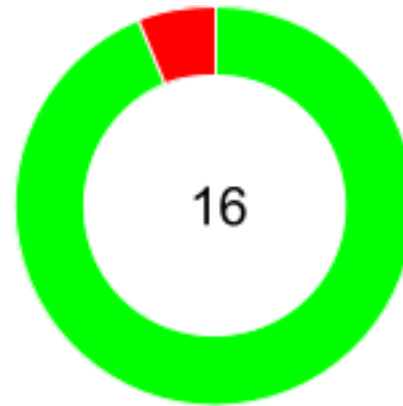
FAILED - 1

SKIPPED - 0

PASSED - 176

FAILED - 1

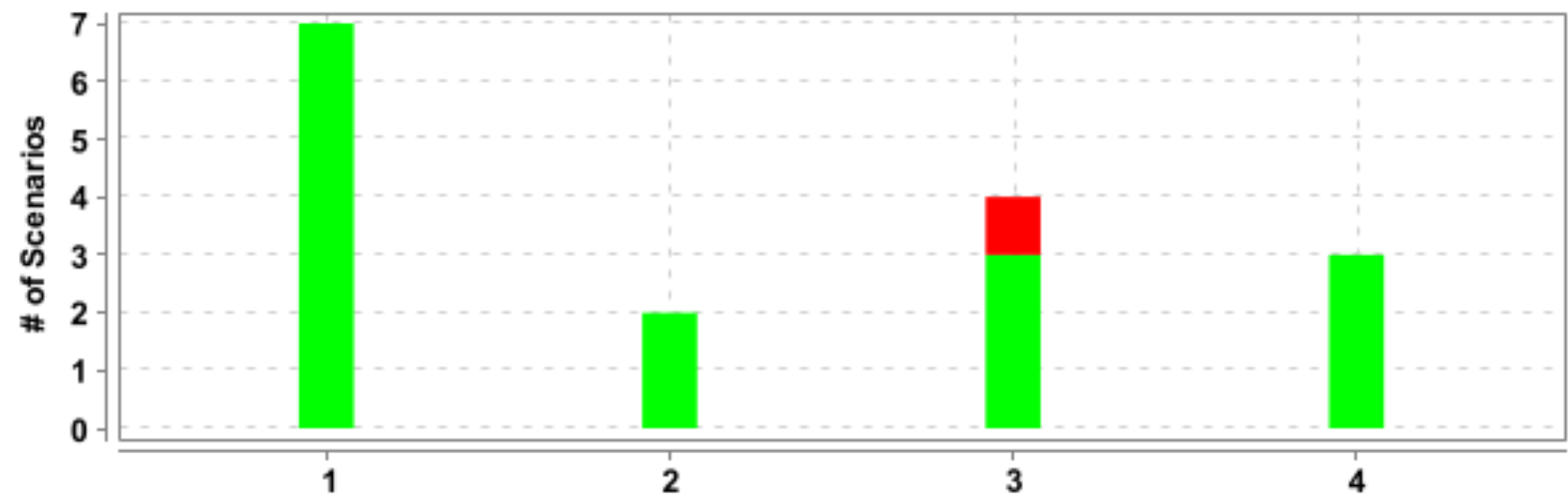
SKIPPED - 5



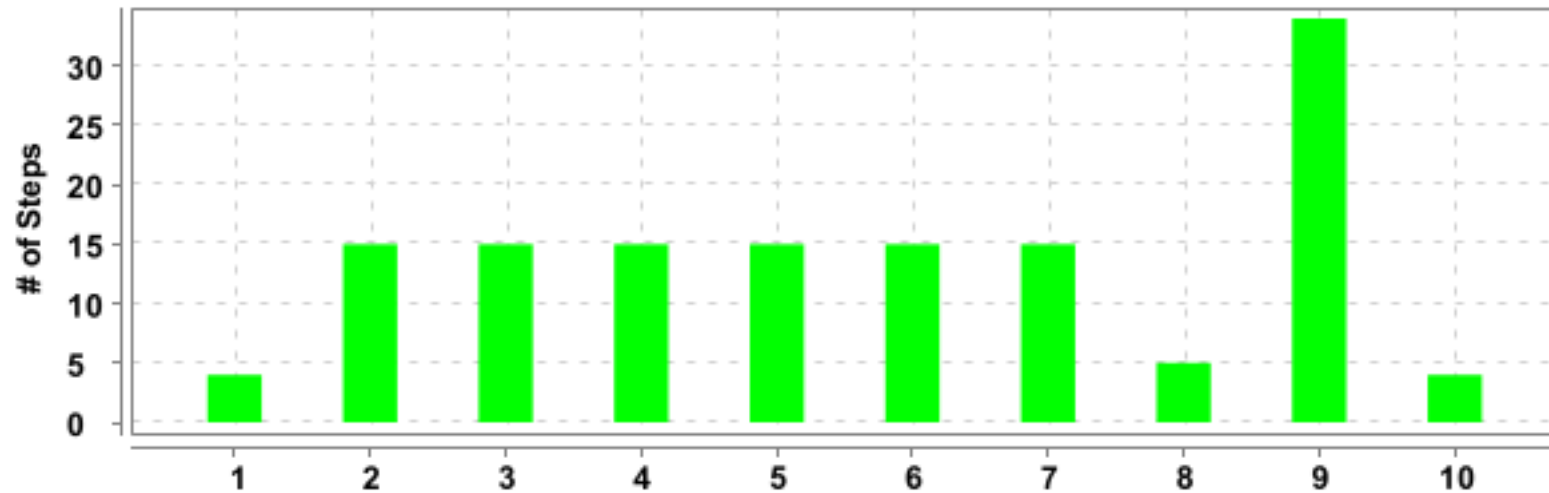
Feature		Scenario				Step			
Name	Duration	T	P	F	S	T	P	F	S
<u>verifyProductArrangeInAlphaBaticalOrder</u>	2 m 27.836 s	7	7	0	0	94	94	0	0
<u>Laptops & Notebooks Feature</u>	50.143 s	2	2	0	0	39	39	0	0
<u>My Account Test</u>	2 m 27.150 s	4	3	1	0	37	31	1	5
<u>Top Menu Feature</u>	32.448 s	3	3	0	0	12	12	0	0

#	Feature Name	Scenario Name
1	<u>My Account Test</u>	<u>Verify That User Register Account Successfully</u>

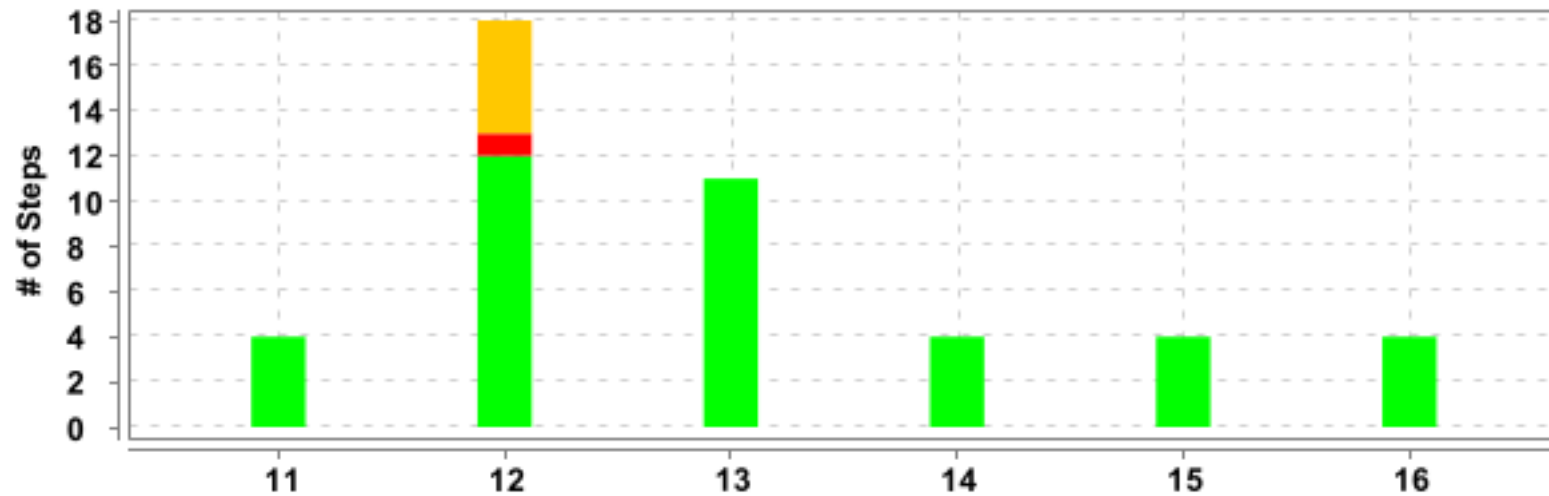
TAG	Scenario				Feature			
Name	T	P	F	S	T	P	F	S
@smoke	14	14	0	0	4	3	1	0
@regression	16	15	1	0	4	3	1	0
@author_Hiren_Italia	12	12	0	0	3	3	0	0
@sanity	6	6	0	0	4	3	1	0



#	Feature Name	T	P	F	S	Duration
1	<u>verifyProductArrangeInAlphaBaticalOrder</u>	7	7	0	0	2 m 27.836 s
2	<u>Laptops & Notebooks Feature</u>	2	2	0	0	50.143 s
3	<u>My Account Test</u>	4	3	1	0	2 m 27.150 s
4	<u>Top Menu Feature</u>	3	3	0	0	32.448 s


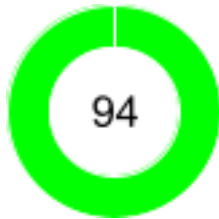


#	Feature Name	Scenario Name	T	P	F	S	Duration
1	<u>verifyProductArrangeInAlphaBaticalOrder</u>	<u>verify Product Arrange In AlphaBatical Order</u>	4	4	0	0	12.563 s
2		<u>Verify Product Added To Shopping Cart Successfully</u>	15	15	0	0	16.765 s
3		<u>Verify Product Added To Shopping Cart Successfully</u>	15	15	0	0	16.516 s
4		<u>Verify Product Added To Shopping Cart Successfully</u>	15	15	0	0	16.321 s
5		<u>Verify Product Added To Shopping Cart Successfully</u>	15	15	0	0	15.647 s
6		<u>Verify Product Added To Shopping Cart Successfully</u>	15	15	0	0	33.018 s
7		<u>Verify Product Added To Shopping Cart Successfully</u>	15	15	0	0	36.810 s
8	<u>Laptops & Notebooks Feature</u>	<u>User should see the products as price high to low</u>	5	5	0	0	11.384 s
9		<u>User should see the products as price high to low</u>	34	34	0	0	38.752 s
10	<u>My Account Test</u>	<u>Verify User Should Navigate To Register Page Successfully</u>	4	4	0	0	55.084 s

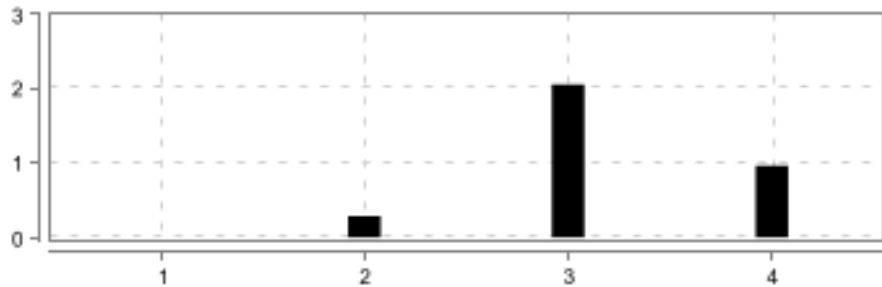



#	Feature Name	Scenario Name	T	P	F	S	Duration
11	<u>My Account Test</u>	<u>Verify User Should Navigate To LoginPage Successfully</u>	4	4	0	0	9.630 s
12		<u>Verify That User Register Account Successfully</u>	18	12	1	5	1 m 12.525 s
13		<u>Verify That User Should Login And Logout</u>	11	11	0	0	9.894 s
14	<u>Top Menu Feature</u>	<u>User should navigate to desktops page successfully</u>	4	4	0	0	8.006 s
15		<u>User should navigate to desktops page successfully</u>	4	4	0	0	16.854 s
16		<u>User should navigate to desktops page successfully</u>	4	4	0	0	7.588 s

verifyProductArrangeInAlphaBaticalOrder

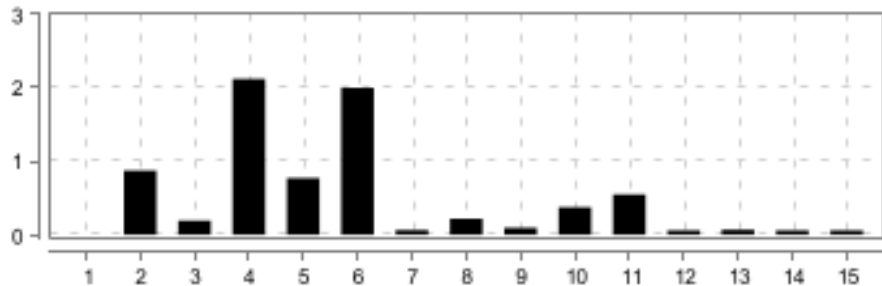
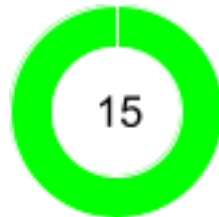
PASSED	<i>DURATION - 2 m 27.836 s</i>	Scenarios		Steps	
<i>/ 6:13:45.673 pm // 6:16:13.509 pm /</i>		Total - 7		Total - 94	
		Pass - 7		Pass - 94	
		Fail - 0		Fail - 0	
		Skip - 0		Skip - 0	

verify Product Arrange In AlphaBatical Order

<div>PASSED</div>	<div>DURATION - 12.563 s</div>	<div></div>	<div>Steps</div>	<div></div>
<div>/ 6:13:45.676 pm // 6:13:58.239 pm /</div>			<div>Total - 4</div>	
<div>verifyProductArrangeInAlphaBaticalOrder</div>			<div>Pass - 4</div>	
<div>@smoke @regression @author_Hiren_Italia @sanity</div>			<div>Fail - 0</div>	
			<div>Skip - 0</div>	

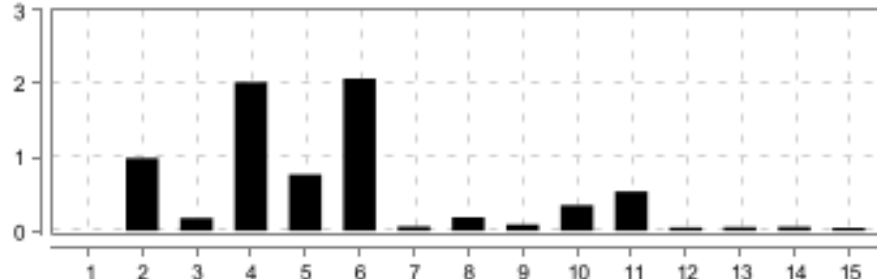
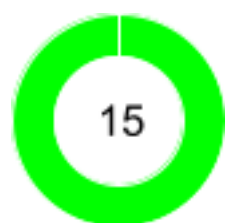
#	Step / Hook Details	Status	Duration
1	Given I am on homepage	PASSED	0.000 s
2	When I mouse hover and click on topmenu options "Desktops"	PASSED	0.284 s
3	And I mouse hover and click on topmenu sub options "Show All Desktops"	PASSED	2.055 s
4	Then I select sort by name Z to A "Name (Z - A)"	PASSED	0.963 s

Verify Product Added To Shopping Cart Successfully

PASSED	<i>DURATION - 16.765 s</i>		Steps	
/ 6:13:58.304 pm // 6:14:15.069 pm /			Total - 15	
<i>verifyProductArrangeInAlphaBaticalOrder</i>			Pass - 15	
@smoke @regression @author_Hiren_Italia			Fail - 0	
			Skip - 0	

#	Step / Hook Details	Status	Duration
1	Given I am on homepage	PASSED	0.000 s
2	When I click on currency and select GBP	PASSED	0.873 s
3	And I mouse hover and click on topmenu options "Desktops"	PASSED	0.193 s
4	And I mouse hover and click on topmenu sub options "Show All Desktops"	PASSED	2.119 s
5	And I select sort by name A to Z "Name (A - Z)"	PASSED	0.771 s
6	And I select product "HTC Touch HD"	PASSED	1.999 s
7	And I should see the product text "HTC Touch HD"	PASSED	0.064 s
8	And I enter Qty to one "1"	PASSED	0.219 s
9	And I click on Add to Cart button	PASSED	0.095 s
10	And I should see the success message Success: You have added "HTC Touch HD" to your shopping cart!	PASSED	0.376 s
11	And I click on shopping cart link into success message	PASSED	0.550 s
12	And I should see the shopping text	PASSED	0.057 s
13	And I should see the product name "HTC Touch HD"	PASSED	0.067 s
14	And I should see the model "Product 1"	PASSED	0.059 s
15	Then I should see the total "£74.73"	PASSED	0.059 s

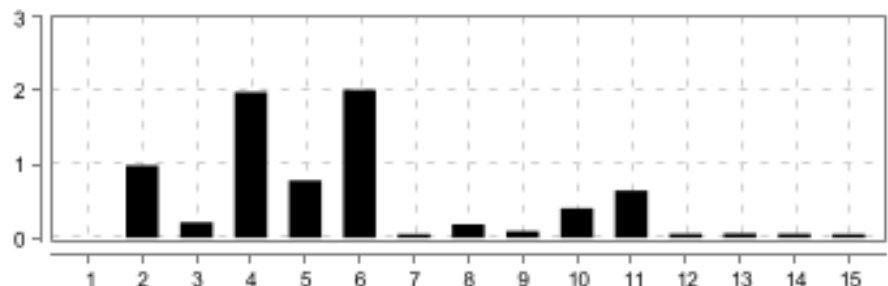
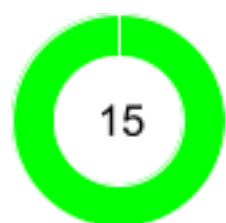
Verify Product Added To Shopping Cart Successfully

PASSED	DURATION - 16.516 s		Steps Total - 15 Pass - 15 Fail - 0 Skip - 0	
/ 6:14:15.101 pm // 6:14:31.617 pm /				
verifyProductArrangeInAlphaBaticalOrder				
@smoke @regression @author_Hiren_Italia				

#	Step / Hook Details	Status	Duration
1	Given I am on homepage	PASSED	0.000 s
2	When I click on currency and select GBP	PASSED	0.987 s
3	And I mouse hover and click on topmenu options "Desktops"	PASSED	0.172 s
4	And I mouse hover and click on topmenu sub options "Show All Desktops"	PASSED	2.019 s
5	And I select sort by name A to Z "Name (A - Z)"	PASSED	0.767 s
6	And I select product "iPhone"	PASSED	2.069 s
7	And I should see the product text "iPhone"	PASSED	0.059 s

#	Step / Hook Details	Status	Duration
8	And I enter Qty to one "1"	PASSED	0.185 s
9	And I click on Add to Cart button	PASSED	0.083 s
10	And I should see the success message Success: You have added "iPhone" to your shopping cart!	PASSED	0.347 s
11	And I click on shopping cart link into success message	PASSED	0.534 s
12	And I should see the shopping text	PASSED	0.044 s
13	And I should see the product name "iPhone"	PASSED	0.048 s
14	And I should see the model "product 11"	PASSED	0.053 s
15	Then I should see the total "£75.46"	PASSED	0.040 s

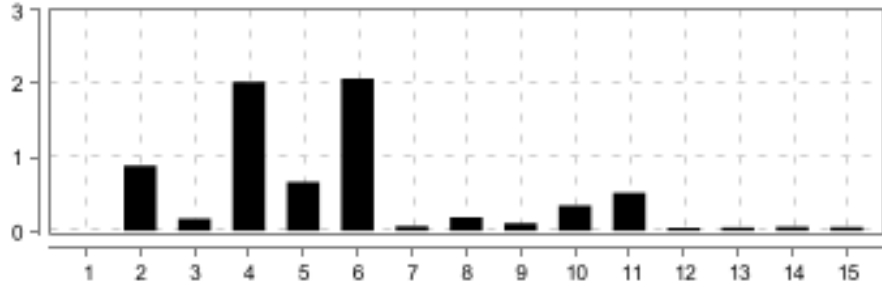
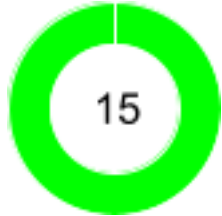
Verify Product Added To Shopping Cart Successfully

PASSED		DURATION - 16.321 s			Steps Total - 15 Pass - 15 Fail - 0 Skip - 0	
/ 6:14:31.640 pm // 6:14:47.961 pm /						
verifyProductArrangeInAlphaBaticalOrder						
@smoke @regression @author_Hiren_Italia						

#	Step / Hook Details	Status	Duration
1	Given I am on homepage	PASSED	0.000 s
2	When I click on currency and select GBP	PASSED	0.986 s
3	And I mouse hover and click on topmenu options "Desktops"	PASSED	0.208 s
4	And I mouse hover and click on topmenu sub options "Show All Desktops"	PASSED	1.981 s
5	And I select sort by name A to Z "Name (A - Z)"	PASSED	0.781 s
6	And I select product "iPod Classic"	PASSED	2.011 s
7	And I should see the product text "iPod Classic"	PASSED	0.048 s
8	And I enter Qty to one "1"	PASSED	0.182 s
9	And I click on Add to Cart button	PASSED	0.088 s
10	And I should see the success message Success: You have added "iPod Classic" to your shopping cart!	PASSED	0.403 s
11	And I click on shopping cart link into success message	PASSED	0.642 s
12	And I should see the shopping text	PASSED	0.055 s
13	And I should see the product name "iPod Classic"	PASSED	0.057 s
14	And I should see the model "product 20"	PASSED	0.054 s

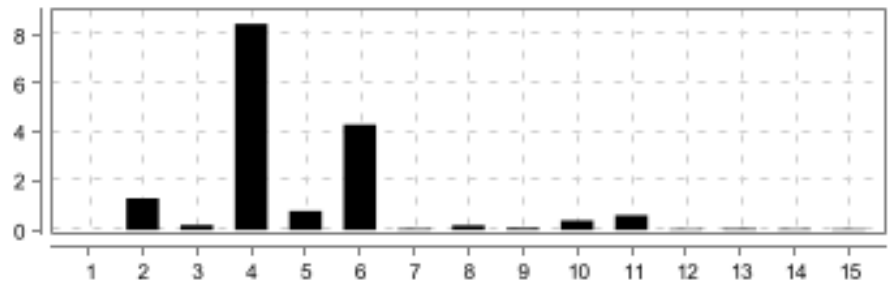
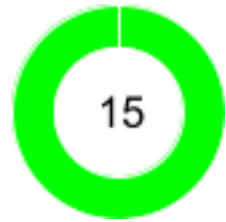
#	Step / Hook Details	Status	Duration
15	Then I should see the total "£74.73"	PASSED	0.051 s

Verify Product Added To Shopping Cart Successfully

PASSED	DURATION - 15.647 s		Steps Total - 15 Pass - 15 Fail - 0 Skip - 0	
/ 6:14:47.982 pm // 6:15:03.629 pm /				
verifyProductArrangeInAlphaBaticalOrder				
@smoke @regression @author_Hiren_Italia				

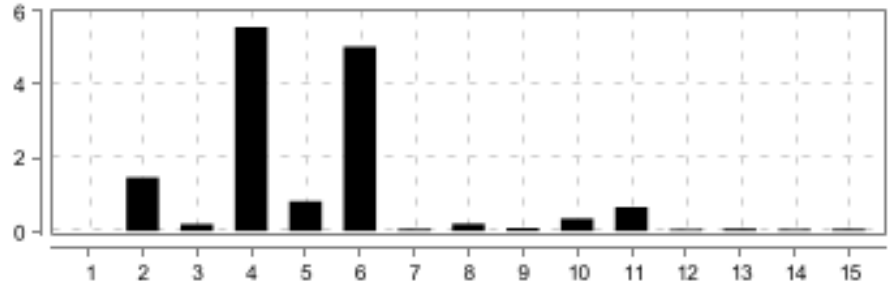
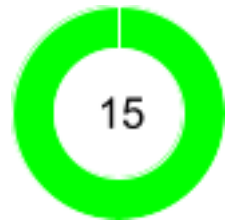
#	Step / Hook Details	Status	Duration
1	Given I am on homepage	PASSED	0.000 s
2	When I click on currency and select GBP	PASSED	0.885 s
3	And I mouse hover and click on topmenu options "Desktops"	PASSED	0.166 s
4	And I mouse hover and click on topmenu sub options "Show All Desktops"	PASSED	2.023 s
5	And I select sort by name A to Z "Name (A - Z)"	PASSED	0.663 s
6	And I select product "MacBook"	PASSED	2.068 s
7	And I should see the product text "MacBook"	PASSED	0.062 s
8	And I enter Qty to one "1"	PASSED	0.182 s
9	And I click on Add to Cart button	PASSED	0.101 s
10	And I should see the success message Success: You have added "MacBook" to your shopping cart!	PASSED	0.344 s
11	And I click on shopping cart link into success message	PASSED	0.517 s
12	And I should see the shopping text	PASSED	0.042 s
13	And I should see the product name "MacBook"	PASSED	0.045 s
14	And I should see the model "Product 16"	PASSED	0.052 s
15	Then I should see the total "£368.73"	PASSED	0.050 s

Verify Product Added To Shopping Cart Successfully

<div>PASSED</div>	<div>DURATION - 33.018 s</div>	<div></div>	<div>Steps</div> <div>Total - 15</div> <div>Pass - 15</div> <div>Fail - 0</div> <div>Skip - 0</div>	<div></div>
<div>/ 6:15:03.656 pm // 6:15:36.674 pm /</div>				
<div>verifyProductArrangeInAlphaBaticalOrder</div>				
<div>@smoke @regression @author_Hiren_Italia</div>				


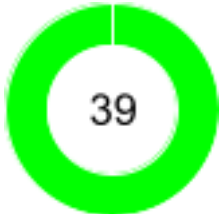
#	Step / Hook Details	Status	Duration
1	Given I am on homepage	PASSED	0.000 s
2	When I click on currency and select GBP	PASSED	1.296 s
3	And I mouse hover and click on topmenu options "Desktops"	PASSED	0.198 s
4	And I mouse hover and click on topmenu sub options "Show All Desktops"	PASSED	8.435 s
5	And I select sort by name A to Z "Name (A - Z)"	PASSED	0.775 s
6	And I select product "MacBook Air"	PASSED	4.313 s
7	And I should see the product text "MacBook Air"	PASSED	0.056 s
8	And I enter Qty to one "1"	PASSED	0.195 s
9	And I click on Add to Cart button	PASSED	0.081 s
10	And I should see the success message Success: You have added "MacBook Air" to your shopping cart!	PASSED	0.395 s
11	And I click on shopping cart link into success message	PASSED	0.596 s
12	And I should see the shopping text	PASSED	0.040 s
13	And I should see the product name "MacBook Air"	PASSED	0.061 s
14	And I should see the model "Product 17"	PASSED	0.045 s
15	Then I should see the total "£736.23"	PASSED	0.044 s

Verify Product Added To Shopping Cart Successfully


PASSED	DURATION - 36.810 s		Steps Total - 15 Pass - 15 Fail - 0 Skip - 0	
/ 6:15:36.699 pm // 6:16:13.509 pm /				
verifyProductArrangeInAlphaBaticalOrder				
@smoke @regression @author_Hiren_Italia				

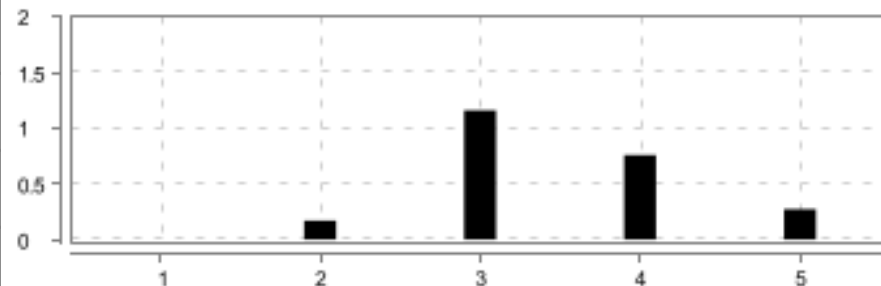
#	Step / Hook Details	Status	Duration
1	Given I am on homepage	PASSED	0.000 s
2	When I click on currency and select GBP	PASSED	1.457 s
3	And I mouse hover and click on topmenu options "Desktops"	PASSED	0.184 s
4	And I mouse hover and click on topmenu sub options "Show All Desktops"	PASSED	5.563 s
5	And I select sort by name A to Z "Name (A - Z)"	PASSED	0.807 s
6	And I select product "Sony VAIO"	PASSED	5.028 s
7	And I should see the product text "Sony VAIO"	PASSED	0.051 s
8	And I enter Qty to one "1"	PASSED	0.194 s
9	And I click on Add to Cart button	PASSED	0.085 s
10	And I should see the success message Success: You have added "Sony VAIO" to your shopping cart!	PASSED	0.338 s
11	And I click on shopping cart link into success message	PASSED	0.649 s
12	And I should see the shopping text	PASSED	0.043 s
13	And I should see the product name "Sony VAIO"	PASSED	0.060 s
14	And I should see the model "Product 19"	PASSED	0.046 s
15	Then I should see the total "£736.23"	PASSED	0.056 s

Laptops & Notebooks Feature

PASSED	DURATION - 50.143 s	Scenarios		Steps	
/ 6:16:13.521 pm // 6:17:03.664 pm /		Total - 2		Total - 39	
		Pass - 2	2	Pass - 39	39
		Fail - 0		Fail - 0	
		Skip - 0		Skip - 0	

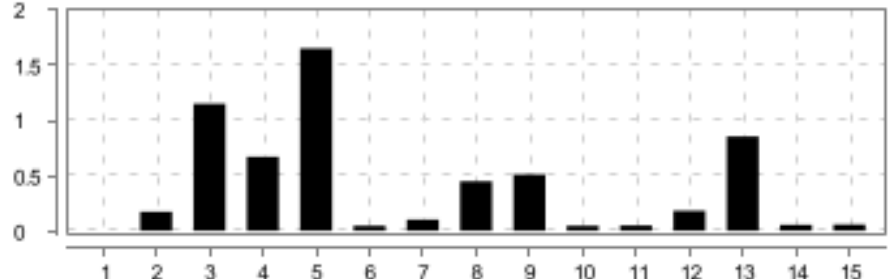
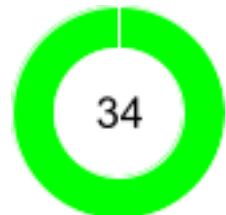
User should see the products as price high to low

PASSED	DURATION - 11.384 s		Steps	
/ 6:16:13.521 pm // 6:16:24.905 pm /			Total - 5	
Laptops & Notebooks Feature			Pass - 5	5
@smoke @regression @author_Hiren_Italia @sanity			Fail - 0	
			Skip - 0	



#	Step / Hook Details	Status	Duration
1	Given I am on homepage	PASSED	0.000 s
2	When I mouse hover and click on topmenu options "Laptops & Notebooks"	PASSED	0.169 s
3	And I mouse hover and click on topmenu sub options "Show All Laptops & Notebooks"	PASSED	1.162 s
4	And I select filter option as "Price (High > Low)"	PASSED	0.760 s
5	Then I should get the product arranged in price high to low order	PASSED	0.273 s


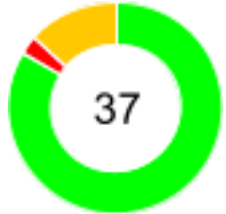
User should see the products as price high to low

PASSED	DURATION - 38.752 s		Steps Total - 34 Pass - 34 Fail - 0 Skip - 0	
/ 6:16:24.912 pm // 6:17:03.664 pm /				
Laptops & Notebooks Feature				
@smoke @regression @author_Hiren_Italia				

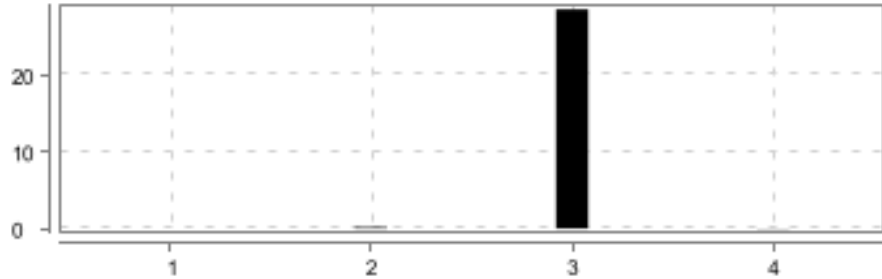

#	Step / Hook Details	Status	Duration
1	Given I am on homepage	PASSED	0.000 s
2	When I mouse hover and click on topmenu options "Laptops & Notebooks"	PASSED	0.173 s
3	And I mouse hover and click on topmenu sub options "Show All Laptops & Notebooks"	PASSED	1.151 s
4	And I select filter option as "Price (High > Low)"	PASSED	0.672 s
5	And I click on MacBook product	PASSED	1.653 s
6	And I should navigate to MacBook page and see the page heading "MacBook"	PASSED	0.044 s
7	And I click on Add to Cart	PASSED	0.101 s
8	And I should see the success add to cart message	PASSED	0.447 s
9	And I click on shopping cart link in success message	PASSED	0.510 s
10	And I should navigate to shopping cart page and see the welcome message	PASSED	0.045 s
11	And I should see the product name "MacBook" in the shopping cart	PASSED	0.049 s
12	And I change the quantity to two "2"	PASSED	0.180 s
13	And I click on update tab	PASSED	0.854 s
14	And I should see the shopping cart updated message	PASSED	0.053 s
15	And I should see the total price "\$1,204.00"	PASSED	0.056 s
16	And I click on checkout button	PASSED	20.573 s
17	And I should redirected to the checkout page and see the checkout "Checkout" text	PASSED	0.047 s

#	Step / Hook Details	Status	Duration
18	And I should see the new customer "New Customer" text	PASSED	0.032 s
19	And I click on guest checkout	PASSED	0.092 s
20	And I click on continue	PASSED	0.089 s
21	And I enter first name "Meet" in billing details	PASSED	1.395 s
22	And I enter last name "Patel" in billing details	PASSED	0.135 s
23	And I enter email address in billing details	PASSED	0.133 s
24	And I enter phone number "076543212364" in the billing details	PASSED	0.133 s
25	And I enter billing address "11 Harrow Road" in the billing details	PASSED	0.152 s
26	And I enter city "Harrow" in the billing details	PASSED	0.150 s
27	And I enter postcode "HA91SF" in the billing details	PASSED	0.135 s
28	And I enter country "United Kingdom" in the billing details	PASSED	0.157 s
29	And I enter state "Aberdeen" in the billing details	PASSED	0.167 s
30	And I click on continue in the billing details	PASSED	0.100 s
31	And I enter comment "Nothing specific" in the comment area	PASSED	1.478 s
32	And I click on terms and conditions checkbox	PASSED	0.189 s
33	And I click on continue in comment section	PASSED	0.134 s
34	Then I should check for the payment warning method	PASSED	0.402 s

My Account Test

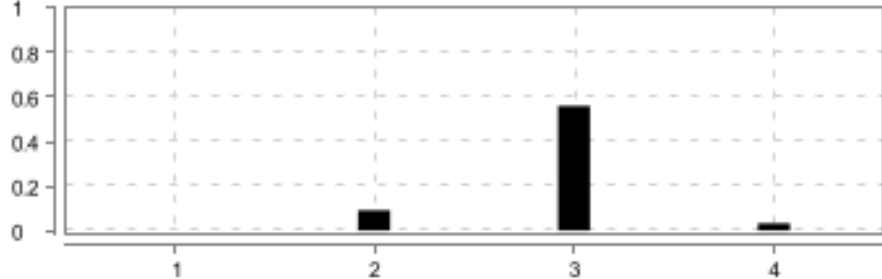

FAILED	<i>DURATION - 2 m 27.150 s</i>	Scenarios		Steps	
/ 6:17:03.680 pm // 6:19:30.830 pm /		Total - 4		Total - 37	
		Pass - 3		Pass - 31	
		Fail - 1		Fail - 1	
		Skip - 0		Skip - 5	

Verify User Should Navigate To Register Page Successfully

<div>PASSED</div>	<div>DURATION - 55.084 s</div>		<div>Steps</div> <div>Total - 4</div> <div>Pass - 4</div> <div>Fail - 0</div> <div>Skip - 0</div>	
/ 6:17:03.680 pm // 6:17:58.764 pm /				
My Account Test				
@smoke @regression @sanity				

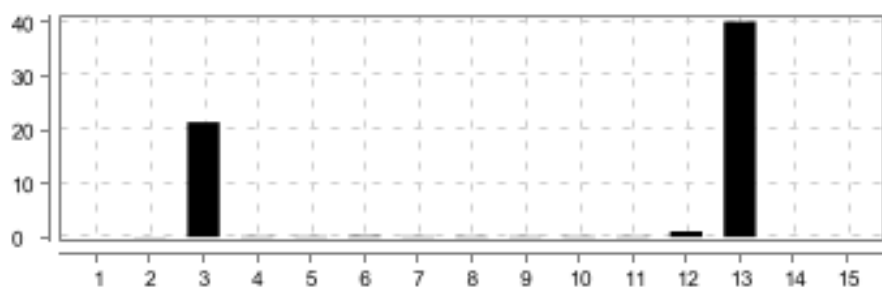
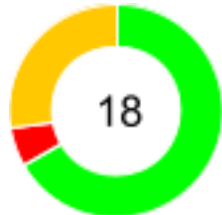
#	Step / Hook Details	Status	Duration
1	Given I am on homepage	PASSED	0.000 s
2	When I click on My Account tab	PASSED	0.163 s
3	And I call the method selectMyAccountOptions method and pass the parameter "Register"	PASSED	28.564 s
4	Then I should see text as register account "Register Account"	PASSED	0.063 s

Verify User Should Navigate To LoginPage Successfully

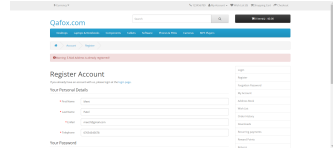
<div>PASSED</div> <div>DURATION - 9.630 s</div>	<div></div>	<div>Steps</div> <div>Total - 4</div> <div>Pass - 4</div> <div>Fail - 0</div> <div>Skip - 0</div>	<div></div>
<div>/ 6:17:58.768 pm // 6:18:08.398 pm /</div>			
<div>My Account Test</div>			
<div>@smoke @regression</div>			

#	Step / Hook Details	Status	Duration
1	Given I am on homepage	PASSED	0.000 s
2	When I click on My Account tab	PASSED	0.091 s
3	And I call the method selectMyAccountOptions method and pass the parameter "Login"	PASSED	0.560 s
4	Then I should see text as returning customer "Returning Customer"	PASSED	0.032 s

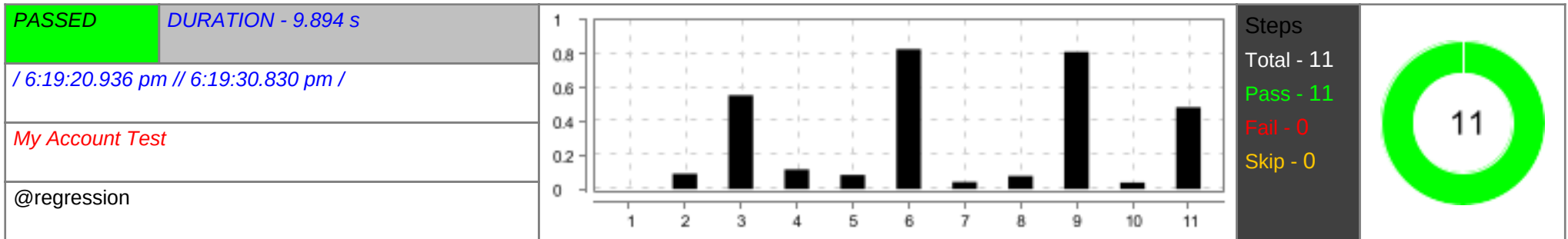
Verify That User Register Account Successfully

<div>FAILED</div> <div>DURATION - 1 m 12.525 s</div>			<div>Steps</div> <div>Total - 18</div> <div>Pass - 12</div> <div>Fail - 1</div> <div>Skip - 5</div>	
/ 6:18:08.398 pm // 6:19:20.923 pm /				
My Account Test				
@regression				

#	Step / Hook Details	Status	Duration
1	Given I am on homepage	PASSED	0.000 s
2	When I click on My Account tab	PASSED	0.084 s
3	And I call the method selectMyAccountOptions method and pass the parameter "Register"	PASSED	21.408 s
4	And I enter First Name "Meet" in register page	PASSED	0.136 s
5	And I enter Last Name "Patel" in register page	PASSED	0.147 s
6	And I enter Email "meet1@gmail.com" in register page	PASSED	0.166 s
7	And I enter Telephone "07654345678" in register page	PASSED	0.133 s
8	And I enter Password "Hellonum1" in register page	PASSED	0.137 s
9	And I enter Confirm Password "Hellonum1" in register page	PASSED	0.148 s
10	And I select Subscribe Yes radio button in register page	PASSED	0.115 s
11	And I click on Privacy Policy check box in register page	PASSED	0.110 s
12	And I click on Continue button for registration in register page	PASSED	1.035 s
13	And I should see the message "Your Account Has Been Created!"	FAILED	40.114 s
	<p>org.openqa.selenium.NoSuchElementException: no such element: Unable to locate element: {"method":"xpath","selector":"//h1[normalize-space()='Your Account Has Been Created!']"} (Session info: chrome=120.0.6099.110) For documentation on this error, please visit: https://www.selenium.dev/documentation/webdriver/troubleshooting/errors#no-such-element-exception Build info: version: '4.15.0', revision: '1d14b5521b' System info: os.name: 'Windows 11', os.arch: 'amd64', os.version: '10.0', java.version: '17.0.8' Driver info: org.openqa.selenium.chrome.ChromeDriver Command: [e4f75f3ce8e540c478fc35a6e397a3ac, findElement {using=xpath, value=//h1[normalize-space()='Your Account Has Been Created!']}] Capabilities {acceptInsecureCerts: false, browserName: chrome, browserVersion: 120.0.6099.110, chrome: {chromedriverVersion: 120.0.6099.109 (3419140ab66..., userDataDir: C:\Users\jalpa\AppData\Loca...}, fedcm:accounts: true, goog:chromeOptions: {debuggerAddress: localhost:55292}, networkConnectionEnabled: false, pageLoadStrategy: normal, platformName: windows, proxy: Proxy(), se:cdp: ws://localhost:55292/devtoo..., se:cdpVersion: 120.0.6099.110, setWindowRect: true, strictFileInteractability: false, timeouts: {implicit: 0, pageLoad: 300000, script: 30000}, unhandledPromptBehavior: dismiss and notify, webauthn:extension:credBlob: true, webauthn:extension:largeBlob: true, webauthn:extension:minPinLength: true, webauthn:extension:prf: true, webauthn:virtualAuthenticators: true} Session ID: e4f75f3ce8e540c478fc35a6e397a3ac</p> <p>at java.base/jdk.internal.reflect.NativeConstructorAccessorImpl.newInstance0(Native Method) at java.base/jdk.internal.reflect.NativeConstructorAccessorImpl.newInstance(NativeConstructorAccessorImpl.java:77) at java.base/jdk.internal.reflect.DelegatingConstructorAccessorImpl.newInstance(DelegatingConstructorAccessorImpl.java:45)</p>		

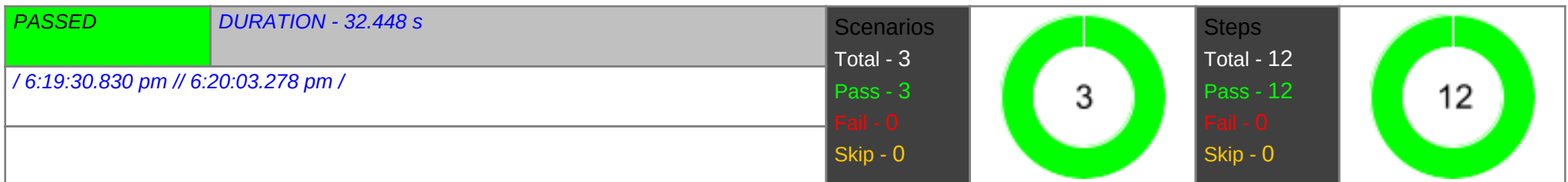
#	Step / Hook Details	Status	Duration
	<pre> at java.base/java.lang.reflect.Constructor.newInstanceWithCaller(Constructor.java:499) at java.base/java.lang.reflect.Constructor.newInstance(Constructor.java:480) at org.openqa.selenium.remote.codec.w3c.W3CHttpResponseCodec.createException(W3CHttpResponseCodec.java:200) at org.openqa.selenium.remote.codec.w3c.W3CHttpResponseCodec.decode(W3CHttpResponseCodec.java:133) at org.openqa.selenium.remote.codec.w3c.W3CHttpResponseCodec.decode(W3CHttpResponseCodec.java:52) at org.openqa.selenium.remote.HttpCommandExecutor.execute(HttpCommandExecutor.java:191) at org.openqa.selenium.remote.service.DriverCommandExecutor.invokeExecute(DriverCommandExecutor.java:200) at org.openqa.selenium.remote.service.DriverCommandExecutor.execute(DriverCommandExecutor.java:175) at org.openqa.selenium.remote.RemoteWebDriver.execute(RemoteWebDriver.java:607) at org.openqa.selenium.remote.ElementLocation\$ElementFinder\$2.findElement(ElementLocation.java:165) at org.openqa.selenium.remote.ElementLocation.findElement(ElementLocation.java:59) at org.openqa.selenium.remote.RemoteWebDriver.findElement(RemoteWebDriver.java:364) at org.openqa.selenium.remote.RemoteWebDriver.findElement(RemoteWebDriver.java:358) at org.openqa.selenium.support.pagefactory.DefaultElementLocator.findElement(DefaultElementLocator.java:68) at org.openqa.selenium.support.pagefactory.internal.LocatingElementHandler.invoke(LocatingElementHandler.java:38) at jdk.proxy2/jdk.proxy2.\$Proxy30.getText(Unknown Source) at com.tutorialsninja.demo.utility.Utility.getTextFromElement(Utility.java:60) at com.tutorialsninja.demo.pages.AccountCreationPage.getAccountCreationMessage(AccountCreationPage.java:25) at com.tutorialsninja.demo.steps.MyAccountsSteps.iShouldSeeTheMessage(MyAccountsSteps.java:77) at ?.I should see the message "Your Account Has Been Created!"(file:///C:/Users/jalpa/IdeaProjects/tutorialsninja-sw-6/src/test/resources/features/myaccountstest.feature:38) * Not displayable characters are replaced by '?'. </pre>		
14	And I click on Continue button	SKIPPED	0.000 s
15	And I click on My Account Link	SKIPPED	0.000 s
16	And I call the method selectMyAccountOptions method and pass the parameter "Logout"	SKIPPED	0.000 s
17	And I should see the text after logout "Account Logout"	SKIPPED	0.000 s
18	Then I click on Continue button	SKIPPED	0.000 s
	AFTER - com.tutorialsninja.demo.steps.Hooks.tearDown(io.cucumber.java.Scenario)	PASSED	0.715 s
	Verify That User Register Account Successfully		
			

Verify That User Should Login And Logout

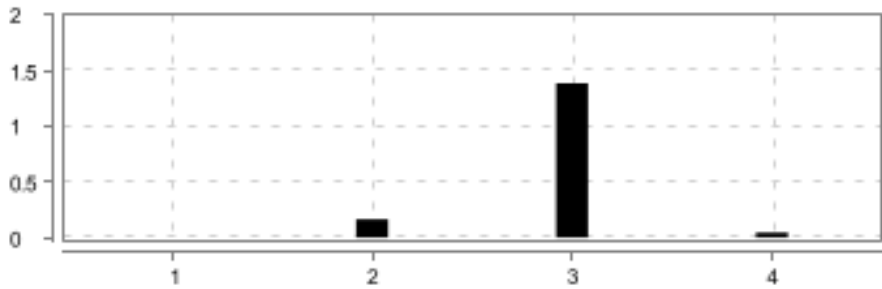



#	Step / Hook Details	Status	Duration
1	Given I am on homepage	PASSED	0.000 s
2	When I click on My Account tab	PASSED	0.091 s
3	And I call the method selectMyAccountOptions method and pass the parameter "Login"	PASSED	0.555 s
4	And I Enter Email address "meet1@gmail.com" in login page	PASSED	0.116 s
5	And I enter Password "Hellonum1"	PASSED	0.083 s
6	And I Click on Login button	PASSED	0.828 s
7	And I should see the my account text "My Account"	PASSED	0.041 s
8	And I click on My Account Link	PASSED	0.077 s
9	And I call the method selectMyAccountOptions method and pass the parameter "Logout"	PASSED	0.811 s
10	And I should see the text account logout "Account Logout" after logout	PASSED	0.039 s
11	Then I click on Continue button	PASSED	0.483 s

Top Menu Feature

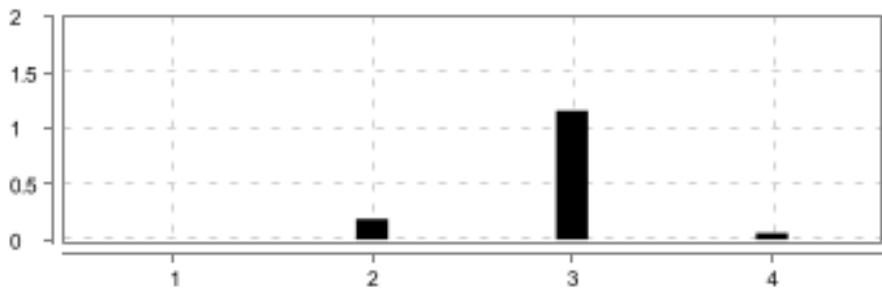



User should navigate to desktops page successfully

PASSED	DURATION - 8.006 s		Steps Total - 4 Pass - 4 Fail - 0 Skip - 0	
/ 6:19:30.830 pm // 6:19:38.836 pm /				
Top Menu Feature				
@smoke @regression @author_Hiren_Italia @sanity				

#	Step / Hook Details	Status	Duration
1	Given I am on homepage	PASSED	0.000 s
2	When I mouse hover and click on topmenu options "Desktops"	PASSED	0.164 s
3	And I mouse hover and click on topmenu sub options "Show All Desktops"	PASSED	1.388 s
4	Then I should navigate to corresponding page successfully and verify the page heading "Desktops"	PASSED	0.044 s

User should navigate to desktops page successfully

PASSED	DURATION - 16.854 s		Steps Total - 4 Pass - 4 Fail - 0 Skip - 0	
/ 6:19:38.836 pm // 6:19:55.690 pm /				
Top Menu Feature				
@smoke @regression @author_Hiren_Italia @sanity				

#	Step / Hook Details	Status	Duration
1	Given I am on homepage	PASSED	0.000 s
2	When I mouse hover and click on topmenu options "Laptops & Notebooks"	PASSED	0.186 s
3	And I mouse hover and click on topmenu sub options "Show All Laptops & Notebooks"	PASSED	1.158 s
4	Then I should navigate to corresponding page successfully and verify the page heading "Laptops & Notebooks"	PASSED	0.058 s

User should navigate to desktops page successfully

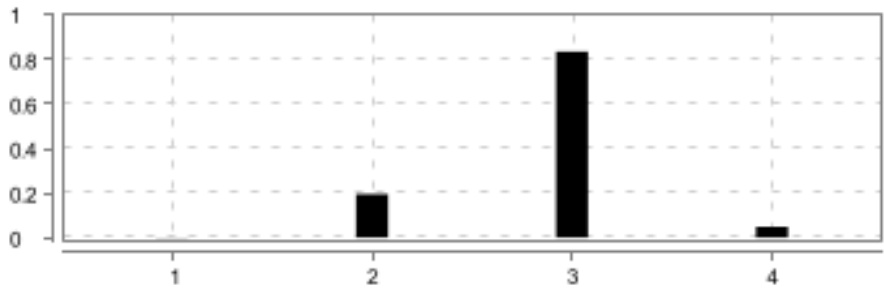
PASSED

DURATION - 7.588 s

/ 6:19:55.690 pm // 6:20:03.278 pm /

Top Menu Feature

@smoke @regression @author_Hiren_Italia @sanity




Steps

Total - 4

Pass - 4

Fail - 0

Skip - 0



#	Step / Hook Details	Status	Duration
1	Given I am on homepage	PASSED	0.001 s
2	When I mouse hover and click on topmenu options "Components"	PASSED	0.195 s
3	And I mouse hover and click on topmenu sub options "Show All Components"	PASSED	0.836 s
4	Then I should navigate to corresponding page successfully and verify the page heading "Components"	PASSED	0.049 s