

# Cucumber Report

Dec 16, 2025, 5:25:45 PM

Start : Dec 16, 5:25:36.242 PM

End : Dec 16, 5:25:43.643 PM

Duration : 7.401 s

Features

Scenarios

Steps

PASSED - 0  
FAILED - 1  
SKIPPED - 0

PASSED - 0  
FAILED - 1  
SKIPPED - 0

PASSED - 2  
FAILED - 1  
SKIPPED - 3



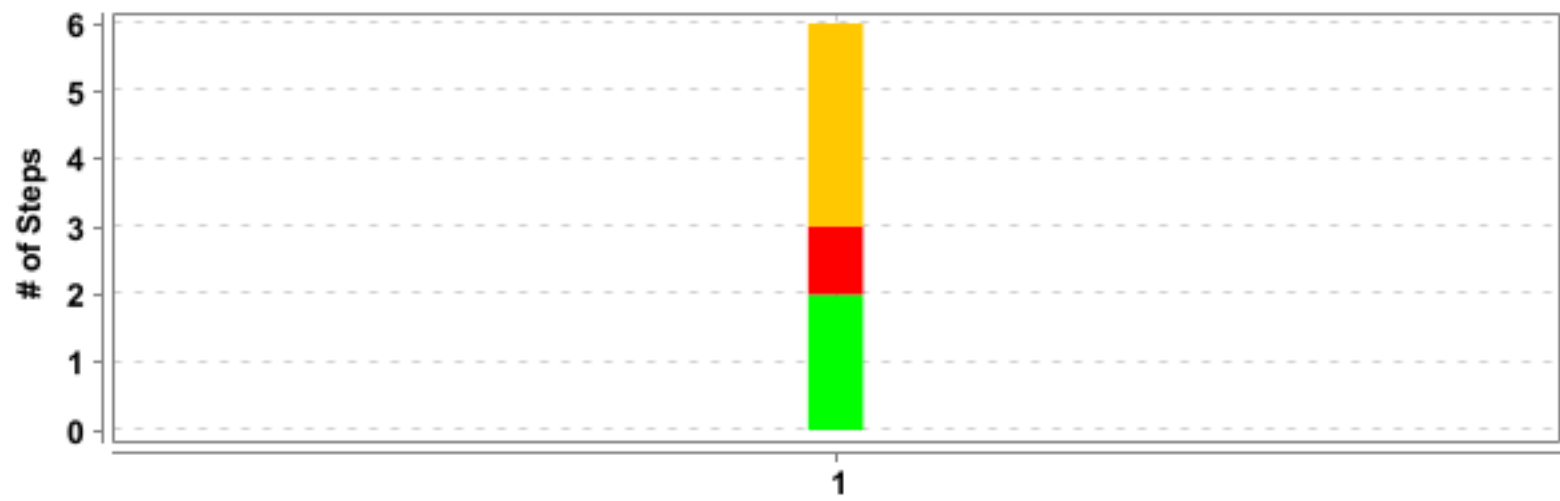
Feature		Scenario				Step			
Name	Duration	T	P	F	S	T	P	F	S
<u>Testing Logged user dashboard features</u>	7.401 s	1	0	1	0	6	2	1	3

#	Feature Name	Scenario Name
1	<u>Testing Logged user dashboard features</u>	<u>Add New Customer using Excel data</u>

<b>TAG</b>	<b>Scenario</b>				<b>Feature</b>			
<b>Name</b>	<b>T</b>	<b>P</b>	<b>F</b>	<b>S</b>	<b>T</b>	<b>P</b>	<b>F</b>	<b>S</b>
@allTest	1	0	1	0	1	0	1	0
@dashboard	1	0	1	0	1	0	1	0
@TC_015	1	0	1	0	1	0	1	0





#	Feature Name	T	P	F	S	Duration
1	<u>Testing Logged user dashboard features</u>	1	0	1	0	7.401 s

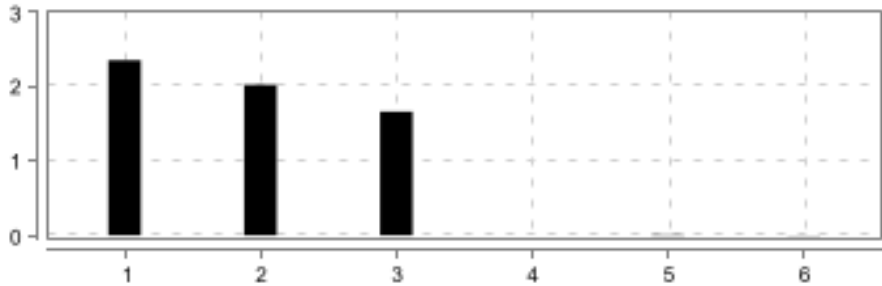
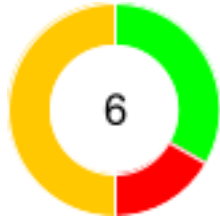


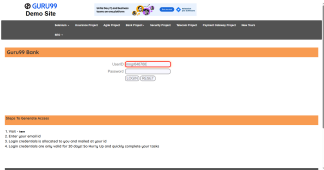
#	Feature Name	Scenario Name	T	P	F	S	Duration
1	<u>Testing Logged user dashboard features</u>	<u>Add New Customer using Excel data</u>	6	2	1	3	7.396 s


## Testing Logged user dashboard features

<b>FAILED</b>	<b>DURATION - 7.401 s</b>	Scenarios Total - 1 Pass - 0 Fail - 1 Skip - 0		Steps Total - 6 Pass - 2 Fail - 1 Skip - 3	
/ 5:25:36.242 PM // 5:25:43.643 PM /					

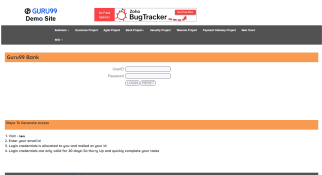
## Add New Customer using Excel data

<b>FAILED</b>	<b>DURATION - 7.396 s</b>		Steps Total - 6 Pass - 2 Fail - 1 Skip - 3	
/ 5:25:36.247 PM // 5:25:43.643 PM /				
Testing Logged user dashboard features				
@allTest @dashboard @TC_015				

#	Step / Hook Details	Status	Duration
1	Given Pass "mngr646768" on "UserID" Field	PASSED	2.353 s
	AFTER_STEP - eal.hooks.Hooks.takeScreenshot(io.cucumber.java.Scenario)	PASSED	0.225 s
	Add_New_Customer_using_Excel_data_1765923938702		
			
2	And Pass "nebEsAg" on "Password" Field	PASSED	2.022 s
	AFTER_STEP - eal.hooks.Hooks.takeScreenshot(io.cucumber.java.Scenario)	PASSED	0.147 s
	Add_New_Customer_using_Excel_data_1765923940955		

#	Step / Hook Details	Status	Duration
			
3	<p>Then click on Login button with Valid Credentials</p> <p>org.openqa.selenium.UnhandledAlertException: unexpected alert open: {Alert text : User is not valid} (Session info: chrome=142.0.7444.176): User is not valid Build info: version: '4.35.0', revision: '1c58e5028b' System info: os.name: 'Windows 10', os.arch: 'amd64', os.version: '10.0', java.version: '21.0.9' Driver info: org.openqa.selenium.chrome.ChromeDriver Command: [14deb1767cc1d9b6c39609838391d9e7, screenshot {}] Capabilities {acceptInsecureCerts: false, browserName: chrome, browserVersion: 142.0.7444.176, chrome: {chromedriverVersion: 142.0.7444.175 (302067f14a4..., userDataDir: C:\Users\levans\AppData\Loca...}, fedcm:accounts: true, goog:chromeOptions: {debuggerAddress: localhost:1979}, goog:processID: 40376, networkConnectionEnabled: false, pageLoadStrategy: normal, platformName: windows, proxy: Proxy(), se:cdp: ws://localhost:1979/devtool..., se:cdpVersion: 142.0.7444.176, setWindowRect: true, strictFileInteractability: false, timeouts: {implicit: 0, pageLoad: 300000, script: 30000}, unhandledPromptBehavior: dismiss and notify, webauthn:extension:credBlob: true, webauthn:extension:largeBlob: true, webauthn:extension:minPinLength: true, webauthn:extension:prf: true, webauthn:virtualAuthenticators: true} Session ID: 14deb1767cc1d9b6c39609838391d9e7</p> <p>at org.openqa.selenium.remote.codec.w3c.W3CHttpResponseCodec.decode(W3CHttpResponseCodec.java:136)  at org.openqa.selenium.remote.codec.w3c.W3CHttpResponseCodec.decode(W3CHttpResponseCodec.java:50)  at org.openqa.selenium.remote.HttpCommandExecutor.execute(HttpCommandExecutor.java:215)  at org.openqa.selenium.remote.service.DriverCommandExecutor.invokeExecute(DriverCommandExecutor.java:216)  at org.openqa.selenium.remote.service.DriverCommandExecutor.execute(DriverCommandExecutor.java:174)  at org.openqa.selenium.remote.RemoteWebDriver.execute(RemoteWebDriver.java:557)  at org.openqa.selenium.remote.RemoteWebDriver.execute(RemoteWebDriver.java:630)  at org.openqa.selenium.remote.RemoteWebDriver.execute(RemoteWebDriver.java:634)  at org.openqa.selenium.remote.RemoteWebDriver.getScreenshotAs(RemoteWebDriver.java:346)  at eal.utilities.ScreenshotUtil.saveScreenshot(ScreenshotUtil.java:34)  at eal.utilities.ScreenshotUtil.captureFailure(ScreenshotUtil.java:43)  at eal.utilities.SftAssert.handleAssertionFailure(SftAssert.java:78)  at eal.utilities.SftAssert.softAssertTrue(SftAssert.java:67)  at eal.step_definitions.Login_StepD.click_on_Login_button_WithValidCreds(Login_StepD.java:66)  at ?.click on Login button with Valid Credentials(file:///G:/EAL%20Teach/Shams%20Workspaces/Shams_ws1/cucumber2025/src/test/resources/features/2_TCSSet1/2_UserDashboard.feature:7)  * Not displayable characters are replaced by '?'. </p>	FAILED	1.661 s
	<p>AFTER_STEP - eal.hooks.Hooks.takeScreenshot(io.cucumber.java.Scenario)</p> <p>Add_New_Customer_using_Excel_data_1765923942768</p>	PASSED	0.847 s



#	Step / Hook Details	Status	Duration							
										
4	Given I open the "New Customer" page with PageButtontitle "Guru99 Bank New Customer Entry Page"	SKIPPED	0.002 s							
5	When I fill the form using file "testcases_for_Automation.xlsx" and sheet "Invalid_Pin_Data" with fields:	SKIPPED	0.009 s							
	<table><tr><td>Customer Name</td></tr><tr><td>Gender</td></tr><tr><td>Date of Birth</td></tr><tr><td>Address</td></tr><tr><td>City</td></tr><tr><td>State</td></tr><tr><td>PIN</td></tr><tr><td>Mobile Number</td></tr><tr><td>E-mail</td></tr></table>			Customer Name	Gender	Date of Birth	Address	City	State	PIN
Customer Name										
Gender										
Date of Birth										
Address										
City										
State										
PIN										
Mobile Number										
E-mail										
6	Then I click Submit	SKIPPED	0.003 s							