

Credit Card Transaction Report

Trans Count
667K

Revenue
57M

F

M

Week_Start_Date

All

Total Amount
46M

Total Interest
8M

Q4

Q3

Q2

Q1

Gold

Silver

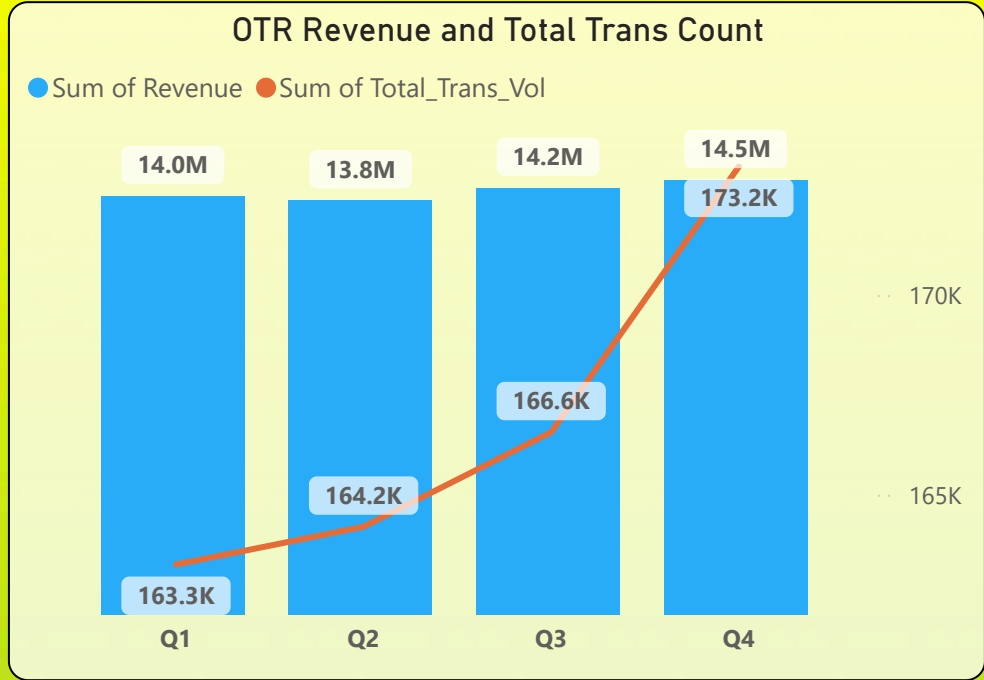
Blue

Platinum


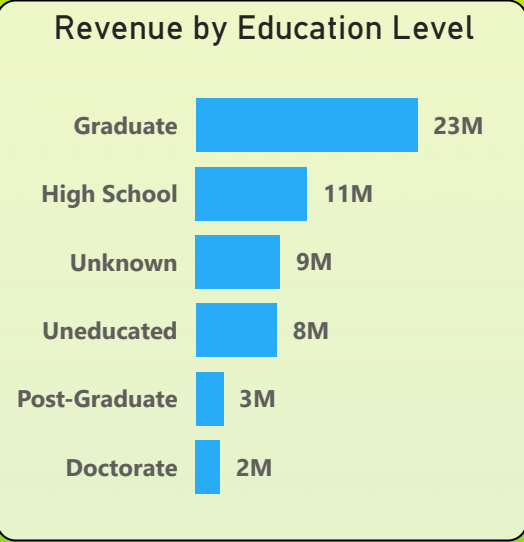
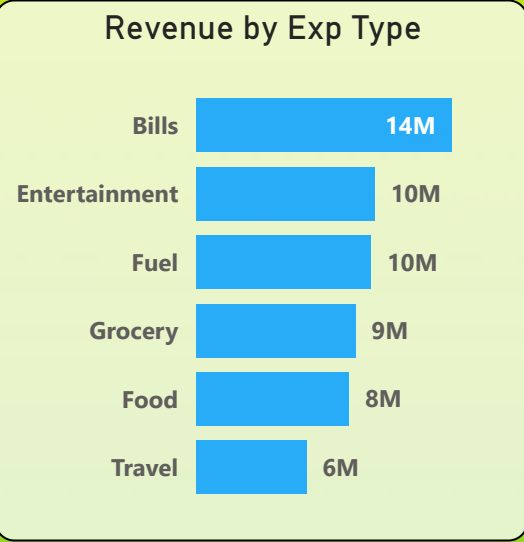
Low

Mid

High



Card_Category	Sum of Total_Trans_Amt	Sum of Total_Trans_Vol
Blue	37840749	591791
Gold	2091362	18781
Platinum	953314	7490
Silver	4647596	49172
Total	45533021	667234



Credit Card Customer Report

Income

8M

Revenue

57M

M

31M

F

26M

Week_Start_Date

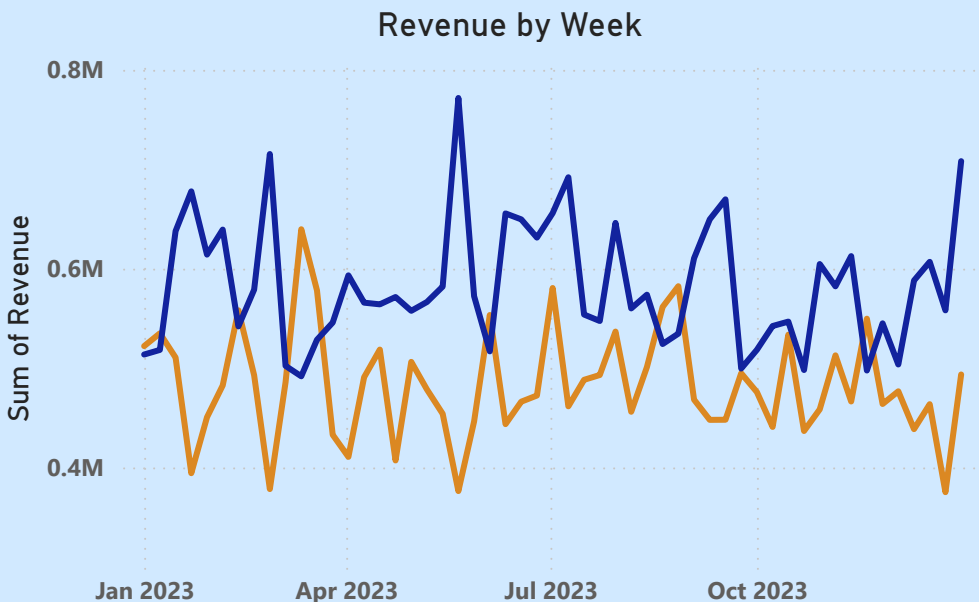
All

CSS

33K

Total Interest

8M



Customer_Job	Sum of Revenue	Sum of Interest_Earned
Blue-collar	70,40,606.42	9,67,751.42
Businessman	1,76,97,472.01	25,84,604.01
Govt	83,35,533.84	11,82,230.84
Retirees	46,17,448.22	6,41,692.22
Selfemployed	85,42,826.40	11,41,510.40
White-collar	1,02,83,123.92	14,64,690.92
Total	5,65,17,010.81	79,82,479.81

Q4

Q3

Q2

Q1

Gold

Silver

Blue

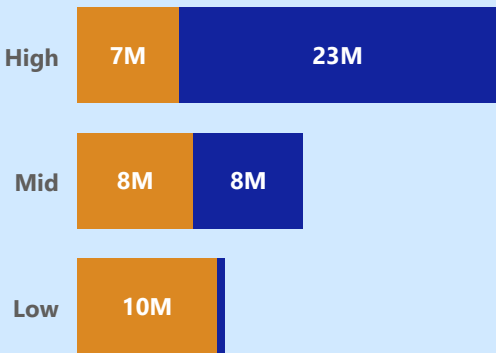
Platinum

Swipe

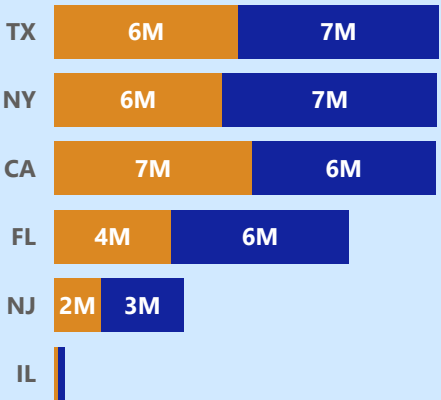
Online

Chip

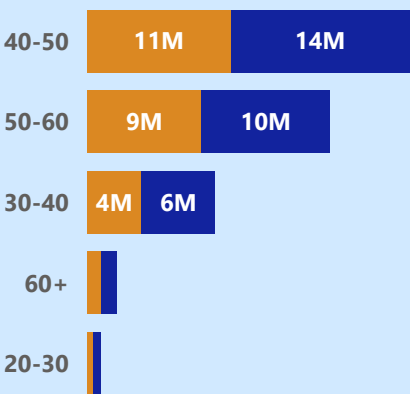
Revenue by Income Group



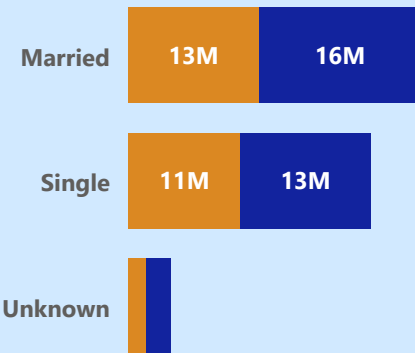
Revenue from Top 6 States



Revenue by Age Group



Revenue by Marital Status



Revenue by Education Level

