



SALES DASHBOARD

SUPERMARKET SHOP

SALE TYPE

All

PAYMENT MODE

All

YEAR

☐ 2021

☐ 2022

TOTAL SALES

401K



TOTAL PROFIT

69K



PROFIT %

21%



TOP
PRODUCT

132 Ft

23K



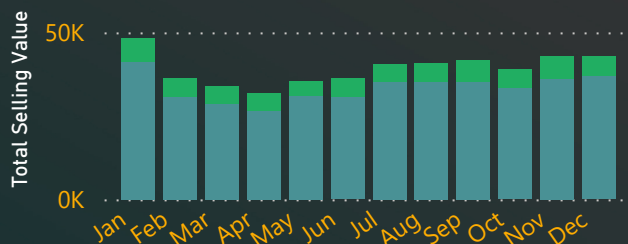
TOP
CATEGORY

95K



MONTHLY

Sum of Total Selling Value Profit

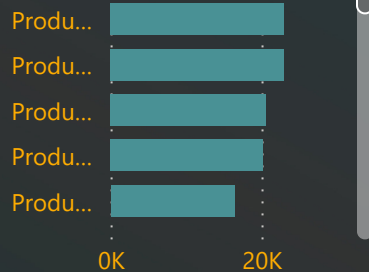


Month Name



PRODUCT

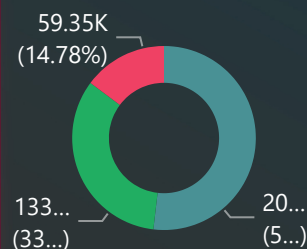
MasterData.PRODUCT



Total Selling Value



SALES TYPE



S... Direct Sales



CATEGORY

Category04

Category02

Category05

Categor...

Category01

MONTH

☐ Jan

☐ Feb

☐ Mar

☐ Apr

☐ May

☐ Jun

☐ Jul

☐ Aug

☐ Sep

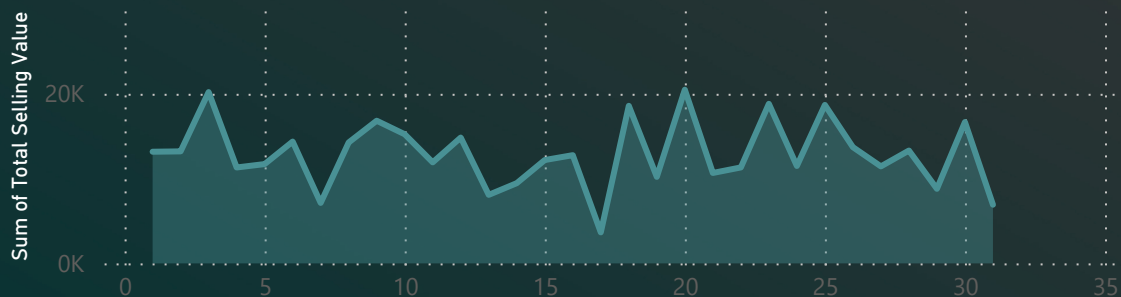
☐ Oct

☐ Nov

☐ Dec



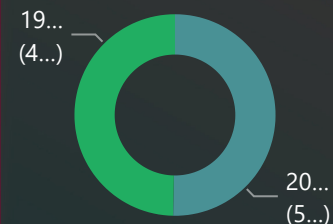
DAILY



Day



PAYMENT MODE



P... Online Cash

