

BANK LOAN REPORT | SUMMARY



- Summary
- Overview
- Details

State

All

Grade

All

Purpose

All

Total Loan applications		Total Funded Amount		Total amount Received		Average Interest Rate		Average DTI	
38.6K		\$435.8M		\$473.1M		12.0%		13.3%	
MTD	MoM	MTD	MoM	MTD	MoM	MTD	MoM	MTD	MoM
4.3K	6.9%	\$54.0M	13.0%	\$58.1M	15.8%	12.4%	3.5%	13.7%	2.7%

GOOD LOAN ISSUED

86.2%

Good loan applications

33.2K

Good loan funded amount

\$370.2M

Good loan received amount

\$435.8M

BAD LOAN ISSUED

13.8%

Bad loan applications

5.3K

Bad loan funded amount

\$65.5M

Bad loan received amount

\$37.3M

LOAN STATUS

Loan_status	Total Loan Applications	Total Funded amount	Total received amount	MTD Funded amount	MTD received amount	Average Interest rate	Average DTI
Charged Off	5333.0	\$65,532,225.0	\$37,284,763.0	\$8,732,775.0	\$5,324,211.0	13.9%	14.0%
Current	1098.0	\$18,866,500.0	\$24,199,914.0	\$3,946,625.0	\$4,934,318.0	15.1%	14.7%
Fully Paid	32145.0	\$351,358,350.0	\$411,586,256.0	\$41,302,025.0	\$47,815,851.0	11.6%	13.2%
Grand Total	38576.0	\$435,757,075.0	\$473,070,933.0	\$53,981,425.0	\$58,074,380.0	12.0%	13.3%

BANK LOAN REPORT | OVERVIEW



Summary

Overview

Details

Select measure

Total Loan Applications

State

All

Grade

All

Purpose

All

Good loan Vs Bad loan

All

Total Loan applications

38.6K

MTD

4.3K

MoM

6.9%

Total Funded Amount

\$435.8M

MTD

\$54.0M

MoM

13.0%

Total amount Received

\$473.1M

MTD

\$58.1M

MoM

15.8%

Average Interest Rate

12.0%

MTD

12.4%

MoM

3.5%

Average DTI

13.3%

MTD

13.7%

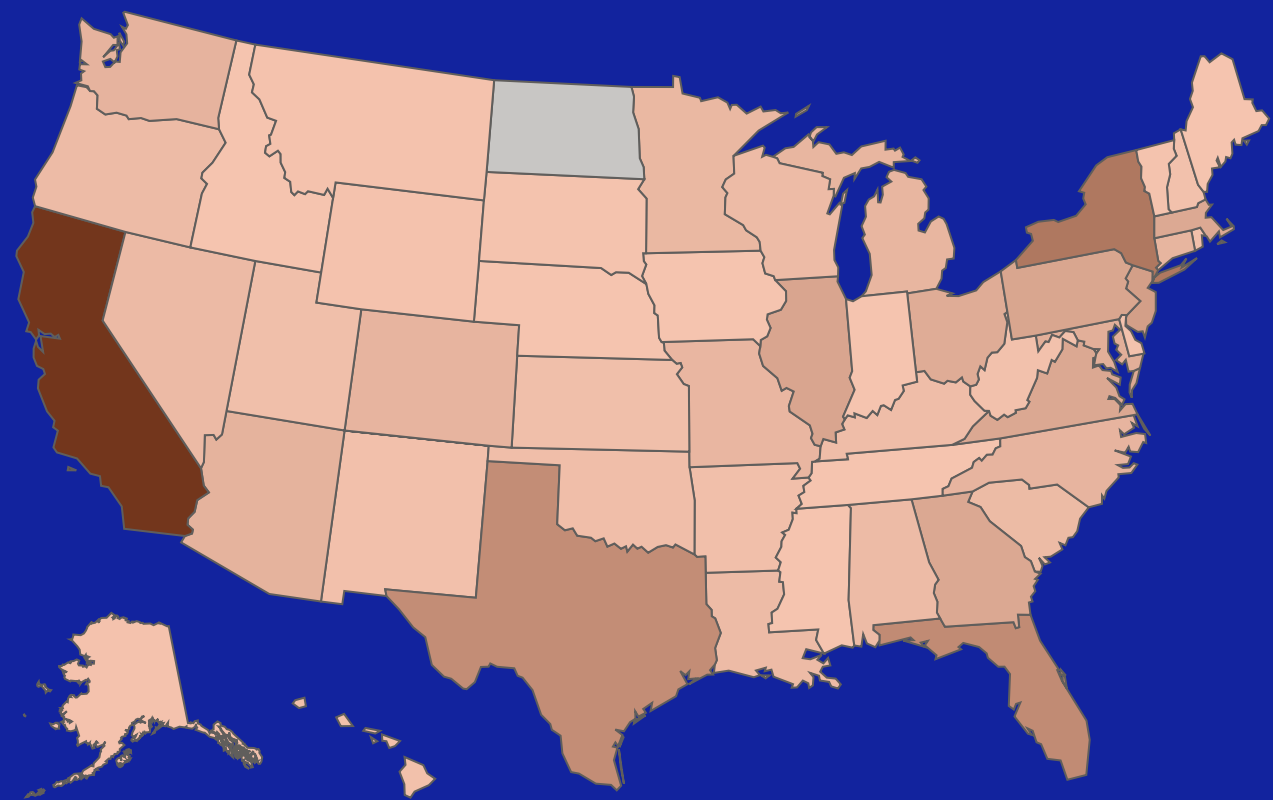
MoM

2.7%

Total Loan Applications by Month

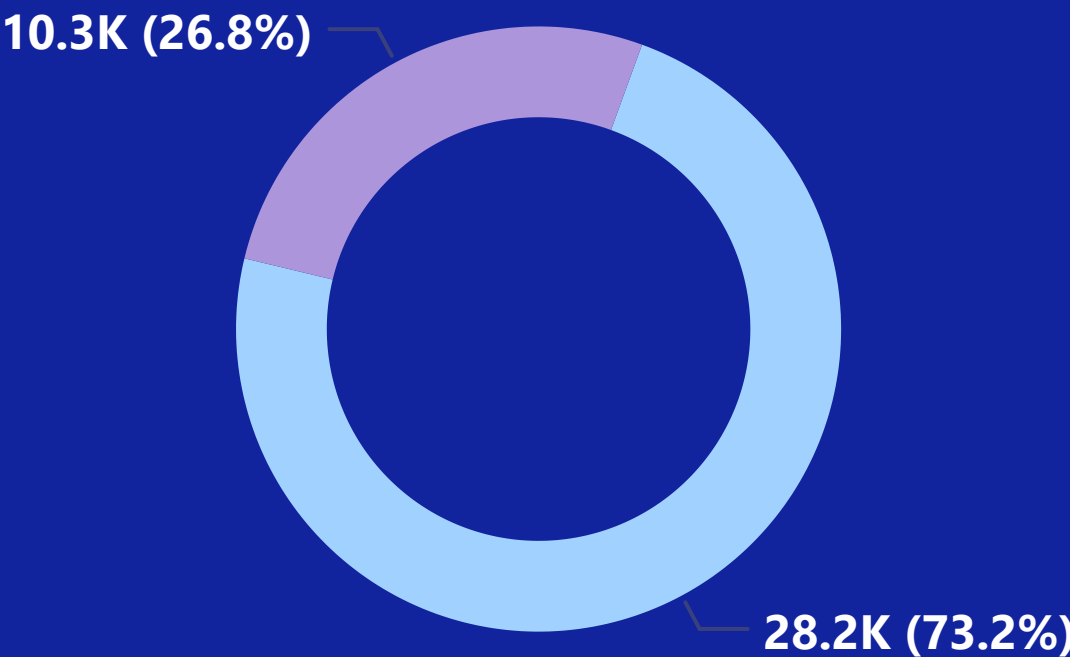


Total Loan Applications by State

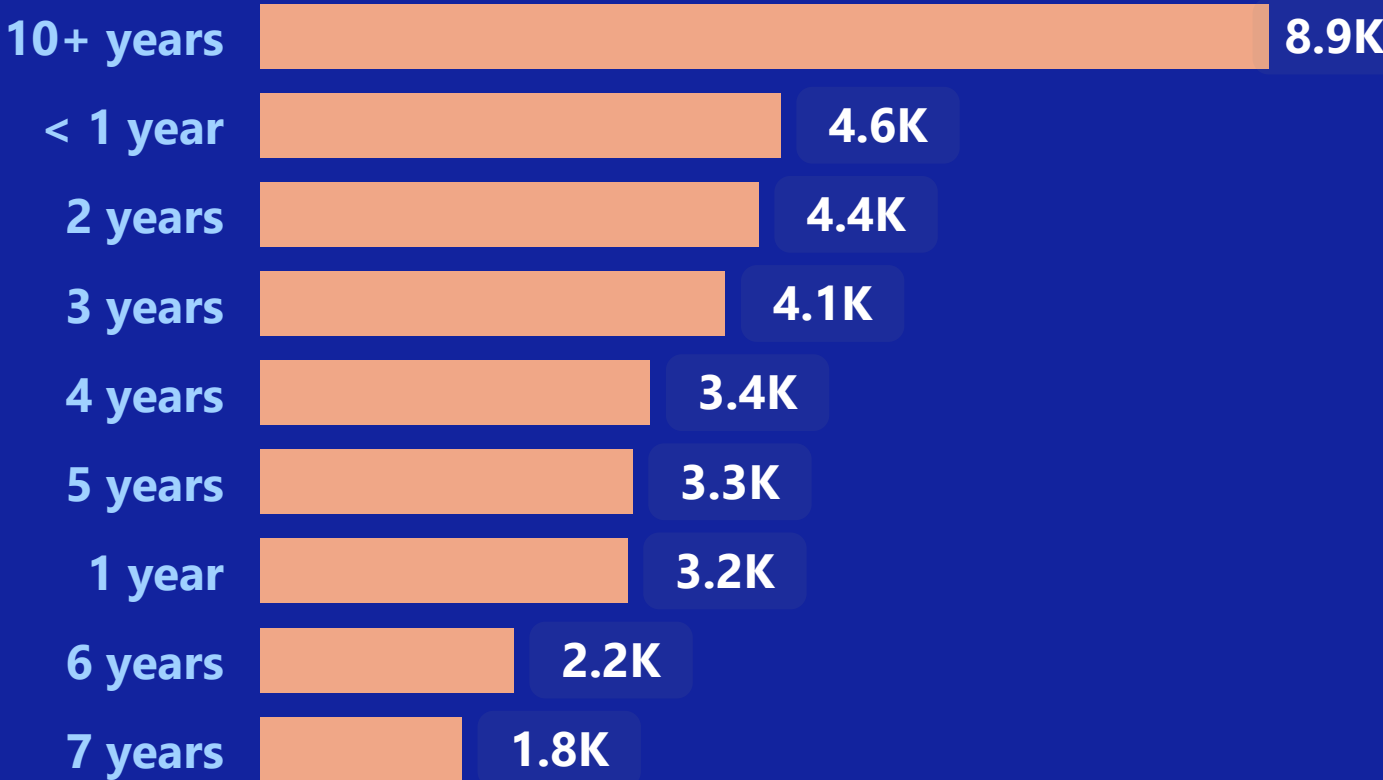


Total Loan Applications by Loan term

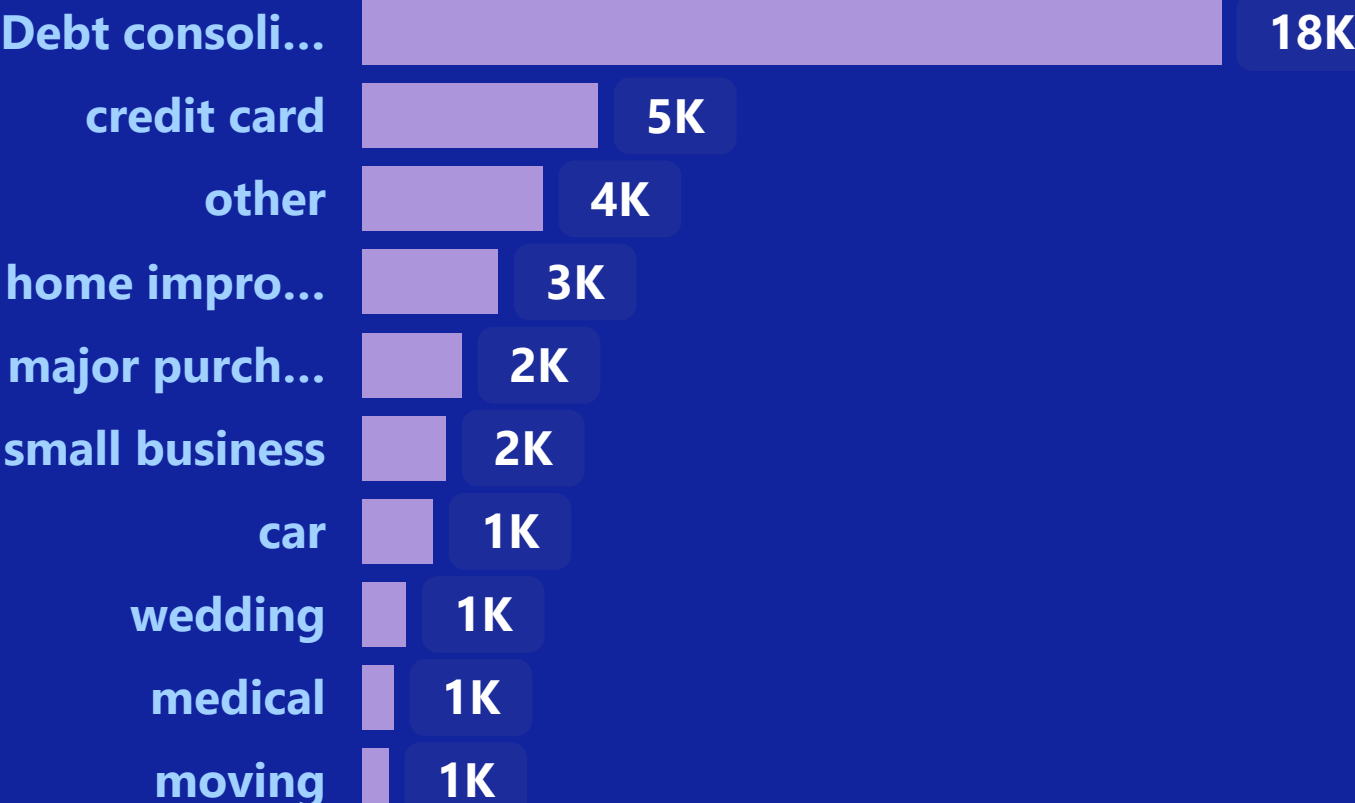
Loan term ● 36 months ● 60 months



Total Loan Applications by Employee length




Total Loan Applications by purpose



Total Loan Applications by Home Ownership



BANK LOAN REPORT DETAILS											
<div>  </div>	Total Loan applications		Total Funded Amount		Total amount Received		Average Interest Rate		Average DTI		
	38.6K		\$435.8M		\$473.1M		12.0%		13.3%		
	MTD	MoM	MTD	MoM	MTD	MoM	MTD	MoM	MTD	MoM	
	4.3K	6.9%	\$54.0M	13.0%	\$58.1M	15.8%	12.4%	3.5%	13.7%	2.7%	
Summary	Id	Purpose	Home ownership	Grade	Sub grade	Issue date	Total Funded amount	Interest rate	Installments	Total rec	
Overview	1001258	Debt consolidation	RENT	F	F4	Thursday, November 11, 2021	\$35,000.0	0.22	967.86		
	1001872	Debt consolidation	RENT	B	B5	Thursday, November 11, 2021	\$35,000.0	0.13	790.82		
Details	1002575	home improvement	OWN	C	C1	Thursday, November 11, 2021	\$35,000.0	0.13	805.17		
	1003229	Debt consolidation	MORTGAGE	E	E4	Thursday, November 11, 2021	\$35,000.0	0.20	925.54		
	1003349	Debt consolidation	RENT	D	D3	Thursday, November 11, 2021	\$35,000.0	0.17	874.93		
	1004841	Debt consolidation	MORTGAGE	C	C2	Thursday, November 11, 2021	\$35,000.0	0.14	819.30		
State	1005168	Debt consolidation	MORTGAGE	A	A4	Thursday, November 11, 2021	\$35,000.0	0.08	1,095.16		
All	1005627	Debt consolidation	MORTGAGE	E	E3	Thursday, November 11, 2021	\$35,000.0	0.19	916.03		
Grade	1005977	other	OWN	B	B5	Thursday, November 11, 2021	\$35,000.0	0.13	790.82		
	1006411	home improvement	MORTGAGE	E	E5	Thursday, November 11, 2021	\$35,000.0	0.20	933.14		
	1007174	small business	MORTGAGE	F	F5	Thursday, November 11, 2021	\$35,000.0	0.22	973.64		
	1007211	Debt consolidation	MORTGAGE	B	B2	Thursday, November 11, 2021	\$35,000.0	0.11	1,140.07		
Purpose	1007212	credit card	MORTGAGE	D	D3	Thursday, November 11, 2021	\$35,000.0	0.17	874.93		
All	1008529	Debt consolidation	MORTGAGE	E	E5	Thursday, November 11, 2021	\$35,000.0	0.20	933.14		
Good loan Vs Bad loan	1008832	other	MORTGAGE	D	D5	Thursday, November 11, 2021	\$35,000.0	0.18	893.54		
	1010003	small business	MORTGAGE	B	B3	Thursday, November 11, 2021	\$35,000.0	0.12	773.44		
All	1010411	Debt consolidation	MORTGAGE	F	F3	Thursday, November 11, 2021	\$35,000.0	0.22	960.11		