

Lesson 4 Reading & Writing (-)

认识新朋友 Reading & Writing

Reading & Writing

Part1: 单词判断

读图，判断句中名词对错。

Part2: 句子判断

读图，判断句子对错。

Part3: 单词拼写

看图，根据字母提示写单词。

Part4: 文章填空

根据文章内容，选择单词填空。

Part5: 阅读答题


根据图片，用一个词回答问题。

Reading&Writing部分考察语言的综合运用能力。
考生需要完成五个Part，每部分均有5道小题，共计25小题，答题时长25min。

本节课，一起来学习

Part1 Part2

易混词汇 “一扫光”



jacket shirt T-shirt



dress skirt



armchair sofa chair




trousers jeans



lemonade orange juice




lemon lime



chicken kitchen



telephone television



motorbike bike



clock watch



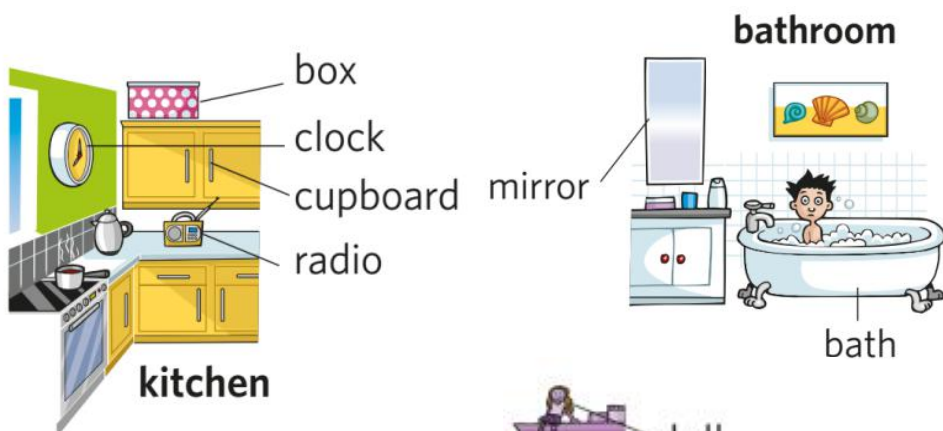
ball doll



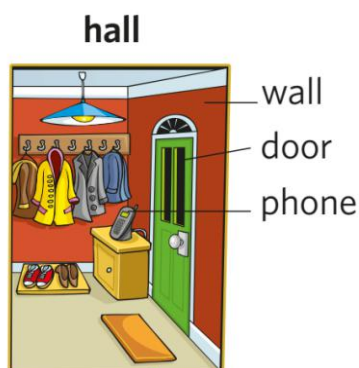


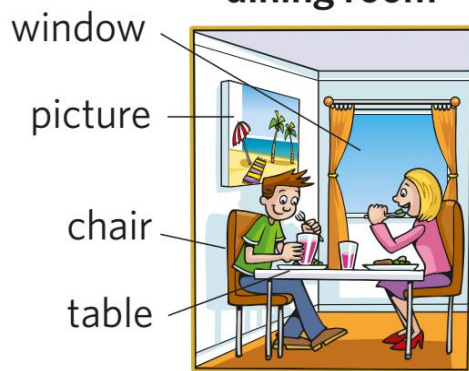
plane helicopter

常考词汇要记牢

At home



dining room



Action

直接+ing



walk-walking



paint-painting



draw-drawing



read-reading



sing-singing



play-playing



jump-jumping



sleep-sleeping



drink-drinking



eat-eating



throw-throwing catch-catching

去e+ing



dance-dancing



write-writing



bounce-bouncing

双写+ing



run-running



swim-swimming



sit-sitting



揭开Part 1 “真面目”

【考察方式】考生根据所提供的图片，判断句中单词是否正确，用√或×表示。本部分共5道小题，2道例题。

【考察内容】考生对易混物品名词的辨析能力。

例题展示

Look and read. Put a tick (✓) or a cross (X) in the box.
There are two examples.
Examples

	This is a ruler.	<input checked="" type="checkbox"/>
	This is a potato.	<input type="checkbox"/>

答题技巧

需要考生准确掌握常用名词的词义，重点区分易混淆词汇。

常用句型：This is a/an... .



揭开Part 2 “真面目”



🍷【考察方式】考生根据所提供的图片，判断句子是否正确，用yes和no表示。本部分共5道小题，2道例题。

🍷【考察内容】考生对简单句的理解能力。




例题展示



Part 2
- 5 questions -

Look and read. Write **yes** or **no**.




Examples

A boy is playing the piano. yes

Four children are reading. no

答题技巧

 **找句中关键词，谨慎处理图文“不同”。句中有一处错误，即为错误。**

（常见“不同”包括颜色不同、人物不同、大小不同、位置不同、数量不同、行为不同、穿着不同、有无不同等；根据“不同”的类型，我们锁定关键词为颜色、人物、介词、数量、动作、服装等。）



常用句型

1. There are two monsters on the mat.

（判断位置&有无）

2. The boy has got black hair.

（判断人物&颜色）

3. Four children are reading.

（判断行为&数量）

4. The big girl has long hair.

（判断大小）

5. Children are wearing hats.

（判断穿着）



Homework



题目选自剑一真题H-Test3-Reading&writing-Part1&Part2。

请宝贝在蓝色“学而思APP”【我的】-【在线课程作业】-【英语】中完成作业后拍照上传至APP。




Part 1

- 5 questions -


Look and read. Put a tick (✓) or a cross (X) in the box.

There are two examples.

Examples



This is an elephant.




This is a desk.



Questions

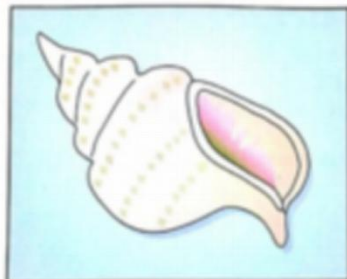
1



This is a lemon.

☐


2



This is a shell.

☐

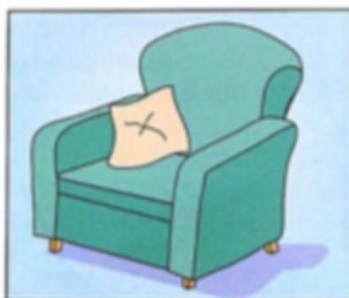
3



This is a ruler.

☐

4



This is an armchair.

☐

5



This is a camera.

☐

Part 2

– 5 questions –

Look and read. Write **yes** or **no**.



Examples

There is a bag under a chair.

..... yes

The boy is smiling at the baby.

..... no

Questions

- 1 There are five children in the picture.
- 2 There is a clock on the wall.
- 3 The man is reading a book.
- 4 There are some fruits on the table.
- 5 The girl is wearing a blue dress.