

# Transaction Report

Revenue

55M

Interest

8M

Total Transaction

45M

Amount

656K

Week\_Start\_Date

All

Q2

Q3

Q1

Q4

Average of Client\_Num by Card\_Category

Silver

Blue

Gold

Platinum

Average of Client\_Num by Gender

F

M

Average of Client\_Num by Incomegroup

Mid

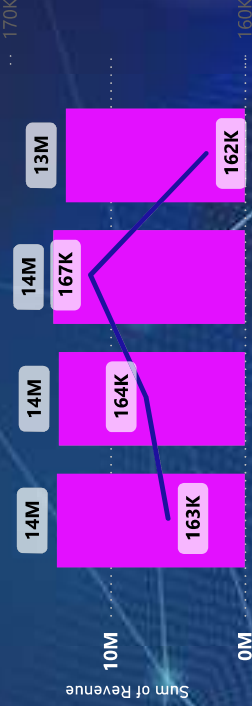
Low

High

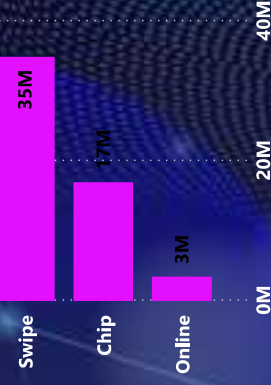
Revenue and Sum of Total\_Trans\_Vol by Qtr

Sum of Revenue Sum of Total\_Trans\_Vol

| Card_Category | Sum of Revenue | Sum of Total_Trans_Amt | Sum of Interest_Earned |
|---------------|----------------|------------------------|------------------------|
| Silver        | 5586332        | 4586746                | 812081                 |
| Platinum      | 1135608        | 953314                 | 161629                 |
| Gold          | 2454072        | 2024078                | 373784                 |
| Blue          | 46139398       | 36957875               | 6495888                |
| Total         | 55315410       | 44522013               | 7843382                |



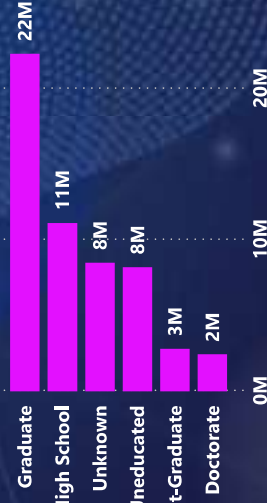
Revenue by Use Chip



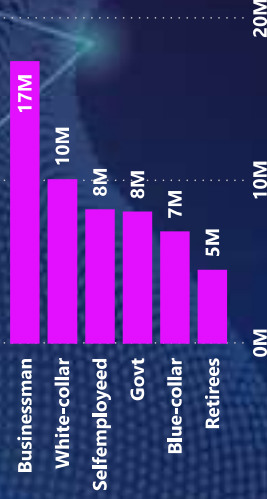
Revenue by Exp Type



Revenue by Education\_Level



Revenue by Customer\_Job



Revenue by Card\_Category

