

HR ANALYTICS DASHBOARD

Education All

Active Employees

1,233

Attrition Count

237

Attrition Rate

16.12%

Average Age

37

Employee Count

1,470

Attrition By Gender

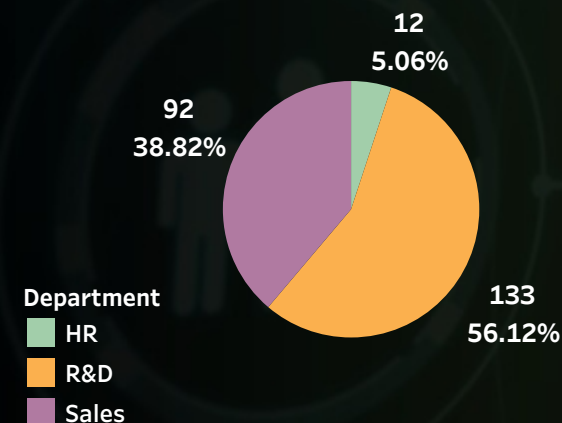
Female

87

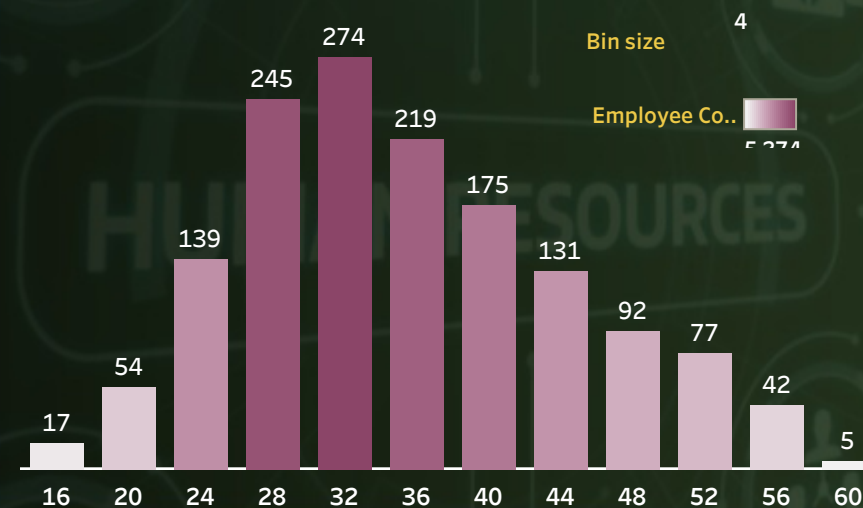
Male

150

Department-wise Attrition



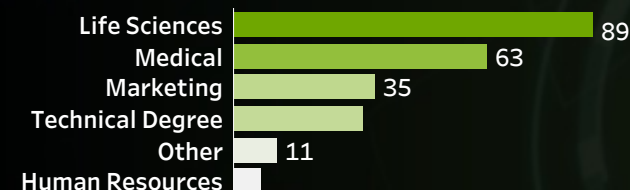
No. of Employees by Age Group



Job Satisfaction Rating

Job Role	Job Satisfaction				Grand To..
	1	2	3	4	
Healthcare Repr..	26	19	43	43	131
Human Resources	10	16	13	13	52
Laboratory Tech..	56	48	75	80	259
Manager	21	21	27	33	102
Manufacturing D..	26	32	49	38	145
Research Director	15	16	27	22	80
Research Scienti..	54	53	90	95	292
Sales Executive	69	54	91	112	326
Sales Represent..	12	21	27	23	83
Grand Total	289	280	442	459	1,470

Education Field wise Attrition



Attrition Rate by Gender for different Age Groups

