

ORDERS REPORT

Region ▾

☒ Segment

- ☒ Consumer
- ☒ Corporate
- ☒ Home Office

☒ Category

- ☒ Office Supplies
- ☒ Furniture
- ☒ Technology

☒ Ship Mode

- ☒ Standard Class
- ☒ Second Class
- ☒ First Class
- ☒ Same Day



of Orders
9,994



of Customers
793

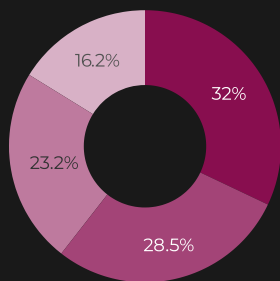


of States
49

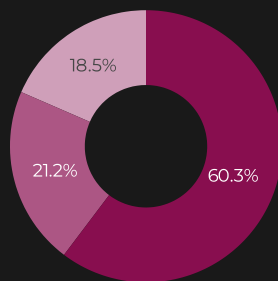


of Segments
3

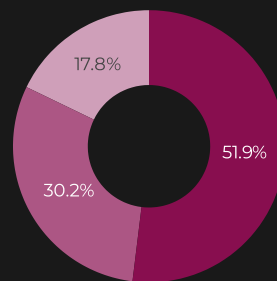
of Orders by Region



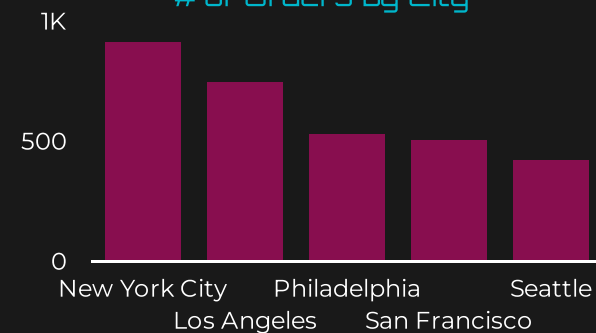
of Orders by Category



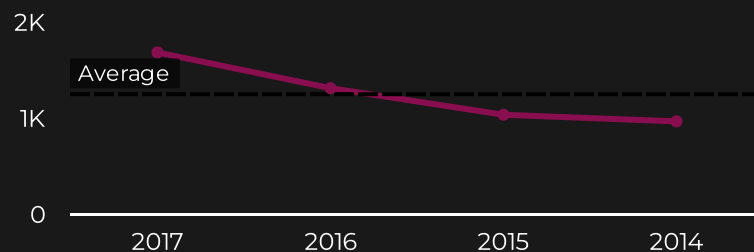
of Orders by Segment



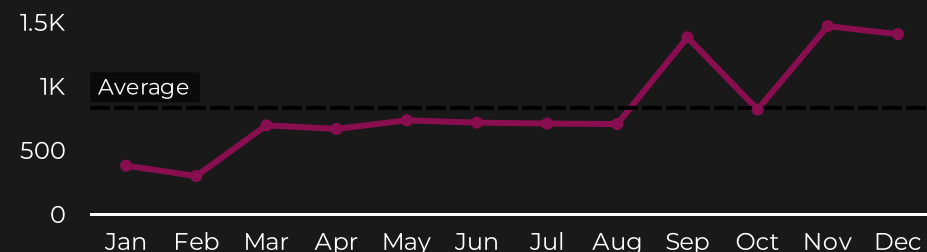
of Orders by City



Orders - Trend (Year)



Orders - Trend (Month)



Order Da...	Order ID	Quantity ▾	State	Region	Quantity ▾	Customer ID	Quantity ▾
Sep 20, 2017	CA-2017-100111	52	California	West	7,667	JD-15895	150
Sep 13, 2016	CA-2016-105732	46	New York	East	4,224	WB-21850	146
Dec 8, 2017	CA-2017-117457	46	Texas	Central	3,724	JL-15835	143
Oct 31, 2014	CA-2014-106439	45	Pennsylvania	East	2,153	PP-18955	138
Dec 11, 2016	CA-2016-165330	43	Washington	West	1,883	SC-20725	133
Mar 17, 2017	CA-2017-140949	43	Illinois	Central	1,845	EP-13915	124
Nov 10, 2016	CA-2016-145177	42	Ohio	East	1,759	CK-12205	122