

Credit Card Transaction Report

\$55.3M

Revenue

\$44.5M

Trans Amount

\$7.8M

Total Interest

655.7K

Trans Count

Q4

Q3

Q2

Q1

Week_Start_Date

All

Silver

Blue

Gold

Platinum

F

M

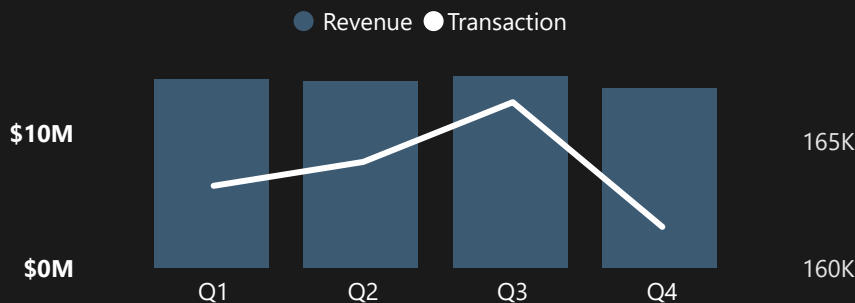
Mediu...

Low


High

Card Category	Revenue	Total Tranaction	Interest Earned
Blue	\$46,139,398	36957875	6495888
Gold	\$2,454,072	2024078	373784
Platinum	\$1,135,608	953314	161629
Silver	\$5,586,332	4586746	812081
Total	\$55,315,410	44522013	7843382


Revenue and Transaction Count by Qtr



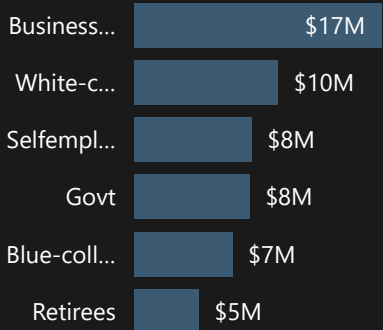
Revenue by Chip Used



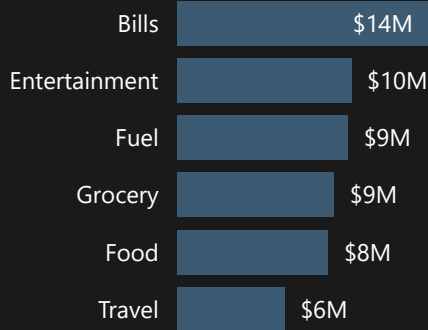
Revenue by Education



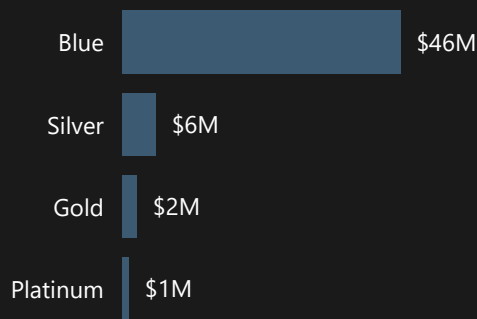
Revenue by Customer



Revenue by Expenditure Type



Revenue by Card Category



Credit Card Customer Report

\$55.3M

Revenue

575.9M

Income

\$7.8M

Total Interest

3.2

CSS

Q4

Q3

Q2

Q1

Week_Start_Date

All

Silver

Blue

Gold

Platinum

Med...

Low

High

M

F

\$30M

\$25M

Customer Job	Income	Revenue	Interest Earned
Businessman	\$1,895	\$17,387,832	\$2,539,390
Blue-collar	\$1,551	\$6,904,279	\$952,801
White-collar	\$1,528	\$10,114,656	\$1,441,074
Govt	\$1,510	\$8,111,701	\$1,160,016
Selfemployeed	\$1,500	\$8,261,758	\$1,119,742
Retirees	\$978	\$4,535,184	\$630,359
Total	\$8,695	\$55,315,410	\$7,843,382

