

Healthcare Sales Dashboard

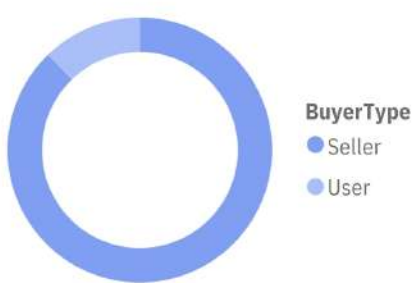
Welcome, Guest | Today: Wednesday, 29 May, 2024 08:33 AM



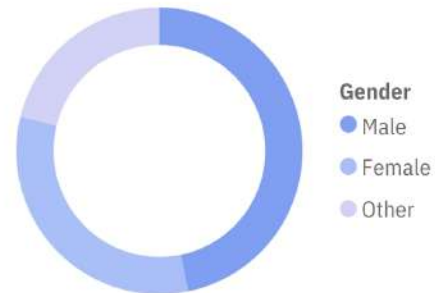
Key Performance Indicators:



Total Revenue by BuyerType



Total Revenue by Gender



Total Revenue

Total COGS

Quantity Sold

Profit

Total Revenue by Top 5 DrugName



Total Revenue by Top 5 Customer



Total Revenue by Bottom 5 DrugName



Total Revenue by Bottom 5 Customer



Healthcare Sales Dashboard

Welcome, Guest | Today: Wednesday, 29 May, 2024 07:54 AM

Good Morning
Sharma Store

Have a nice day at your store



Key Performance Indicators:



200

Customers



323.37K

AVG.Revenue



15.44K

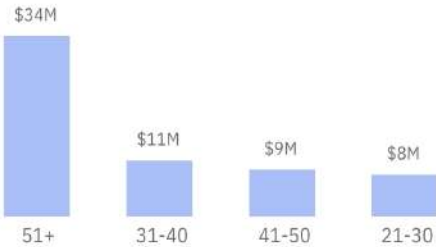
Transaction



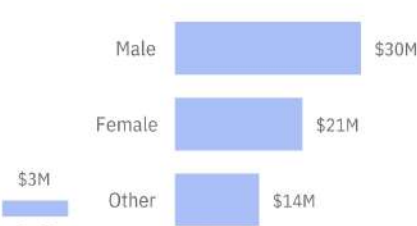
4.19K

AVG revenue pe...

Revenue by Age-Group



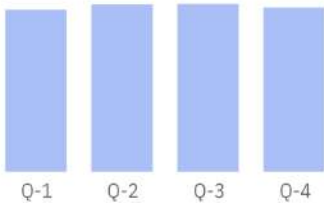
Revenue by Gender



Revenue by Country



Revenue by Qtr



Revenue by month



Revenue by Day and Drug Name

Day	Albuterol	Amlodipine	Amoxicillin	Amphetamine	Aspirin	Ator
Mon						1
Tue						1
Wed						1
Thu						1
Fri						1
Sat						1
Sun						1