

HR Analytics Dashboard

Total Employees	Attrition Count	Attrition Rate	Average Age	Average Salary	Average tenure
1473	237	16.09%	37	6.5K	7.0

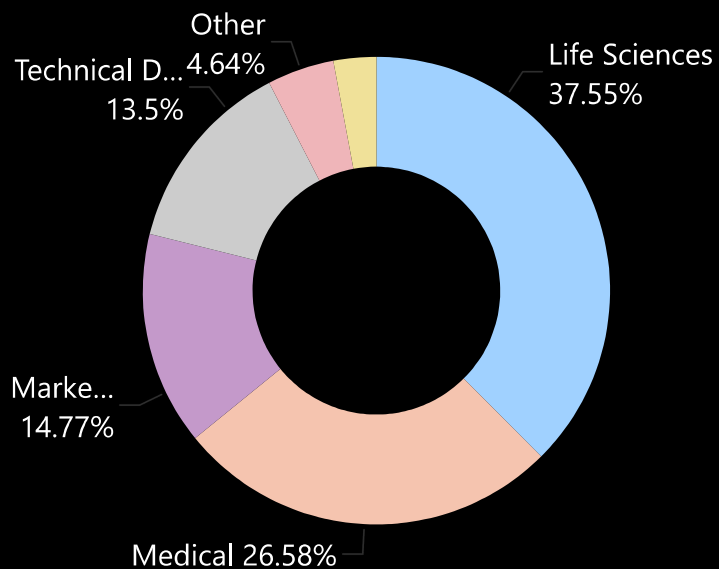
Department

Human Resources

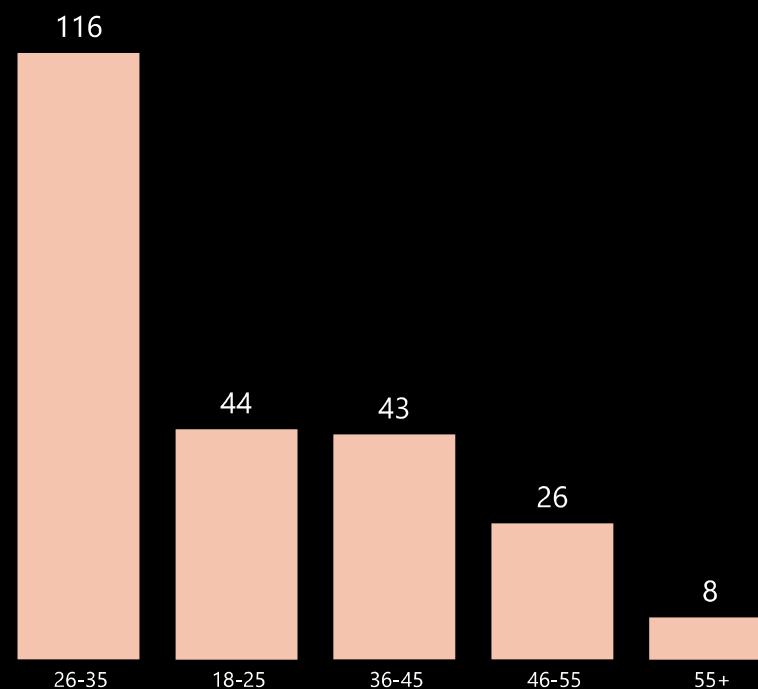
Research &
Development

Sales

Education Wise Attrition %age




Age Group Wise Attrition

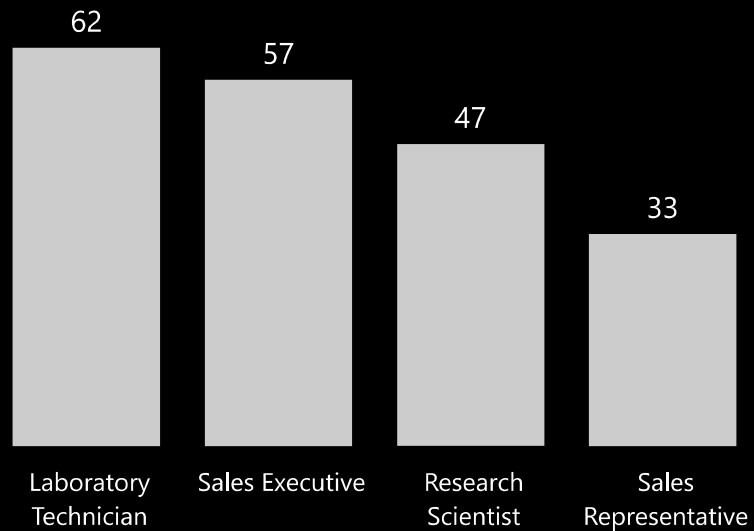


JobRole	Dep wise rating				
	1	2	3	4	Total
Healthcare Representative	2	2	1	4	9
Human Resources	5	2	3	2	12
Laboratory Technician	20	8	21	13	62
Manager	1	2	1	1	5
Manufacturing Director	2	2	4	2	10
Research Director		1	1		2
Research Scientist	13	10	15	9	47
Sales Executive	16	9	18	14	57
Sales Representative	7	10	9	7	33
Total	66	46	73	52	237

Age Group Wise Salary



Top 4 attrition based on job role



Top 15 year attrition rate

