

LOK SABHA ANALYSIS 2019

Total Voters

Total Voters
594,240,703

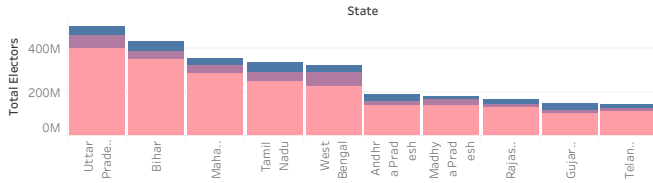
Total Criminal Cases

Total Criminal Cases
2,018

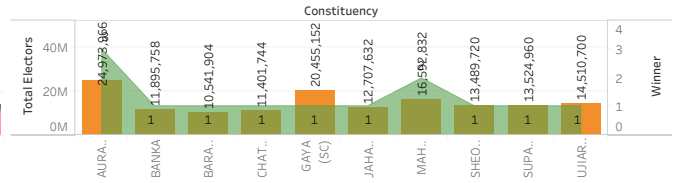
Total Winners

Total winners
539

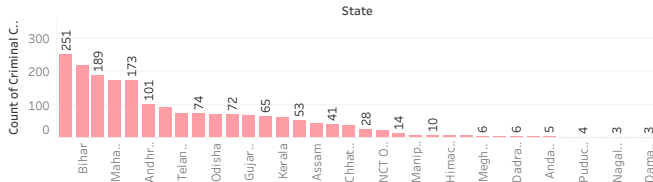
Total Electors By State Wise



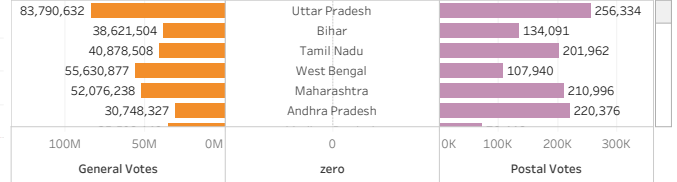
Total Electors & Total Winners In Each Constituency



Criminal Cases By State Wise



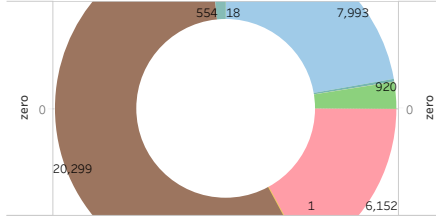
Total Postal Votes & General Votes By State Wise



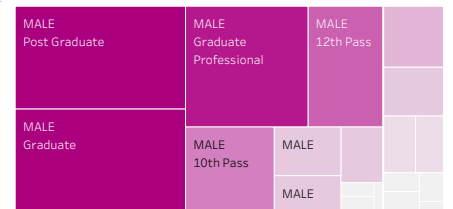
Winners By Category & Educational Qualification

Category	Education						
	Null	5th Pass	8th Pass	10th Pass	12th Pass	Doctora..	
Null	0						
GENERAL		2	8	35	49	17	
SC		1	3	8	10	6	
ST		1	1	2	10	0	

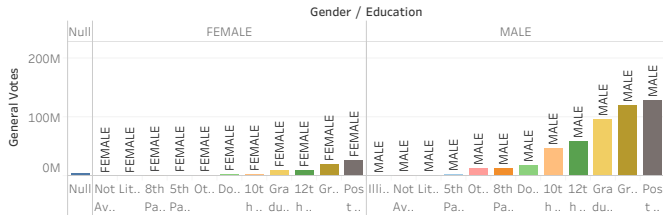
Total Postal Votes In Each Party



Top 10 Winners States



General Votes Divided By Their Educational Qualification & Gender



Top 10 Winners By Party Wise

