

Weather Data Analysis Dashboard – Global Cities (July 2025)

🌡️ Max Temperature

35.00

Max of Max Temperature (°C)

🌀 Average Wind Speed

19.76

Average of Wind Speed (km/h)

☁️ Total Precipitation (mm)

456.20

Sum of Precipitation (mm)

📅 Days in Forecast

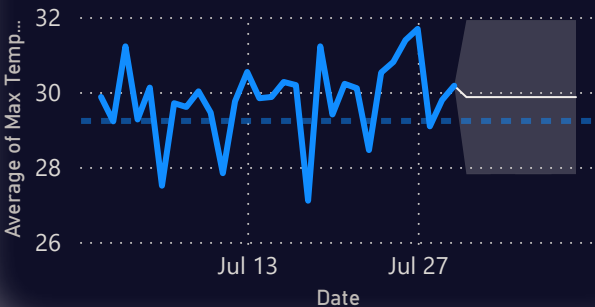
30

Count of Date

Sum of Wind Speed (km/h)



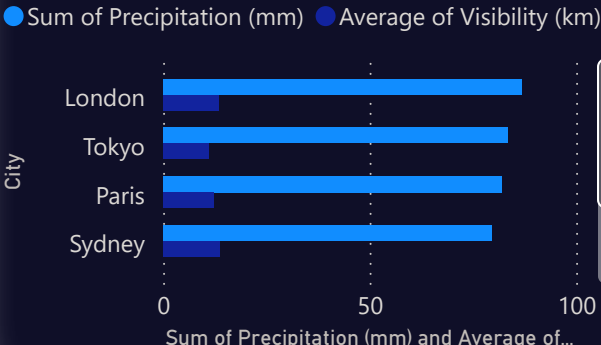
📈 Avg Max Temperature Over Time



🌐 Max Temp & Humidity by City



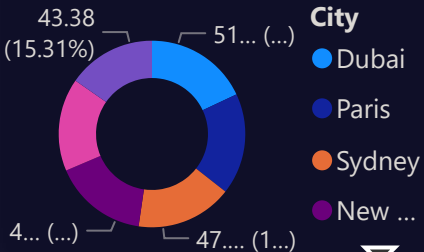
☁️ Rainfall & Visibility by City



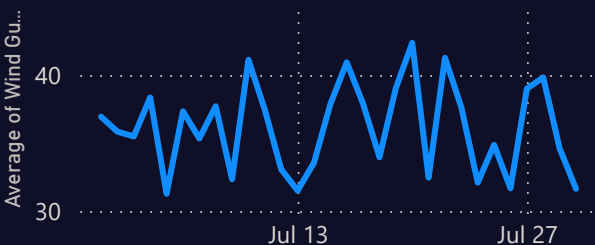
🇮🇸 Weather Summary – Key Insights (July 2025):

- 🌡️ Dubai recorded the highest max temperature (~35°C).
- ☁️ Tokyo had the most rainfall, over 120 mm.
- 🌫️ Paris showed the lowest visibility due to high cloud cover.

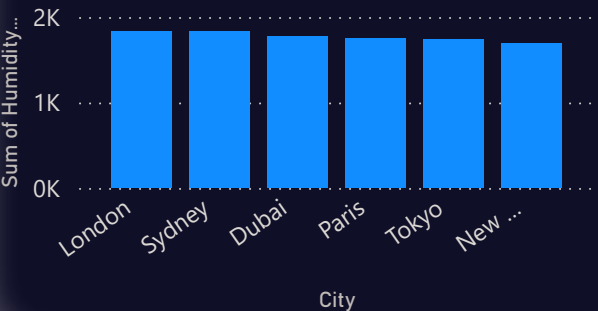
☁️ Rainfall & Visibility by City



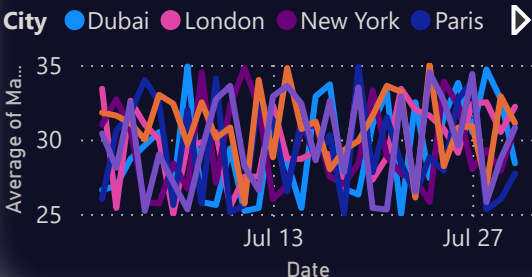
🌀 Avg Wind Gust Over Time



💧 Humidity Levels by City



Daily Max Temperatures Across Cities



Date

7/1/2025

7/30/2025