

GLOBAL YOUTUBE ANALYSIS 2023

Introduction	Country Wise Analysis	Category Wise Analysis	Youtube Analysis for India	Top Youtuber's Analysis	Conclusions
--------------	-----------------------	------------------------	----------------------------	-------------------------	-------------

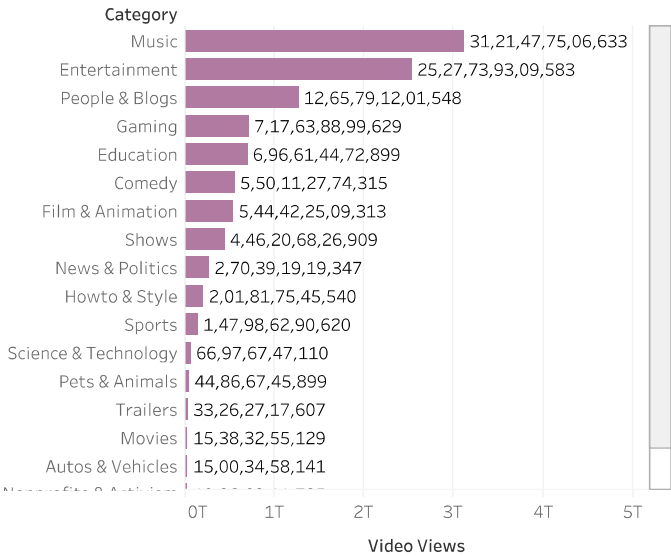
YOUTUBE ANALYSIS

YouTube, the second most popular social media platform worldwide, is a global video-sharing platform with over 2.7 billion active users. This vast dataset of YouTubers from around the world provides insights into global trends, such as popular YouTubers, video categories, and earning potential. Businesses and individuals can use this insights to create effective YouTube marketing strategies.

GLOBAL YOUTUBE ANALYSIS 2023

Introduction	Country Wise Analysis	Category Wise Analysis	Youtube Analysis for India	Top Youtuber's Analysis	Conclusions
--------------	-----------------------	------------------------	----------------------------	-------------------------	-------------

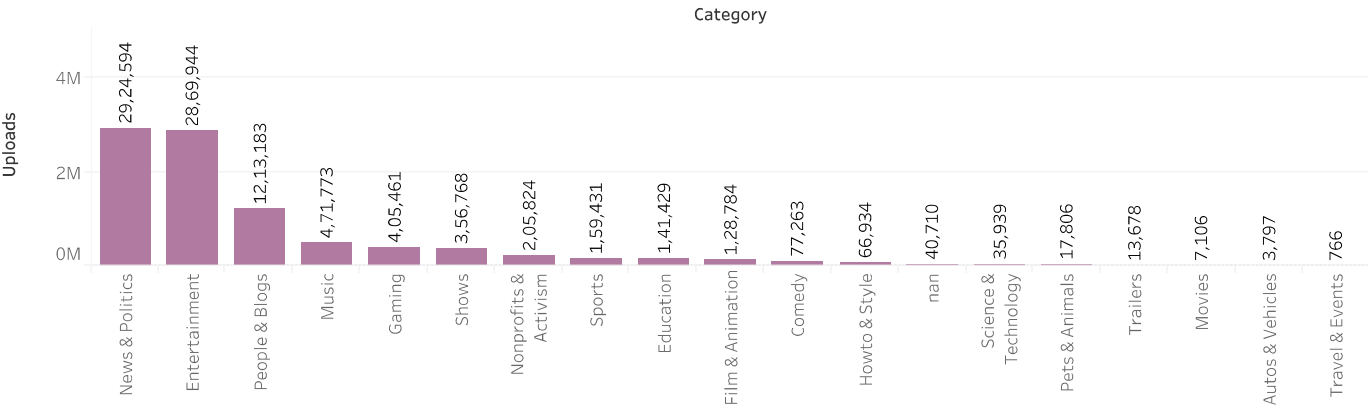
"Category-based Views"



"Youtuber Count and Earnings by Category"

Category	Youtuber	Yearly Earnings
Entertainment	241	1,803,634,876
Music	202	1,341,935,490
People & Blogs	132	865,770,302
Comedy	69	554,665,000
Film & Animation	46	404,688,697
Education	45	374,597,601
Shows	13	317,000,000
Gaming	94	305,724,317
News & Politics	26	200,401,569
Sports	11	105,766,300
Howto & Style	40	92,658,704
Science & Technology	17	41,063,019
Pets & Animals	4	38,300,346
Autos & Vehicles	2	26,300,000
Movies	2	10,900,000
Nonprofits & Activism	2	9,400,000
Trailers	2	8,700,000
Travel & Events	1	1,500,000

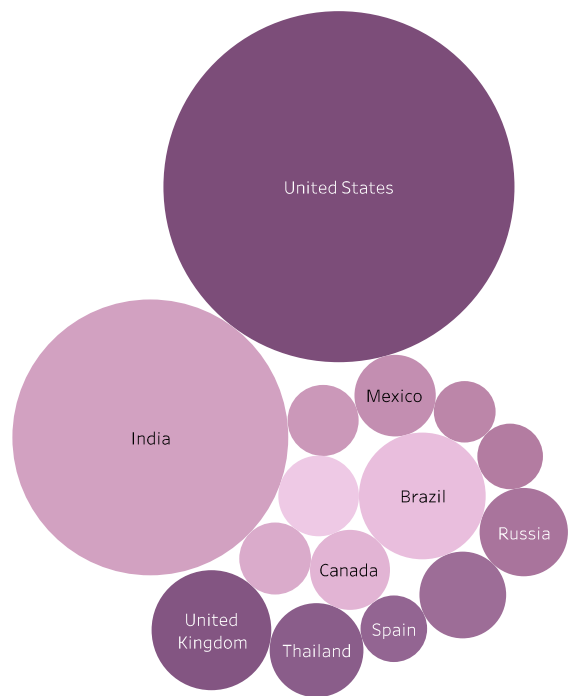
"Uploads by Each Category"



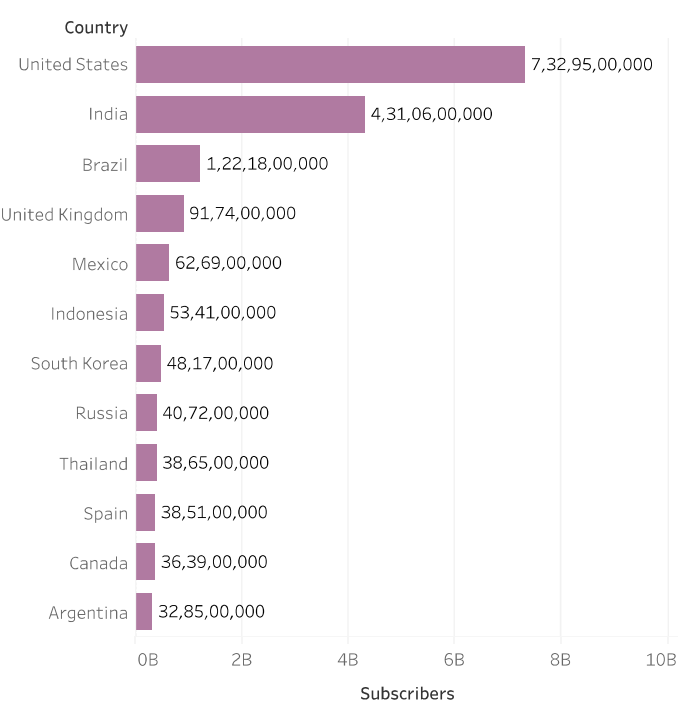
GLOBAL YOUTUBE ANALYSIS 2023

Introduction	Country Wise Analysis	Category Wise Analysis	Youtube Analysis for India	Top Youtuber's Analysis	Conclusions
--------------	-----------------------	------------------------	----------------------------	-------------------------	-------------

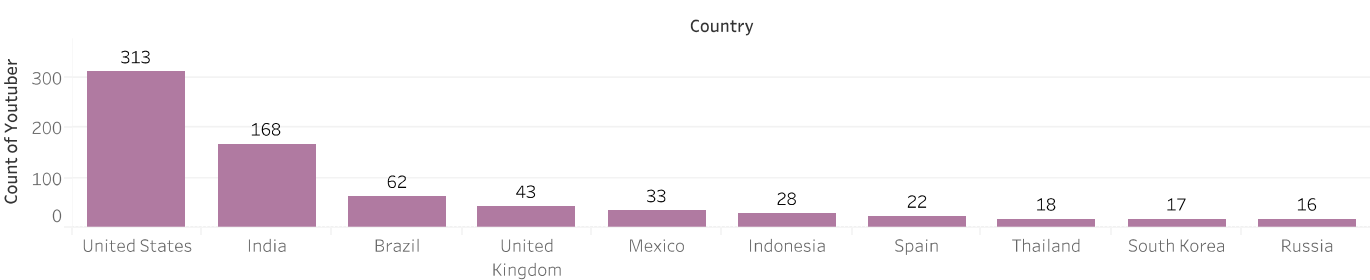
"Leading Countries in Views"



"Country-wise User Totals"



"Youtubers per Country"



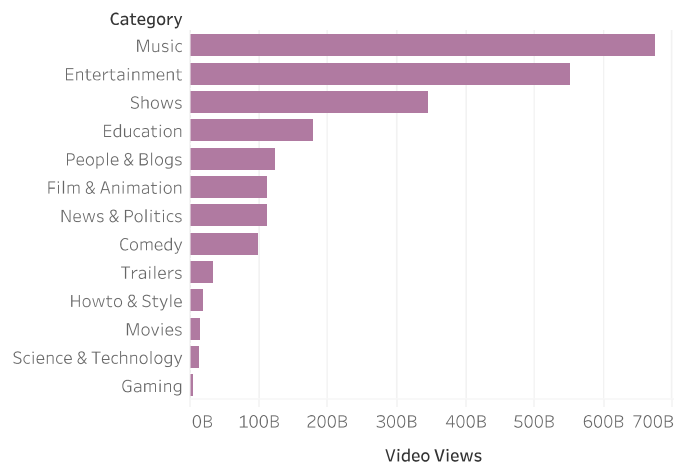
GLOBAL YOUTUBE ANALYSIS 2023

Introduction	Country Wise Analysis	Category Wise Analysis	Youtube Analysis for India	Top Youtuber's Analysis	Conclusions
--------------	-----------------------	------------------------	----------------------------	-------------------------	-------------

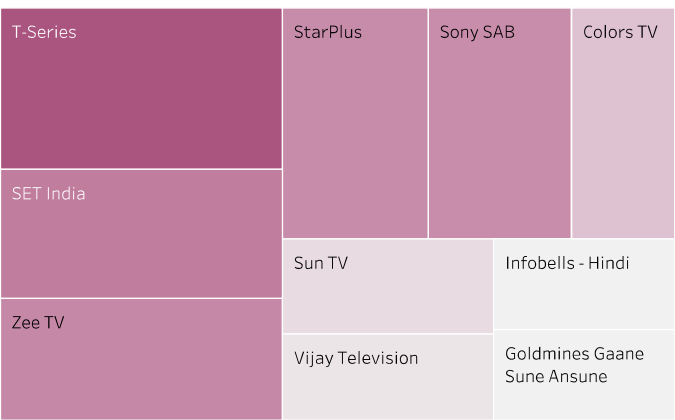
Sheet 10

Country	Youtuber	Max. Subscribers	Yearly Earnings	Highest Monthly Earnings	Lowest Monthly Earnings
India	168	245,000,000	1,791,753,749	149,186,204	9,332,619

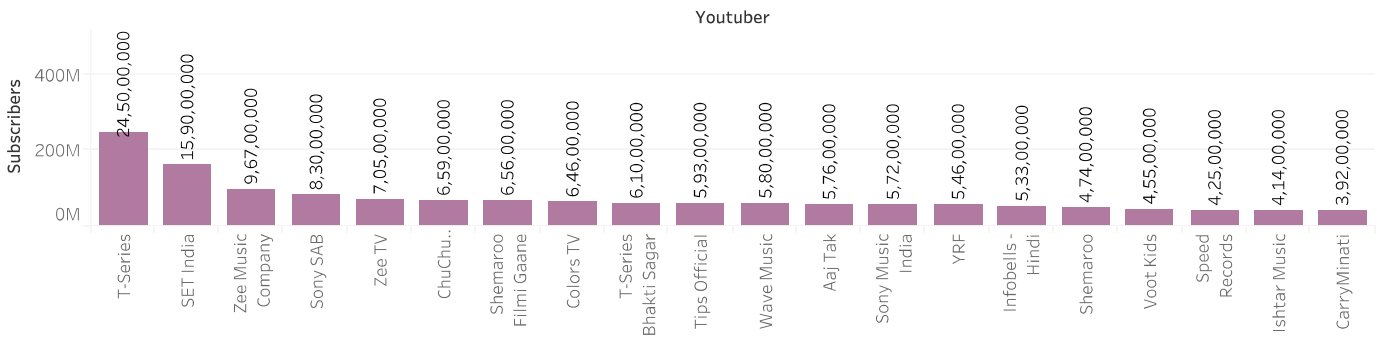
"Total Views by Video Category"



"Highest Income among Top 10 Indian Youtubers"



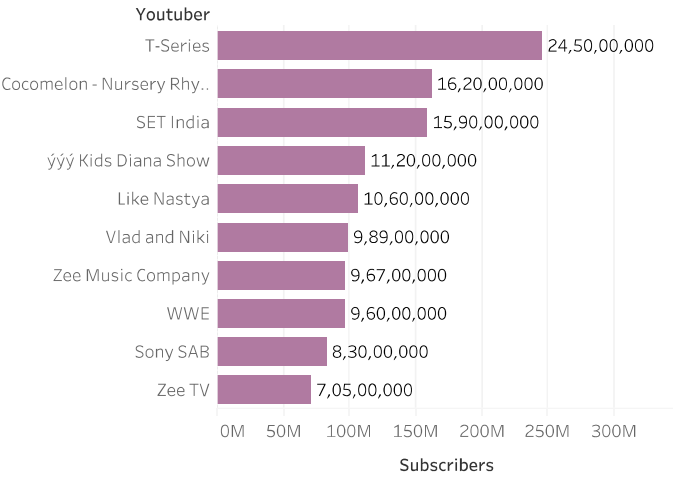
"Leading 20 YouTubers in Subscribers"



GLOBAL YOUTUBE ANALYSIS 2023

Introduction	Country Wise Analysis	Category Wise Analysis	Youtube Analysis for India	Top Youtuber's Analysis	Conclusions
--------------	-----------------------	------------------------	----------------------------	-------------------------	-------------

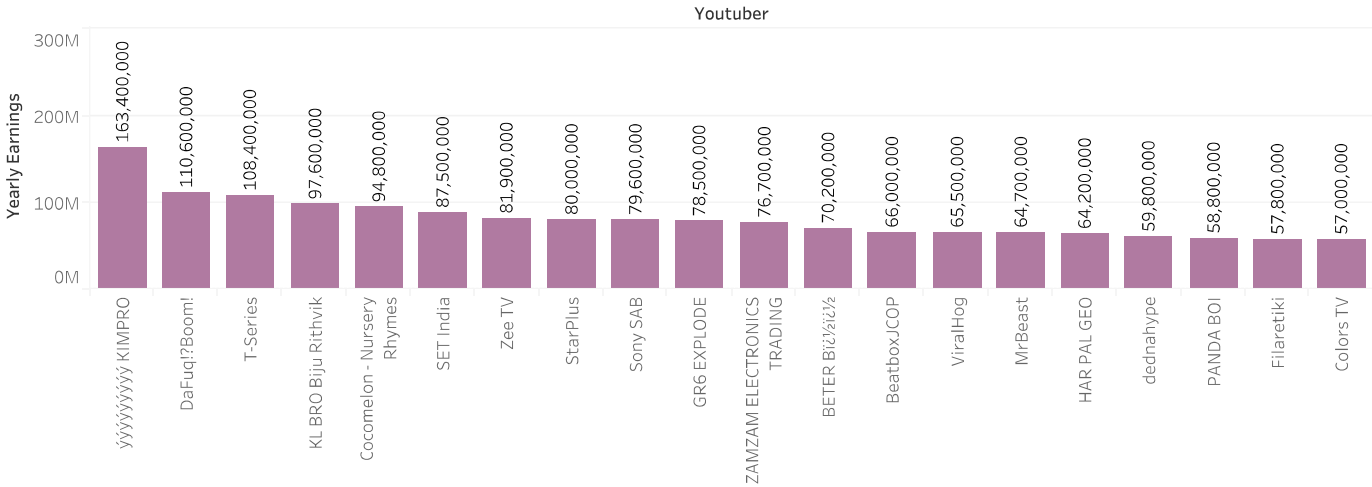
"Top 10 Youtuber by Total Subscribers"



"Ranking and Subscribers Count of YouTubers"

Youtuber	Rank	Subscribers
T-Series	1	245,000,000
YouTube Movies	2	170,000,000
MrBeast	3	166,000,000
Cocomelon - Nursery Rhymes	4	162,000,000
SET India	5	159,000,000
Music	6	119,000,000
ýýý Kids Diana Show	7	112,000,000
PewDiePie	8	111,000,000
Like Nastya	9	106,000,000
Vlad and Niki	10	98,900,000

"Annual Earnings of YouTubers"



GLOBAL YOUTUBE ANALYSIS 2023

Introduction	Country Wise Analysis	Category Wise Analysis	Youtube Analysis for India	Top Youtuber's Analysis	Conclusions
--------------	-----------------------	------------------------	----------------------------	-------------------------	-------------

KEY INSIGHTS

Geographical Viewership: United States and India.
Preferred Content Types: Music and entertainment.
Top Content Category: News & politics content .
lowest viewership:Travel-based videos
Dominant Channels: Channels like T-Series, YouTube Movies, MrBeast, and Cocomelon - Nursery Rhymes.