



E-COMMERCE SALES & RFM DASHBOARD

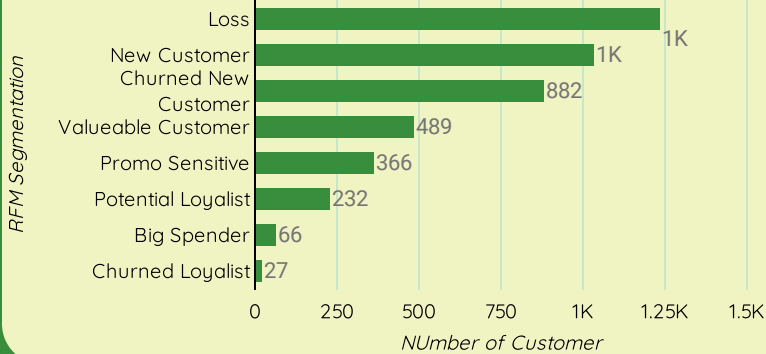
NUMBER OF ORDER
18,532

AVERAGE ORDER PER CUSTOMER
4.27

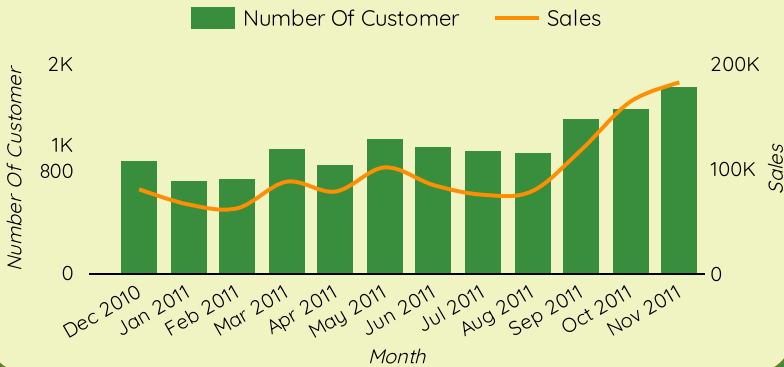
NUMBER OF CUSTOMER
4,338

AMOUNT SPENT PER CUSTOMER
\$283

NUMBER OF CUSTOMER PER RFM SEGMENTATION



MONTHLY CUSTOMERS VS MONTHLY SALES



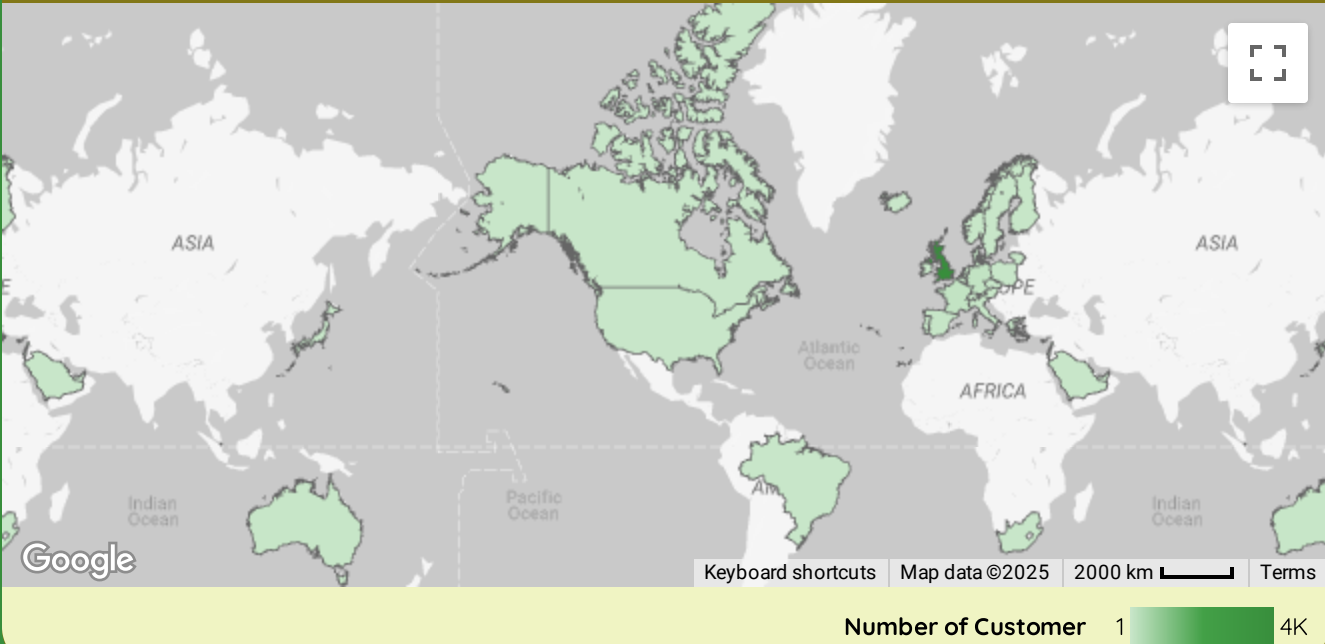
FILTER

Select date rang

Country

RFM Segmentation

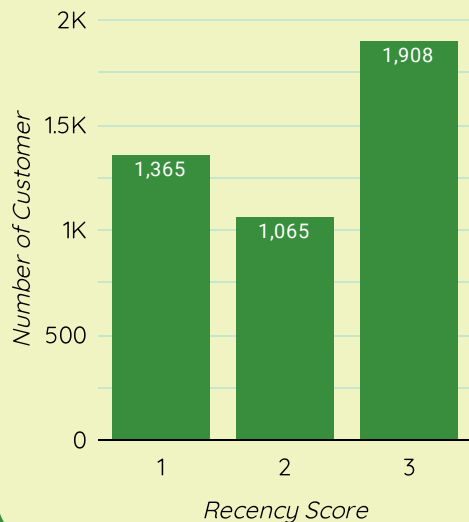
DISTRIBUTION OF CUSTOMERS' LOCATION



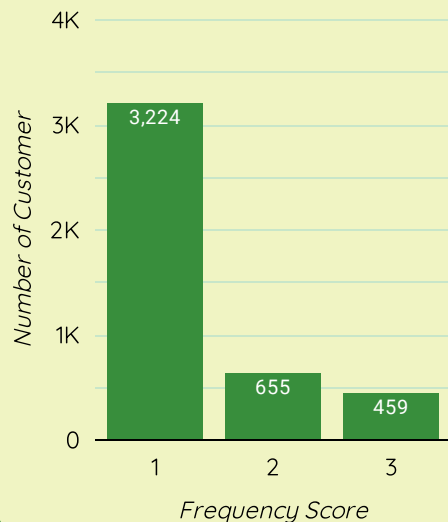
MOST DEMANDED ITEMS

	Name of Item	Quantity
1.	PAPER CRAFT , LITTLE BIRDIE	80,995
2.	MEDIUM CERAMIC TOP STORAGE J...	77,916
3.	WORLD WAR 2 GLIDERS ASSTD DE...	54,319
4.	JUMBO BAG RED RETROSPOT	46,078
5.	WHITE HANGING HEART T-LIGHT ...	36,706
6.	ASSORTED COLOUR BIRD ORNAME...	35,263
7.	PACK OF 72 RETROSPOT CAKE CAS...	33,670
8.	POPCORN HOLDER	30,919
9.	RABBIT NIGHT LIGHT	27,153
10.	MINI PAINT SET VINTAGE	26,076

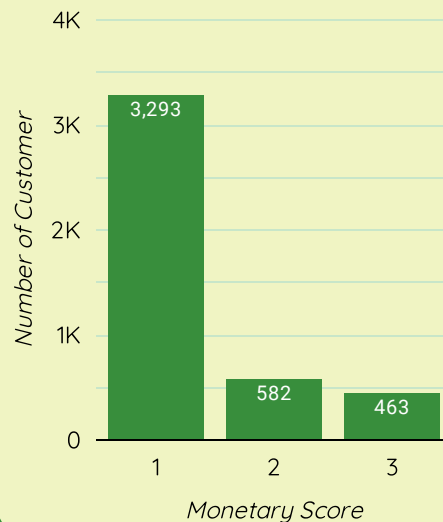
NUMBER OF CUSTOMER PER RECENCY SCORE



NUMBER OF CUSTOMER PER FREQUENCY SCORE



NUMBER OF CUSTOMER PER MONETARY SCORE



FILTER

RFM Segmentation ▾

RFM Score ▾

Recency Score ▾

Frequency Score ▾

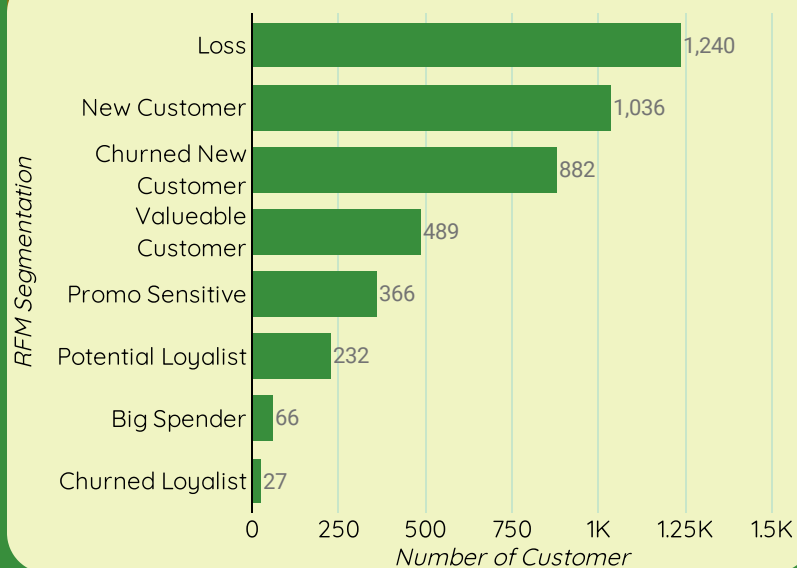
Monetary Score ▾

NUMBER OF CUSTOMER PER RFM SCORE

	RFM Score	Number of Customer ▾
1.	111	1,240
2.	311	885
3.	211	802
4.	333	257
5.	321	216
6.	322	139
7.	312	128

1 - 27 / 27 < >

NUMBER OF CUSTOMER PER RFM SEGMENTATION



E-COMMERCE RFM DASHBOARD